



Model Numbers

Below model is a 5" wheel diameter 30 Series swivel caster with Flat Tread Advantage wheel with VertiLoc® brake.



Diameter (Inches)

Series

Type

C **Conductive Tread** G **Grey Tread**

F Flat Tread D **Donut Tread** (Round)

Neoprene Tread Polyurethane

Blue Tread

٧L **VertiLoc®** PL PosiLoc® Brake

SB Side Brake

TL **Total Lock Brake** Swivel Lock

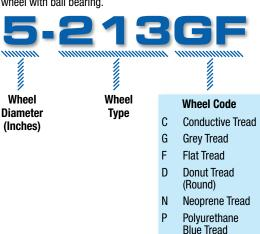
1PSL Swivel Lock

GS **Grease Seal**

Thread Guards TG

Wheels

Below model is a 5" wheel diameter Flat Tread Advantage wheel with ball bearing.



Below model is a 5" diameter 30 Series swivel fork.



Wheel Selection Guide

Wheel Type	Capacity Range Per Wheel	Temperature Range	Hardness	Page Number
CUSHION / SOLID RUBBER	Up to 260 lbs.	-30° to +160° F	75 (±) 5 (A)	74-75
HARD / SOLID RUBBER	Up to 400 lbs.	-30° to +160° F	75 (±) 5 (D)	75
WELDED DISC / RUBBER	Up to 250 lbs.	-40° to +160° F	75 (±) 5 (A)	76
WELDED DISC / POLYURETHANE	Up to 300 lbs.	-40° to +180° F	95 (±) 5 (A)	76
ADVANTAGE TPR (INCLUDING HEAT / HEALTH)	Up to 675 lbs.	-40° to +180° F	65 (±) 5 (A)	77-79
HIGH MODULUS RUBBER	Up to 550 lbs.	-40° to +160° F	65 (±) 5 (A)	81
FULL PNEUMATIC RUBBER	Up to 470 lbs.	-20° to +160° F		81
POLYOLEFIN	Up to 900 lbs.	-20° to +180° F	65 (±) 5 (D)	82
TRITON	Up to 1,500 lbs.	-20° to +180° F	65 (±) 5 (D)	83
HI-TEMP RESIN	Up to 600 lbs.	-20° to +475° F	75 (±) 5 (D)	83
MAGNUM POLYURETHANE	Up to 1200 lbs.	-40° to +180° F	Choices	84
POLYLOC GREY OR BLUE POLYURETHANE	Up to 1,000 lbs.	-30° to +180° F	95 (±) 5 (A)	85-86
SOLID ELASTOMER	Up to 1,250 lbs.	-40° to +230° F	73 (±) 5 (D)	88
MOLDON RUBBER / ALUMINUM CORE	Up to 500 lbs.	-40° to +160° F	75 (±) 5 (A)	80
MOLDON POLYURETHANE / ALUMINUM CORE	Up to 1,200 lbs.	-40° to +160° F	55 (±) 5 (D)	87
MOLDON RUBBER / CAST IRON CORE	Up to 500 lbs.	-40° to +160° F	75 (±) 5 (A)	80
MOLDON POLYURETHANE / CAST IRON CORE	Up to 1,500 lbs.	-30° to +180° F	55 (±) 5 (D)	87
PHENOLIC	Up to 1,400 lbs.	-45° to +250° F	90(±) 5 (D)	89
CAST IRON	Up to 1,500 lbs.	-45° to +250° F	` ′	90
DUCTILE	Up to 3,800 lbs.	-45° to +250° F		90
V-GROOVE	Up to 1,000 lbs.	-45° to +250° F		90

Floor Surfaces

Wheel Type	Carpet	Brick	Concrete	Linoleum	Asphalt	Terrazzo	Wood	Smooth Steel	Ribbed Steel	Tile
CUSHION / SOLID RUBBER	V	V	V	V	V	V	V	V	V	V
HARD / SOLID RUBBER	V			V	✓		V	V		V
WELDED DISC / RUBBER	V	V	V							
WELDED DISC / POLYURETHANE	V	V	V	V	✓	V	V	V	✓	V
ADVANTAGE TPR (INCLUDING HEAT / HEALTH	V	V	V							
HIGH MODULUS RUBBER	✓	V	V	V	~	V	~	V		V
FULL PNEUMATIC RUBBER	V		V							
POLYOLEFIN / TRITON	✓	~	V	V		V	~	V	✓	V
HI-TEMP RESIN	V	V	V			V				
POLYLOC AND MAGNUM POLYURETHANE	✓	V	V	V	~	V	~	V	✓	V
SOLID ELASTOMER	V	V	V							
MOLDON RUBBER / ALUMINUM CORE	V	~	V	V	~	V	~	V	✓	V
MOLDON POLYURETHANE / ALUMINUM CORE	V	V	V							
MOLDON RUBBER / CAST IRON CORE	V	V	V	V	~	V	~	/	✓	V
MOLDON POLYURETHANE / CAST IRON CORE	V	V	V							
CAST IRON / DUCTILE			V					V		
V-GR00VE			V					V		

Operating Conditions

Wheel Type	Water	Steam	Mild Chemi- cals	Oil/ Grease	Metal Chips	High Heat > +250°F		Animal Fats	Noise Reduc- tion	Floor Protec- tion	Shock Absorp- tion
CUSHION / SOLID RUBBER	V	V	V				V	V	V	V	V
HARD / SOLID RUBBER	✓	V	V	/	V		✓	V	V	V	
WELDED DISC / RUBBER	V	V	V	V	V		V	V	V	V	
WELDED DISC / POLYURETHANE	V	V	V	✓	V		✓	~	V	V	
ADVANTAGE TPR (INCLUDING HEAT / HEALTH)	V	V	V	V	V		V	V	V	V	V
HIGH MODULUS RUBBER	V	V	✓				✓	V	/	V	V
FULL PNEUMATIC RUBBER	V	V	V					V	V	V	V
POLYOLEFIN / TRITON	V	V	V	✓			V	V		~	
HI-TEMP RESIN	V	V	V	V	V	V	V	V			
POLYLOC AND MAGNUM POLYURETHANE	V	V	V	✓	V		V	V	V	~	
SOLID ELASTOMER	V	V	V	V	V		V	V	V	V	
MOLDON RUBBER / ALUMINUM CORE	V	V	V		V		✓	~	/	V	V
MOLDON POLYURETHANE / ALUMINUM CORE	V	V	V	✓	V		V	V	V	V	
MOLDON RUBBER / CAST IRON CORE	V	V	V		V		✓	~	/	V	V
MOLDON POLYURETHANE / CAST IRON CORE	V	V	V	V	V		V	V	V	V	
PHENOLIC	~	V	/	✓		V	✓	V			
CAST IRON / DUCTILE			V	V	V	V	V	V			
V-GROOVE			/	/	V	/	/	V			

Wheel Bearings



Sintered Iron Bearing

An economical, oil-impregnated bearing suited for light loads or heavier loads that are stationary most of the time. Recommended for applications where rolling ease is not critical or lubrication is difficult.



Plain Bearing

Refers to wheel bearing bore riding directly on spanner bushing or axle. A cost effective bearing used for applications where rolling ease is not important.



Delrin® Bearing

A Dupont engineered plastic, this bearing is well suited to conditions of frequent exposure to water, steam cleaning, liquids and corrosion. Used in pairs, they are self-lubricating and designed to withstand high humidity and high moisture conditions that will rust metal bearings.



Roller Bearing

A popular bearing for wheels from 1-1/2" to 2-1/2" wide and for heavier loads. The roller bearing carries greater loads than same size ball bearing with excellent rolling ease. It has split outer hardened steel raceway into which roller assembly cage is inserted. This bearing must be used on a hardened steel spanner bushing or axle. Stainless steel roller bearing available—consult factory.



Flanged Radial Ball Bearing

Non-precision industrial grade bearings are press-fitted into wheel hubs.



Precision Sealed Ball Bearing

For maximum rolling ease with no lubrication required. Integral spanner bushing eliminates need for separate spanner bushing.



Ball Bearing

Recommended for lighter loads where maximum rolling ease is required. Because of minimal ball contact area, ball bearings are the least frictional type of caster wheel bearing. They require less effort to start rolling and keep rolling than other bearing types. Ball bearings are generally factory installed in wheels.

Special Finishes

In addition to our standard zinc and nickel plating, Jarvis offers the industry's largest selection of special plating and finish options. These special finishes can enhance the appearance of your equipment or offer extra protection in harsh environments. Shown below is a representative sampling of a few of these optional finishes. Please consult factory for pricing and availability.



Special Caster Designs

Jarvis specializes in specials. We have a long established reputation for designing and building unique designs that meet our customer's special needs. Below are a few examples of our engineering & manufacturing capabilities.



Low profile shock absorbing caster provides extra cushion ride for important cargo.



Unique tabbed top plate is designed for installation on equipment. Tabs are bent down during installation to secure to equipment.



Highly polished brass finish improves the appearance of food service carts and banquet tables.

Adjustable load height stem caster especially designed for food service equipment. Ring on stem marks maximum adjustment height when mounted on threaded stem equipment leg.



Swivel caster with black oxide finish features both an adjustable load height stem and top plate mounting.





Cargo conveyor caster used in inverted position for heavy duty conveyor applications.





L2-L9 Series

Light Duty

Capacity to 75 pounds each

FEATURES

- Finish: nickel plating to resist rust and corrosion.
- Swivel Construction: durable double ball raceway.
- ✓ Axle: 1/4" diameter.

CASTER OPTIONS



Brake: available on quantity orders—consult factory.



L2 Round Stem

Wheel Diameter (Inches)	(Inches)		Bearing	Capacity (Pounds)	Round Stem Model Number	Load Height (Inches)	Swivel Radius (Inches)
2	12/40	CUSHION RUBBER	PLAIN	75	2-L2-201G	2 1/2	17/8
3	13/16	CUSHION RUBBER	PLAIN	75	3-L2-201G	3 1/2	29/16

Stem Size: For metal sockets 7/16" diameter x 1-29/32" long

3-L3-201G (shown in photo)



L3 Spring Ring Stem

Wheel Diameter (Inches)	Tread Width (Inches)	Wheel Type	Bearing	Capacity (Pounds)	Spring Ring Stem Model Number	Load Height (Inches)	Swivel Radius (Inches)
2	12/40	CUSHION RUBBER	PLAIN	75	2-L3-201G	2 1/2	17/8
3	13/16	CUSHION RUBBER	PLAIN	75	3-L3-201G	3 1/2	29/16

Stem Size: 7/16" diameter x 1-3/8" long

L4 Threaded Stem



Diameter (Inches)	Width (Inches)	Wheel Type	Bearing	(Pounds)	Threaded Stem Model Number	Height (Inches)	Radius (Inches)		
2	13/16	CUSHION RUBBER	PLAIN	75	2-L4-201G	2 1/2	17/8		
3	13/16	CUSHION RUBBER	PLAIN	75	3-L4-201G	3 1/2	29/16		
Stam Circos, to order enceify stam ends number and add to and of coster model number									

Stem Sizes: to order, specify stem code number and add to end of caster model number (Example: 3-L4-201G **STEM1**)

STEM 1: 5/16" diameter – 18 x 3/4" long **STEM 3:** 3/8" diameter – 16 x 1-1/2" long

STEM 2: 3/8" diameter - 16 x 1" long

L5 Ladder Style Stem

	Wheel Diameter (Inches)	es) (Inches) Wheel Type		Bearing	Capacity (Pounds)	Ladder Style Model Number	Load Height (Inches)	Swivel Radius (Inches)
ľ	2	12/40	CUSHION BLACK RUBBER	PLAIN	75	2-L5-101	2 1/2	17/8
	3	13/16	CUSHION BLACK RUBBER	PLAIN	75	3-L5-101	3 1/2	29/16

Stem Size: 5/16" diameter $-18 \times 4-3/4$ " long with 5/8" thread length at top of stem; bottom stem flange is 9/16" diameter $\times 1-13/16$ " long

3-L9-201G (shown in photo)

3-L5-101 (shown in photo)



Consult factory for brake option.

L9 Swivel Top Plate

Wheel Diameter (Inches)	Tread Width (Inches)	th Wheel Type I es)		Capacity (Pounds)	Swivel Top Plate Model Number	Load Height (Inches)	Swivel Radius (Inches)
2	12/40	CUSHION RUBBER	PLAIN	75	2-L9-201G	2 1/2	17/8
3	13/16	CUSHION RUBBER	PLAIN	75	3-L9-201G	3 1/2	29/16

Top Plate Size: 1-3/16" x 2" • Bolt Hole Spacing: 13/16" x 1-9/16" • Mounting Bolt Size: 3/16" diameter

General Duty

Capacity to 400 pounds each

FEATURES

- ✓ Design: low profile design for lower equipment height.
- Finish: bright zinc plating to resist rust and corrosion.
- ✓ Swivel Construction: large raceways are deeply embossed for extra strength and bearing surface. Special precision kingpin engineered for thrust absorption and long service life.
- Axle: Nut and bolt axles.

2" wheels use 1/4" diameter axle. 21/2" wheels use 5/16" diameter axle. 3" wheels use 3/8" axle.

4" wheels use 7/16" diameter axle.

CASTER OPTIONS



Brake: available on quantity orders-consult factory.



MOUNTING OPTIONS

Swivel Casters:

• • • • • • • • • • • • • • • • • • • •			
Wheel Diameter (Inches)	Top Plate Size	Bolt Hole Spacing	Mounting Bolt Size
2	1-7/8" x 2-5/8"	15/16" x 2-1/8"	1/4
2-1/2	2-5/8" x 3-3/4"	1-3/4" x 3"	5/16
3	3-1/8" x 4-1/8"	2-3/8" x 3-7/16"	5/16
4	4" x 5"	3" x 4"	3/8

Rigid Casters:

Wheel Diameter (Inches)	Top Plate Size	Bolt Hole Spacing	Mounting Bolt Size
2	1-7/8" x 2-5/8"	15/16" x 2-1/8"	1/4
2-1/2	2-1/8" x 4-3/8"	1-1/16" x 3-15/32"	5/16
3	2-1/2" x 4-7/8"	1-3/16" x 4"	5/16
4	3-1/4" x 6-1/4"	1-3/4" x 5"	3/8

Wheel Diameter (Inches)	Tread Width (Inches)	Wheel Type	Bearing	Capacity (Pounds)	Swivel Caster Model Number	Rigid Caster Model Number	Approximate Weight (Pounds)	Load Height (Inches)	Swivel Radius (Inches)
		CUSHION GREY / SOLID RUBBER	SINTERED	90	2-291-103	2-292-103			
2	2 1	POLYOLEFIN	PLAIN	120	2-291-501	2-292-501	3/4	2 1/2	1 11/16
2		HARD TREAD / SOLID RUBBER	SINTERED	125	2-291-104	2-292-104	3/4	2 1/2	1 11/10
		CAST IRON	PLAIN	125	2-291-120	2-292-120			
2 1/2	1 1/8	CAST IRON	PLAIN	125	2-1/2-291-120	2-1/2-292-120			
1 4 04	1 0/00	CUSHION GREY / SOLID RUBBER	DELRIN	140	3-291-105	3-292-105	1 2/2		
•	1 9/32	HARD TREAD / SOLID RUBBER	DELRIN	180	3-291-106	3-292-106	1 3/8	2 3 13/16	0 E/10
3	4 1/4	CAST IRON	PLAIN	250	3-291-120	3-292-120	0		2 5/16
	1 1/4	POLYOLEFIN	PLAIN	250	3-291-521	3-292-521			
		CUSHION GREY / SOLID RUBBER	SINTERED	240	4-291-109	4-292-109			
	1 5/0	HARD TREAD / SOLID RUBBER	ROLLER	240	4-291-210	4-292-210	3 1/2		
4	1 5/8	HARD TREAD / SOLID RUBBER	SINTERED	400	4-291-110	4-292-110	3 1/2	5	2 15/16
4		CUSHION GREY / SOLID RUBBER	ROLLER	400	4-291-209	4-292-209		ິນ	2 13/16
	1 1/2	CAST IRON	PLAIN	400	4-291-130	4-292-130	4 1/2		
		CAST IRON	ROLLER	400	4-291-230	4-292-230	4 1/2		

Dual Wheel

Capacity to 200 pounds each

FEATURES

- Design: low profile design for lower equipment height.
- Finish: bright zinc plating to resist rust and corrosion.
- Swivel Construction: durable double ball raceway.
- Axle: 5/16" diameter nut & bolt.

CASTER OPTIONS



Hex Head Brake: to order, add "HHBRK" to end of caster model number.



Thumb Screw Brake: to order, add "**TSBRK**" to end of caster model number.



Black Oxide Finish: consult factory.

- Optional plates and stems: wide variety available—consult factory.
- ✓ Swivel Models Less Dust Cap: consult factory.
- Brass Spring Ring: available on spring ring stem models (consult factory).



22-30-102-2 (shown in photo)

Swivel Top Plate

Wheel Diameter (Inches)	Tread Width (Inches)	Wheel Type	Bearing	Capacity (Pounds)	Swivel Plate Model Number	Load Height (Inches)	Swivel Radius (Inches)
2"	13/16	CUSHION GREY / SOLID RUBBER	SINTERED	160	22-30-101-2		
_	13/16	HARD TREAD / SOLID RUBBER	SINTERED	200	22-30-102-2	2 15/16	2
Dual	7/8	POLYOLEFIN	PLAIN	200	22-30-501-2	_ /.0	_

Top Plate Size: 2-3/8" x 3-5/8" • **Bolt Hole Centers:** 1-3/4" x 3" • **Mounting Bolt Size:** 5/16" diameter



Rigid Top Plate

9	Wheel Diameter (Inches)	Tread Width (Inches)	Wheel Type	Bearing	Capacity (Pounds)	Rigid Plate Model Number	Load Height (Inches)	Swivel Radius (Inches)
	2"	13/16	CUSHION GREY / SOLID RUBBER	SINTERED	160	22-31-101-2		
		13/16	HARD TREAD / SOLID RUBBER	SINTERED	200	22-31-102-2	2 15/16	N/A
	Dual	7/8	POLYOLEFIN	PLAIN	200	22-31-501-2		

Top Plate Size: 2-3/8" x 3-5/8" • Bolt Hole Centers: 1-3/4" x 3" • Mounting Bolt Size: 5/16" diameter



Spring Ring Stem

Wheel Diameter (Inches)	Tread Width (Inches)	Wheel Type	Bearing	Capacity (Pounds)	Spring Ring Model Number	Load Height (Inches)	Swivel Radius (Inches)
2"	13/16	CUSHION GREY / SOLID RUBBER HARD TREAD / SOLID RUBBER	SINTERED SINTERED		22-34-101 22-34-102	2 3/4	2
Dual	7/8	POLYOLEFIN	PLAIN	200	22-34-501	_ , .	

Stem Size: 7/16" diameter x 1-3/8" long. Brass spring ring is available (consult factory).



(shown in photo)

Threaded Stem

Wheel Tread Diameter Width (Inches) (Inches		Wheel Type	Bearing	Capacity (Pounds)	Threaded Stem Model Number	Load Height (Inches)	Swivel Radius (Inches)
2"	13/16	CUSHION GREY / SOLID RUBBER	SINTERED	160	22-36-101		
_	13/16	HARD TREAD / SOLID RUBBER	SINTERED	200	22-36-102	2 3/4	2
Dual	7/8	POLYOLEFIN	PLAIN	200	22-36-501		

Standard Stem Size: 1/2" diameter-13 x 1-3/4" long

Single Wheel

Capacity to 350 pounds each

FEATURES

- Design: low profile design for lower equipment height.
- Finish: bright zinc plating to resist rust and corrosion.
- Swivel Construction: durable double ball raceway.
- Axle: Nut and bolt axle.
 - 2-1/2" wheels use 5/16" diameter axle.

3-W25-521-4 (shown in photo)

3" wheels use 3/8" diameter axle.

CASTER OPTIONS



VertiLoc® Brake: Available on 3" models only. To order, add "VL" to end of model number.



PosiLoc® Brake: Available on 3" models only. To order, add "PL" to end of model number.



Black Oxide Finish: consult factory.

Optional plates and stems: wide variety available—consult factory.

Swivel Top Plate

Wheel Diameter (Inches)	Tread Width (Inches)	Wheel Type	Bearing	Capacity (Pounds)	Swivel Plate Model Number	Load Height (Inches)	Swivel Radius (Inches)
2 1/2	1 1/8 1 3/8	POLYOLEFIN POLYOLEFIN	PLAIN BALL	200 350	2-1/2-25-511-4 2-1/2-3A-522-2	3 ⁵ /16 3 ⁷ /16	2 3/8 2 1/2
3	1 1/4 1 1/2	POLYOLEFIN PHENOLIC	PLAIN PLAIN	300	3-W25-521-4 3-W25-121-4	3 13/16 3 13/16	2 7/8 2 7/8

Top Plate Size: 2-3/8" x 3-5/8" • **Bolt Hole Centers:** 1-3/4" x 3" •

Mounting Bolt: 5/16" diameter

Rigid Top Plate

111314 14							
Wheel Diameter (Inches)	Tread Width (Inches)	Wheel Type	Bearing	Capacity (Pounds)	Rigid Plate Model Number	Load Height (Inches)	Swivel Radius (Inches)
2	1 1/4	POLYOLEFIN	PLAIN	300	3-W26-521-4	3 13/16	N/A
3	1 1/2	PHENOLIC	PLAIN	300	3-W26-121-4	3 13/16	N/A

Top Plate Size: 2-3/8" x 3-5/8" • Bolt Hole Centers: 1-3/4" x 3" •

Mounting Bolt: 5/16" diameter

3-W14-521 (shown in photo)

3-W26-521-4 (shown in photo)



Spring Ring Stem

Wheel Diameter (Inches)	Tread Width (Inches)	Wheel Type	Bearing	Capacity (Pounds)	Spring Stem Model Number	Load Height (Inches)	Swivel Radius (Inches)
2 1/2	1 1/8	POLYOLEFIN	PLAIN	200	2-1/2-14-511	3 5/16	2 3/8
2 1/2	1 3/8	POLYOLEFIN	BALL	350	2-1/2-34-522	3 7/16	2 1/2
2	1 1/4	POLYOLEFIN	PLAIN	300	3-W14-521	3 13/16	2 7/8
3	1 1/2	PHENOLIC	PLAIN	300	3-W14-121	3 13/16	2 7/8

Stem Size: 7/16" diameter x 1-3/8" long

Threaded Stem

illioud	24 010111	•					
Wheel Diameter (Inches)	Tread Width (Inches)	Wheel Type	Bearing	Capacity (Pounds)	Threaded Stem Model Number	Load Height (Inches)	Swivel Radius (Inches)
2 1/2	1 1/8	POLYOLEFIN	PLAIN	200	2-1/2-13-511	3 5/16	2 3/8
2 1/2	1 3/8	POLYOLEFIN	BALL	350	2-1/2-36-522	3 7/16	2 1/2
_	1 1/4	POLYOLEFIN	PLAIN	300	3-W13-521	3 13/16	2 7/8
3	1 1/2	PHENOLIC	PLAIN	300	3-W13-121	3 13/16	2 7/8

Standard Stem Size: 1/2" diameter-13 x 1-1/2" long

Single Wide Wheel

Capacity to 500 pounds each

FEATURES

- ✓ Design: low profile design for lower equipment height.
- Finish: bright zinc plating to resist rust and corrosion.
- ✓ Swivel Construction: durable double ball raceway.
- ✓ Axle: 3/8" diameter nut & bolt.

CASTER OPTIONS



VertiLoc® Brake: available on 3" swivel models only. To order, add "VL" to end of model number.



Black Oxide Finish: consult factory.

✓ Optional plates and stems: wide variety available-consult factory.

Swivel & Rigid Plate Mounting Options

Mounting Code	Top Plate Size		Mounting Bolt Size
PLT 1	2-3/8" x 3-5/8"	1-3/4" x 3"	1/4"
PLT 2	2-3/8" x 3-5/8"	1-3/4" x 3"	5/16"
PLT 3	3-1/8" x 4-1/8"	2-3/8" x 3-3/8"	5/16"
PLT 4	4" x 4"	3" x 3"	3/8"
PLT 5	3-3/4" x 4-1/2"	2-5/8" x 3-5/8" to 3" x 3"	3/8"

Swivel & Rigid Caster Mounting Options: (Example: 2-1/2-130-222 PLT 2)

Swivel Ton Plate

Dia	Wheel ameter nches)	Tread Width (Inches)	Wheel Type	Bearing	Capacity (Pounds)	Plate Model Number	Load Height (Inches)	Swivel Radius (Inches)
2	1/2	1 13/16	PHENOLIC POLYOLEFIN POLYOLEFIN	ROLLER PLAIN ROLLER	400 400 400	2-1/2-130-222 2-1/2-130-531 2-1/2-130-532	3 1/2	2 1/8
Г	3	1 13/16	POLYOLEFIN PHENOLIC	ROLLER ROLLER	500 500	3-130-532 3-130-222	4	2 3/8
Ri	nid To	n Plate						

9 1	13/40	POLYOLEFIN	ROLLER	500	3-131-532	1	N/A
3 '	1 13/16	PHENOLIC	ROLLER	500	3-131-222	4	N/A

Spring Ring Stem

Wheel Diameter (Inches)	Tread Width (Inches)	Wheel Type	Bearing	Capacity (Pounds)	Spring Stem Model Number	Load Height (Inches)	Swivel Radius (Inches)
0.4/0		PHENOLIC	ROLLER	400	2-1/2-134-222	3 1/2	2 1/8
2-1/2	1 13/16	POLYOLEFIN	PLAIN	400	2-1/2-134-531	3 1/2	2 1/8
		POLYOLEFIN	ROLLER	400	2-1/2-134-532	3 1/2	2 1/8
2	1 12/40	POLYOLEFIN	ROLLER	500	3-134-532	3 53/64	2 3/8
3	1 13/16	PHENOLIC	ROLLER	500	3-134-222	3 53/64	2 3/8

Stem Size: 7/8" diameter x 2-3/16" long

Threaded Stem

IIIIoda	ou oten						
Wheel Diameter (Inches)	Tread Width (Inches)	Wheel Type	Bearing	Capacity (Pounds)	Threaded Stem Model Number	Load Height (Inches)	Swivel Radius (Inches)
2-1/2	1 13/16	PHENOLIC POLYOLEFIN	ROLLER PLAIN	400 400	2-1/2-136-222 2-1/2-136-531	3 3/4	2 1/8 2 1/8
3		POLYOLEFIN	ROLLER	400	2-1/2-136-532	3 3/4	2 1/8
	1-13/16	POLYOLEFIN PHENOLIC	ROLLER ROLLER	500 500	3-136-532 3-136-222	37/ ₈ 37/ ₈	2 3/8 2 3/8

Stem Sizes: variety of stem sizes available - consult factory







Single Wide Wheel / Heavy Duty

Capacity to 700 pounds each

FEATURES

- Design: low profile design for lower equipment height.
- Finish: bright zinc plating to resist rust and corrosion.
- Swivel Construction: durable double ball raceway.
- Axle: 3/8" diameter nut & bolt.

CASTER OPTIONS



Hex Head Brake: to order, add "**HHBRK**" to end of caster model number.



Thumb Screw Brake: to order, add "**TSBRK**" to end of caster model number.

Optional plates and stems: wide variety available—consult factory.



Swivel Top Plate

Wheel Diameter (Inches)	Tread Width (Inches)	Wheel Type	Bearing	Capacity (Pounds)	Swivel Plate Model Number	Load Height (Inches)	Swivel Radius (Inches)
2	1 13/16	POLYOLEFIN	ROLLER	500	3-61-532	4 5/16	2
3	1 13/16	PHENOLIC	ROLLER	700	3-61-222	4 3/16	3

Top Plate Size: 3-1/8" x 4-1/8" • Bolt Hole Centers: 2-3/8" x 3-3/8" •

Mounting Bolt Size: 3/8" diameter



Rigid Top Plate

Wheel Diameter (Inches)	Tread Width (Inches)	Wheel Type	Bearing	Capacity (Pounds)	Rigid Plate Model Number	Load Height (Inches)	Swivel Radius (Inches)
3	1 13/16	POLYOLEFIN PHENOLIC	ROLLER ROLLER	500 700	3-62-532 3-62-222	4 5/16	N/A

Top Plate Size: 3-1/8" x 4-1/8" • Bolt Hole Centers: 2-3/8" x 3-3/8" •

Mounting Bolt Size: 3/8" diameter

Threaded Stem

Capacity to 160 pounds each

FEATURES

- ✓ Design: heavy gauge cold rolled steel, formed for strength.
- Finish: bright zinc plating to resist rust and corrosion.
- Swivel Construction: double ball bearing with hardened raceways.
- ✓ Axle: 5/16" diameter bolt with lock nut.

CASTER OPTIONS

- ✓ Bright Nickel Plating: to order, add "5" to body of model number. (Example: 5-13**5**-103)
- ✓ VertiLoc® Brake: to



order, add "VL" to end of model number.



5-13-433 STEM 1

MOUNTING OPTIONS

13 Series Standard Threaded Stem Sizes: to order, specify stem code number and add to end of caster model number (Example: 5-13-212G STFM 1)

(LACITIPIC.	3-13-212d 31LW 1).
Mounting Code	Stem Sizes
STEM 1	3/8" diameter -16 x 1-1/2" long
STEM 2	7/16" diameter – 14 x 1-1/2" long
STEM 3	1/2" diameter – 13 x 1" long
STEM 4	1/2" diameter – 13 x 1-1/2" long
STEM 5	1/2" diameter – 13 x 2-3/4" long

17 Series Standard **Pipe Thread Stem** Size: To order, change series code to 17 (Example: 5-17-212G).



Stem Size

3/4" pipe thread (1" actual stem diameter)







Cushion Grey Rubber w/



Cushion Black Rubber



TPR Tread on Polyolefin



Polyolefin



PolyLoc



PolyLoc Blue

паги пирре	Side Pl		51111		diey bit	uc		
Wheel Diameter (Inches)	Tread Width (Inches)	Wheel Type	Bearing	Capacity (Pounds)		Approximate Weight (Pounds)	Load Height (Inches)	Swivel Radius (Inches)
		CUSHION / SOLID RUBBER	DELRIN	100	3-13-103			
	15/16	CUSHION GREY RUBBER W/ SIDE PLATES	DELRIN	100	3-13-433G	1.1/0	0.5/0	0.2/4
3		TPR TREAD / POLY CORE	PLAIN	125	3-13-201G	1-1/8	3 5/8	2 3/4
		HARD / SOLID RUBBER	DELRIN	125	3-13-104			
	1 1/8	POLYOLEFIN	PLAIN	125	3-13-511			
	ı	OLIGINOM / COLID DURDED	DELDIN	1 445	4 40 400			
		CUSHION / SOLID RUBBER	DELRIN	115	4-13-103			
	15/16	CUSHION BLACK RUBBER W/ SIDE PLATES	DELRIN	115	4-13-433			
		TPR TREAD / POLY CORE	PLAIN	125	4-13-201G			
4		HARD / SOLID RUBBER	DELRIN	140	4-13-104	1-1/2	4 5/8	3 5/16
		POLYOLEFIN	PLAIN	150	4-13-511			
	1	POLYLOC / GREY	DELRIN	150	4-13-211G			
	'	POLYLOC / GREY	BALL	150	4-13-212G			
		POLYLOC / BLUE	BALL	150	4-13-212P			
	l	CUSHION / SOLID RUBBER	DELRIN	125	5-13-103	1		l
		CUSHION BLACK RUBBER W/	DELNIN	123	3-13-103			
	15/16	SIDE PLATES	DELRIN	125	5-13-433			
	. 9/10	TPR TREAD/ POLY CORE	PLAIN	150	5-13-201G			
5		HARD / SOLID RUBBER	DELRIN	150	5-13-104	1-7/8	5 5/8	4
		POLYOLEFIN	PLAIN	150	5-13-511	1	- , 0	
	1	POLYLOC / GREY	DELRIN	160	5-13-211G			
		POLYLOC / GREY	BALL	160	5-13-212G			
		POLYLOC / BLUE	BALL	160	5-13-212P			

Spring Ring Stem

Capacity to 160 pounds each

FEATURES

- ✓ Design: heavy gauge cold rolled steel, formed for strength.
- Finish: bright zinc plating to resist rust and corrosion.
- Swivel Construction: double ball bearing with hardened raceways.
- ✓ Axle: 5/16" diameter bolt with lock nut.

CASTER OPTIONS

- ✓ Bright Nickel Plating: to order, add "5" to body of model number. (Example: 5-14**5**-103)
- ✓ VertiLoc® Brake: to



order, add "VL" to end of model number.



5-14-212P STEM 1

(shown in photo)

MOUNTING OPTIONS

14 Series Standard Stem Sizes: to order, specify stem code number and add to end of caster model number (Example:

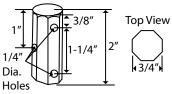
5-14-212G STEM 1). Machined stems available from 1/2" to 1 diameter-consult factory.

Square stems available with drilled holes in sizes 845" 860" 875"-consult factory

.0 .0 , .000	, ior o conount ractor y.
Mounting Code	Stem Sizes
STEM 1	7/16" diameter x 1- 3/8" long
STEM 2	7/16" diameter x 1- 15/16" long

19 Series Standard Octagon Stem Size: ¾" octagon x 2" long with three cross drilled mounting holes 1/4" diameter. To order, change series code to 19 (Example: 5-19-212G).







Cushion or Hard Rubber



Rubber w/ Side Plates



Cushion Black Rubber w/Side Plates



TPR Tread on Polyolefin



Polyolefin



PolyLoc



PolyLoc

Wheel Diameter (Inches)	Tread Width (Inches)	Wheel Type	Bearing	Capacity (Pounds)		Approximate Weight (Pounds)	Load Height (Inches)	Swivel Radius (Inches)
		CUSHION / SOLID RUBBER	DELRIN	100	3-14-103			
	15/16	CUSHION GREY RUBBER W/ SIDE PLATES	DELRIN	100	3-14-433G	4.4/0	2.5/c	0.0/.
3		TPR TREAD/ POLY	PLAIN	125	3-14-201G	1-1/8	3 5/8	2 3/4
		HARD / SOLID RUBBER	DELRIN	125	3-14-104			
	1 1/8	POLYOLEFIN	PLAIN	125	3-14-511			
		CUSHION / SOLID RUBBER	DELRIN	115	4-14-103			
	15/16	CUSHION BLACK RUBBER W/ SIDE PLATES	DELRIN	115	4-14-433			
		TPR TREAD/ POLY	PLAIN	125	4-14-201G			
4		HARD / SOLID RUBBER	DELRIN	140	4-14-104	1-1/2	4 5/8	3 5/16
	1	POLYOLEFIN	PLAIN	150	4-14-511			
		POLYLOC / GREY	DELRIN	150	4-14-211G			
		POLYLOC / GREY	BALL	150	4-14-212G			
		POLYLOC / BLUE	BALL	150	4-14-212P			
		CUSHION / SOLID RUBBER	DELRIN	125	5-14-103			
	15/16	CUSHION BLACK RUBBER W/ SIDE PLATES	DELRIN	125	5-14-433			
	, 10	TPR TREAD/ POLY	PLAIN	125	5-14-201G			İ
5		HARD / SOLID RUBBER	DELRIN	150	5-14-104	1-7/8	5 5/8	4
		POLYOLEFIN	PLAIN	150	5-14-511			
	1	POLYLOC / GREY	DELRIN	160	5-14-211G			
	ı	POLYLOC / GREY	BALL	160	5-14-212G			
		POLYLOC / BLUE	BALL	160	5-14-212P			

Swivel & Rigid Top Plate

Capacity to 160 pounds each

FEATURES

- Design: heavy gauge cold rolled steel, formed for strength.
- Finish: bright zinc plating to resist rust and corrosion.
- Swivel Construction: double ball bearing with hardened raceways.
- Axle: 5/16" diameter bolt with lock nut.

CASTER OPTIONS

- ✓ Bright Nickel Plating: to order, add "5" to body of model number. (Example: 5-255-103)
- VertiLoc® Brake: to
 order, add
 "VL" to end
 of model

number.



5-26-212P PLT 4 (shown in photo)

MOUNTING OPTIONS

Top Plate Sizes: to order, add Plate Mounting Code to end of model number. (Example: 5-25-103 **PLT 1**). Note: Rigid casters available in **PLT 4** only.

Mounting Code	Top Plate Size		Mounting Bolt Size
PLT 2	1-3/4" x 3"	1" x 2-1/4"	1/4"
PLT 4	2-3/8" x 3-5/8"	1-3/4" x 3"	5/16"



Cushion or Hard Rubber



Cushion Grey Rubber w/



Cushion Black Rubber w/Side Plates



TPR Tread on Polyolefin Core



Polyolefin



PolyLoc Grey



PolyLoc

Wheel Diameter	Tread Width	Wheel Type	Bearing	Capacity (Pounds)	Swivel Caster Model Number	Rigid Caster Model Number	Approximate Weight	Load Height	Swivel Radius
(Inches)	(Inches)	CUSHION / SOLID RUBBER	DELRIN	100	3-25-103	3-26-103	(Pounds)	(Inches)	(Inches)
•	15/16	CUSHION / SOLID ROBBER CUSHION GREY RUBBER W/ SIDE PLATES	DELRIN	100	3-25-103 3-25-433G	3-26-103 3-26-433G		0.7/	
3	-,10	TPR TREAD / POLY	PLAIN	125	3-25-201G	3-26-201G	1-1/8	3 7/8	2 3/4
		HARD / SOLID RUBBER	DELRIN	125	3-25-104	3-26-104			
	1 1/8	POLYOLEFIN	PLAIN	125	3-25-511	3-26-511			
		CUSHION / SOLID RUBBER	DELRIN	115	4-25-103	4-26-103			I
	15/16	CUSHION BLACK RUBBER W/ SIDE PLATES	DELRIN	115	4-25-433	4-26-433			
	,	TPR TREAD / POLY	PLAIN	125	4-25-201G	4-26-201G		'	
4		HARD / SOLID RUBBER	DELRIN	140	4-25-104	4-26-104	1-1/2	4 3/4	3 5/16
•		POLYOLEFIN		150	4-25-511	4-26-511			- ,
	4	POLYLOC / GREY	DELRIN	150	4-25-211G	4-26-211G			
	!	POLYLOC / GREY	BALL	150	4-25-212G	4-26-212G			
		POLYLOC / BLUE	BALL	150	4-25-212P	4-26-212P			
		CUSHION / SOLID RUBBER	DELRIN	125	5-25-103	5-26-103			
	15/16	CUSHION BLACK RUBBER W/ SIDE PLATES	DELRIN	125	5-25-433	5-26-433			
	,	TPR TREAD / POLY	PLAIN	125	5-25-201G	5-26-201G			
5		HARD / SOLID RUBBER	DELRIN	150	5-25-104	5-26-104	1-7/8	5 7/8	4
_		POLYOLEFIN	PLAIN	150	5-25-511	5-26-511			
	1	POLYLOC / GREY	DELRIN	160	5-25-211G	5-26-211G			
	'	POLYLOC / GREY	BALL	160	5-25-212G	5-26-212G			
		POLYLOC / BLUE	BALL	160	5-25-212P	5-26-212P			

Expanding Adapter Stem

Capacity to 160 pounds each

FEATURES

- ✓ Design: heavy gauge cold rolled steel, formed for strength.
- Finish: bright zinc plating to resist rust and corrosion.
- Swivel Construction: double ball bearing with hardened raceways.
- ✓ Axle: 5/16" diameter bolt with lock nut.

CASTER OPTIONS

- ✓ Bright Nickel Plating: to order, add "5" to body of model number. (Example: 5-27**5**-103)
- ✓ VertiLoc® Brake: to



order, add "VL" to end of model number.



5-27-433 19A (shown in photo)

MOUNTING OPTIONS

Rubber bushing expands inside of tubing as hex shaped lower raceway is turned with wrench. Plastic bushing on bottom of stem provides stability for stem inside of tubing for tight, permanent fit.

See chart at right for adapter sizes and matching tube sizes. To order, add adapter number to end of model number (example: 5-27-103 19A).

Threaded stem size (less adapter): 1/2" diameter x 2- 3/4" long.

Tubing I.D. (inches)
3/4"
7/8"
1"
1-1/8"
1-3/16"
1-3/8"
1-1/2"
1-7/8"

WHEEL OPTIONS



Cushion or Hard Rubber



Cushion Grey Rubber w/ Side Plates



Cushion Black Rubber w/Side Plates

POLYLOC / GREY

POLYLOC / GREY

POLYLOC / BLUE

1



TPR Tread on Polyolefin



Polyolefin



PolyLoc Grey



PolyLoc Blue

Wheel Diameter (Inches)	Tread Width (Inches)	Wheel Type	Bearing	Capacity (Pounds)	Expanding Adapter	Approximate Weight (Pounds)	Load Height (Inches)	Swivel Radius (Inches
		CUSHION / SOLID RUBBER	DELRIN	100	3-27-103			
•	15/16	CUSHION GREY RUBBER W/ SIDE PLATES	DELRIN	100	3-27-433G	4.4/0	3 5/8	0.0/.
3		TPR TREAD / POLY	PLAIN	125	3-27-201G	1-1/8		2 3/4
		HARD / SOLID RUBBER	DELRIN	125	3-27-104			
	1 1/8	POLYOLEFIN	PLAIN	125	3-27-511			
	15/16	CUSHION / SOLID RUBBER	DELRIN	115	4-27-103			
		CUSHION BLACK RUBBER W/ SIDE PLATES	DELRIN	115	4-27-433		4 5/8	3 5/16
		TPR TREAD / POLY	PLAIN	125	4-27-201G			
4		HARD / SOLID RUBBER	DELRIN	140	4-27-104	1-1/2		
		POLYOLEFIN	PLAIN	150	4-27-511			
	1	POLYLOC / GREY	DELRIN	150	4-27-211G			
	'	POLYLOC / GREY	BALL	150	4-27-212G			
		POLYLOC / BLUE	BALL	150	4-27-212P			
		CUSHION / SOLID RUBBER	DELRIN	125	5-27-103			
	15/16	CUSHION BLACK RUBBER W/ SIDE PLATES	DELRIN	125	5-27-433			
_		TPR TREAD / POLY	PLAIN	125	5-27-201G			
5		HARD / SOLID RUBBER	DELRIN	150	5-27-104	1-7/8	5 5/8	4
		POLYOLEFIN	PLAIN	150	5-27-511			

DELRIN

BALL

BALL

5-27-211G

5-27-212G

5-27-212P

160

160

160

Hollow Kingpin

Capacity to 160 pounds each

FEATURES

- Design: heavy gauge cold rolled steel, formed for strength.
- Finish: bright zinc plating to resist rust and corrosion.
- Swivel Construction: double ball bearing with hardened raceways.
- Axle: 5/16" diameter bolt with lock nut.

CASTER OPTIONS

- ✓ Bright Nickel Plating: to order, add "5" to body of model number. (Example: 5-285-103)
- ✓ VertiLoc® Brake: to order, add "VL" to end

of model number.





MOUNTING OPTIONS

Hollow kingpin casters are designed to accept a 3/8" diameter bolt or other stem type.



Cushion or Hard Rubber



Cushion Grey Rubber w/ Side Plates



Cushion Black Rubber w/Side Plates



TPR Tread on Polyolefin Core



Polyolefin



PolyLoc Grey



PolyLo Blue

Wheel Diameter (Inches)	Tread Width (Inches)	Wheel Type	Bearing	Capacity (Pounds)		Approximate Weight (Pounds)	Load Height (Inches)	Swivel Radius (Inches)
		CUSHION / SOLID RUBBER	DELRIN	100	3-28-103			
3	15/16	CUSHION GREY RUBBER W/ SIDE PLATES	DELRIN	100	3-28-433G	1 1/0	2.5/2	0.2/4
3		TPR TREAD / POLY	PLAIN	125	3-28-201G	1-1/8	3 5/8	2 3/4
		HARD / SOLID RUBBER	DELRIN	125	3-28-104			
	1 1/8	POLYOLEFIN	PLAIN	125	3-28-511			
		CUCUION / COLID DUDDED	DEI DIN	445	4 00 100	1 1		
	15/16	CUSHION / SOLID RUBBER CUSHION BLACK RUBBER W/ SIDE PLATES	DELRIN DELRIN	115 115	4-28-103 4-28-433			
		TPR TREAD / POLY	PLAIN	125	4-28-201G			3 5/16
4		HARD / SOLID RUBBER	DELRIN	140	4-28-104	1-1/2	4 5/8	
	1	POLYOLEFIN	PLAIN	150	4-28-511			
		POLYLOC / GREY	DELRIN	150	4-28-211G			
		POLYLOC / GREY	BALL	150	4-28-212G			
		POLYLOC / BLUE	BALL	150	4-28-212P			
		CUSHION / SOLID RUBBER	DELRIN	125	5-28-103			
	15/16	CUSHION BLACK RUBBER W/ SIDE PLATES	DELRIN	125	5-28-433			
		TPR TREAD / POLY	PLAIN	125	5-28-201G	1		
5		HARD / SOLID RUBBER	DELRIN	150	5-28-104	1-7/8	5 5/8	4
		POLYOLEFIN	PLAIN	150	5-28-511			
	1	POLYLOC / GREY	DELRIN	160	5-28-211G			
	!	POLYLOC / GREY	BALL	160	5-28-212G			
		POLYLOC / BLUE	BALL	160	5-28-212P			

W 13 Series

Threaded Stem

Capacity to 220 pounds each

FEATURES

- ✓ Design: heavy gauge cold rolled steel, formed for strenath.
- Finish: bright zinc plating to resist rust and corrosion.
- Swivel Construction: double ball bearing with hardened raceways.
- ✓ Axle: 3/8" diameter bolt with lock nut.

CASTER OPTIONS

- ✓ Bright Nickel Plating: to order, add "5" to body of model number. (Example: 5-W135-103)
- ✓ PosiLoc® Brake: all stainless



steel construction. To order, add "PL" to end of model number (not available on

2-1/2" wheel models). ✓ VertiLoc® Brake: to order, add



"VL" to end of model



5-W13-105 STEM 1

(shown in photo)

MOUNTING OPTIONS

W13 Standard Stem Sizes: to order, specify stem code number and add to end of caster model number (Example: 5-W13-213G STEM 1).

Mounting Code	Stem Sizes
STEM 1	3/8" diameter -16 x 1-1/2" long
STEM 2	3/8" diameter -16 x 1-1/2" long 7/16" diameter - 14 x 1-1/2" long
STEM 3	1/2" diameter – 13 x 1" long
STEM 4	1/2" diameter – 13 x 1-1/2" long
STEM 5	1/2" diameter – 13 x 2-3/4" long

W17 Pipe Thread Standard Stem Size:

34" pipe thread (1' actual stem diameter). To order change series code to W17 (Example: 5-W17-213G).

WHEEL OPTIONS



Hard

Rubber



Conductive

Rubber

1 1/2

PHENOLIC





Cushion or

Hard Rubber

w/Side Plates



Advantage

TPR Round

and Flat



Advantage

Heat Flat or

Round



Antimicrobial











Blue Poly, Black or Grey Bubber

Phenolic Polvolefin

PolyLoc Grey or Blue

Rubber		w/Side Plates and Flat	Round /	Antimicrobia	al or Grey Rubber			
Wheel Diameter (Inches)	Tread Width (Inches)	Wheel Type	Bearing	Capacity (Pounds)	Threaded Stem Model Number	Approximate Weight (Pounds)	Load Height (Inches)	Swivel Radius (Inches)
		CUSHION RUBBER	DELRIN					
		CUSHION RUBBER		110	3-W13-152	1-3/4		
3	1 1/4	HARD RUBBER					2.5/0	2 3/4
3		HARD RUBBER	BALL	160	3-W13-162	1-3/4	3 3/8	2 3/4
		POLYOLEFIN						
	1 1/2	PHENOLIC	PLAIN	220	3-W13-121	1-3/4		
		CUSHION RUBBER	DFI RIN	120	4-W13-105	2-3/8		
		CUSHION RUBBER W/ SIDE PLATES						
		WELDED DISC / BLACK RUBBER	BALL					
		WELDED DISC / GREY RUBBER	BALL					
		HARD RUBBER	DELRIN	180	4-W13-106	2-3/8		
		HARD RUBBER W/ SIDE PLATES	BALL	180	4-W13-462	2-3/8		3 5/16
	1 1/4	ADVANTAGE TPR / ROUND ¹	BALL	180	4-W13-213GD	2-1/2		
		WELDED DISC / POLYURETHANE	BALL	200	4-W13-113P	2-1/2	4.5/0	
4		POLYLOC / GREY ²			4-W13-213G		4 3/8	3 3/16
		POLYLOC / BLUE						
		POLYOLEFIN						
		ADVANTAGE TPR / FLAT ³						
		ADVANTAGE HEAT ROUND						
		ADVANTAGE HEAT FLAT						
		ADVANTAGE HEALTH						
	1 1/2	PHENOLIC	PLAIN	220	4-W13-121	2-1/2		
		CUSHION RUBBER	DELRIN	150	5-W13-105	2-3/4		
		CONDUCTIVE CUSHION RUBBER	SINTERED		5-W13-105C			
		CUSHION RUBBER	BALL	150	5-W13-152	2-3/4	Height	
		CUSHION RUBBER W/ SIDE PLATES	DELRIN 110 3-W13-105 1-3/4 1-3/4 1-3/4 1-3/4 1-3/4 1-3/4 1-3/4 1-3/4 1-3/4 1-3/4 1-3/4 1-3/4 1-3/4 1-3/4 1-3/4 1-3/4 1-3/4 1-3/4 1-3/4 1-3/4 1-3/4 1-3/4 1-3/4 1-3/4 1-3/4 1-3/4 1-3/4 1-3/4 1-3/4 1-3/4 1-3/4 1-3/4 1-3/4 1-3/4 1-3/4 1-3/4 1-3/4 1-3/4 1-3/4 1-3/4 1-3/4 1-3/4 1-3/4 1-3/4 1-3/4 1-3/4 1-3/4 1-3/4 1-3/4 1-3/4 1-3/4 1-3/4 1-3/4 1-3/4 1-3/4 1-3/4 1-3/4 1-3/4 1-3/4 1-3/4 1-3/4 1-3/4 1-3/4 1-3/4 1-3/4 1-3/4 1-3/4 1-3/4 1-3/4 1-3/4 1-3/4 1-3/4 1-3/4 1-3/4 1-3/4 1-3/4 1-3/4 1-3/4 1-3/4 1-3/4 1-3/4 1-3/4 1-3/4 1-3/4 1-3/4 1-3/4 1-3/4 1-3/4 1-3/4 1-3/4 1-3/4 1-3/4 1-3/4 1-3/4 1-3/4 1-3/4 1-3/4 1-3/4 1-3/4 1-3/4 1-3/4 1-3/4 1-3/4 1-3/4 1-3/4 1-3/4 1-3/4 1-3/4 1-3/4 1-3/4 1-3/4 1-3/4 1-3/4 1-3/4 1-3/4 1-3/4 1-3/4 1-3/4 1-3/4 1-3/4 1-3/4 1-3/4 1-3/4 1-3/4 1-3/4 1-3/4 1-3/4 1-3/4 1-3/4 1-3/4 1-3/4 1-3/4 1-3/4 1-3/4 1-3/4 1-3/4 1-3/4 1-3/4 1-3/4 1-3/4 1-3/4 1-3/4 1-3/4 1-3/4 1-3/4 1-3/4 1-3/4 1-3/4 1-3/4 1-3/4 1-3/4 1-3/4 1-3/4 1-3/4 1-3/4 1-3/4 1-3/4 1-3/4 1-3/4 1-3/4 1-3/4 1-3/4 1-3/4 1-3/4 1-3/4 1-3/4 1-3/4 1-3/4 1-3/4 1-3/4 1-3/4 1-3/4 1-3/4 1-3/4 1-3/4 1-3/4 1-3/4 1-3/4 1-3/4 1-3/4 1-3/4 1-3/4 1-3/4 1-3/4 1-3/4 1-3/4 1-3/4 1-3/4 1-3/4 1-3/4 1-3/4 1-3/4 1-3/4 1-3/4 1-3/4 1-3/4 1-3/4 1-3/4 1-3/4 1-3/4 1-3/4 1-3/4 1-3/4 1-3/4 1-3/4 1-3/4 1-3/4 1-3/4 1-3/4 1-3/4 1-3/4 1-3/4 1-3/4 1-3/4 1-3/4 1-3/4 1-3/4 1-3/4 1-3/4 1-3/4 1-3/4 1-3/4 1-3/4 1-3/4 1-3/4 1-3/4 1-3/4 1-3/4 1-3/4 1-3/4 1-3/4 1-3/4 1-3/4 1-3/4 1-3/4 1-3/4 1-3/4 1-3/4 1-3/4 1-3/4 1-3/4 1-3/4 1-3/4 1-3/4 1-3/4 1-3/4 1-3/4 1-3/4 1-3/4 1-3/4 1-3/4 1-3/4 1					
		WELDED DISC / BLACK RUBBER	BALL	150	5-W13-113	3		
		WELDED DISC / GREY RUBBER		150				
		ADVANTAGE TPR / ROUND ¹						
		HARD RUBBER						
		HARD RUBBER						
5	1 1/4	HARD RUBBER W/ SIDE PLATES					E 5/o	4
9		WELDED DISC / POLYURETHANE					3 4/8	4
		POLYLOC / GREY ²						
		POLYLOC / BLUE				3		
		POLYOLEFIN				3		
		POLYOLEFIN				3		
		ADVANTAGE TPR / FLAT3				3		
		ADVANTAGE HEAT ROUND				3		
		ADVANTAGE HEAT FLAT						
		ADVANTAGE HEALTH	SS BALL	220	5-W13-213MF	3		

¹For delrin bearing change wheel code to 314GD. ²For delrin bearing change wheel code to 314G.

5-W13-121

3

220

PLAIN

W 14 Series

Spring Ring Stem

Capacity to 220 pounds each

FEATURES

- ✓ Design: heavy gauge cold rolled steel, formed for strength.
- Finish: bright zinc plating to resist rust and corrosion.
- **✓** Swivel Construction: double ball bearing with hardened raceways.
- ✓ Axle: 3/8" diameter bolt with lock nut.

CASTER OPTIONS

- ✓ Bright Nickel Plating: to order, add "5" to body of model number. (Example: 5-W14**5**-103)
- ✓ PosiLoc® Brake: all stainless



steel construction. To order, add "PL" to end of model number (not available on

2-1/2" wheel models).

✓ VertiLoc® Brake: to order, add



"VL" to end of model number.



5-W14-213GD STEM 1

(shown in photo)

MOUNTING OPTIONS

W14 Spring Ring Stem Sizes: to order, specify stem code number and add to end of caster model number (Example: 5-W14-213GD STEM 1). Machined stems and square stems available.

Mounting Code	Stem Sizes
	7/16" diameter x 1- 3/8" long
STEM 2	7/16" diameter x 1- 15/16" long

W19 Octagon Stem Size: 34" octagon x 2" long with three cross drilled mounting holes 1/4" dia. To order change series code to W17 (Example: 5-W19-213G).



WHEEL OPTIONS



















Polyolefin







Advantage Cushion or Advantage Conductive Cushion or Advantage Heat Flat or Round Hard Rubber Hard Rubber **TPR Round** Health w/Side Plates **Antimicrohial**

Blue Poly, Black or Grey Rubber

Phenolic PolyLoc Grey or Blue

Rubber		w/Side Plates and Flat	Round	Antimicrobi	al or Grey Rubbe			
Wheel Diameter (Inches)	Tread Width (Inches)	Wheel Type	Bearing	Capacity (Pounds)	Spring Ring Model Number	Approximate Weight (Pounds)	Load Height (Inches)	Swivel Radius (Inches)
3	1 ¹ / ₄	CUSHION RUBBER CUSHION RUBBER HARD RUBBER HARD RUBBER POLYOLEFIN PHENOLIC	DELRIN BALL DELRIN BALL PLAIN PLAIN	110 110 160 160 180 220	3-W14-105 3-W14-152 3-W14-106 3-W14-162 3-W14-521 3-W14-121	1-3/4 1-3/4 1-3/4 1-3/4 1-3/4	3 5/8	2 3/4
	1 ./2				·			
4	1 1/4	CUSHION RUBBER CUSHION RUBBER W/ SIDE PLATES WELDED DISC / BLACK RUBBER WELDED DISC / GREY RUBBER HARD RUBBER HARD RUBBER W/ SIDE PLATES ADVANTAGE TPR / ROUND¹ WELDED DISC / POLYURETHANE POLYLOC / GREY² POLYLOC / BLUE POLYOLEFIN ADVANTAGE TPR / FLAT³ ADVANTAGE HEAT ROUND ADVANTAGE HEAT FLAT ADVANTAGE HEAT FLAT PHENOLIC	DELRIN BALL BALL BALL BALL BALL BALL BALL BAL	120 120 150 150 180 180 200 200 200 200 220 220 220 220 220 2	4-W14-105 4-W14-113 4-W14-113G 4-W14-113G 4-W14-106 4-W14-213GD 4-W14-213GD 4-W14-213G 4-W14-213F 4-W14-213F 4-W14-213RTR 4-W14-213RTR 4-W14-213MF 4-W14-213MF 4-W14-213MF	2-3/8 2-3/8 2-1/2 2-1/2 2-3/8 2-3/8 2-1/2 2-1/2 2-1/2 2-1/2 2-1/2 2-1/2 2-1/2 2-1/2 2-1/2 2-1/2 2-1/2	4 5/8	3 5/16
5	1 1/4	CUSHION RUBBER CONDUCTIVE CUSHION RUBBER CUSHION RUBBER W/ SIDE PLATES WELDED DISC / BLACK RUBBER WELDED DISC / BLACK RUBBER WELDED DISC / GREY RUBBER ADVANTAGE TPR / ROUND¹ HARD RUBBER HARD RUBBER HARD RUBBER HARD RUBBER HARD RUBBER W/ SIDE PLATES WELDED DISC / POLYURETHANE POLYLOC / GREY² POLYLOC / GREY² POLYLOC / BLUE POLYOLEFIN ADVANTAGE TPR / FLAT³ ADVANTAGE HEAT ROUND ADVANTAGE HEAT FLAT ADVANTAGE HEAT FLAT	DELRIN SINTERED BALL BALL BALL BALL BALL BALL BALL BAL	150 150 150 150 150 150 180 200 220 220 220 220 220 220 220 220 2	5-W14-105 5-W14-105C 5-W14-152 5-W14-152 5-W14-113 5-W14-113G 5-W14-213GD 5-W14-106 5-W14-162 5-W14-162 5-W14-213G 5-W14-213G 5-W14-213F 5-W14-213RTF 5-W14-213RTF 5-W14-213RTF	2-3/4 2-3/4 2-3/4 2-3/4 3 3 2-3/4 2-3/4 2-3/4 3 3 3 3 3 3	5 5/8	4
	1 1/2	PHENOLIC	PLAIN	220	5-W14-121	3		

¹For delrin bearing change wheel code to 314GD. ²For delrin bearing change wheel code to 314G.

W25 Series

Swivel Top Plate

Capacity to 220 pounds each

FEATURES

- ✓ Design: heavy gauge cold rolled steel, formed for strength.
- Finish: bright zinc plating to resist rust and corrosion.
- ✓ Swivel Construction: double ball bearing with hardened raceways.
- ✓ Axle: 3/8" diameter bolt with lock nut.

CASTER OPTIONS

- Bright Nickel Plating: to order, add "5" to body of model number. (Example: 5-W255-103)
- ✓ PosiLoc® Brake: all stainless steel construction.

To order, add "PL" to end of model number (not available on

2-1/2" wheel models).

✓ VertiLoc® Brake: to order, add



"VL" to end of model number.



5-W25-513 PLT 2 (shown in photo)

MOUNTING OPTIONS

Top Plate Sizes: to order, add Plate Mounting Code to end of model number. (Example: 5-W25-103 **PLT 2**). Note: Rigid casters available in **PLT 4** only.

Mounting Code	Top Plate Size		Mounting Bolt Size
PLT 1	2-7/16" x 2-7/16"	1-3/4" x 1-3/4"	1/4"
PLT 2	1-3/4" x 3"	1" x 2-1/4"	1/4"
PLT 4	2-3/8" x 3-5/8"	1-3/4" x 3"	5/16"

WHEEL OPTIONS























Cushion or Hard Rubber

Conductive Rubber

Cushion or Hard Rubber w/Side Plates

TPR Round and Flat

Advantage Advantage Heat Flat or Round

Advantage Health Antimicrobial

Blue Poly, Black or Grey Rubber

Polyolefin

Phenolic

Grey or Blue

nubbei		W/Side Flates and Flat	noullu	Anumicion	iai oi diey nubbei			
Wheel Diameter (Inches)	Tread Width (Inches)	Wheel Type	Bearing	Capacity (Pounds)	Swivel Top Plate Model Number	Approximate Weight (Pounds)	Load Height (Inches)	Swivel Radius (Inches)
		CUSHION RUBBER	DELRIN	110	3-W25-105	1-3/4		
		CUSHION RUBBER	BALL	110	3-W25-152	1-3/4		
	1 1/4	HARD RUBBER	DELRIN	160	3-W25-106	1-3/4	4 1/-	
3	. , .	HARD RUBBER	BALL	160	3-W25-162	1-3/4	4 1/8	3
		POLYOLEFIN	PLAIN	180	3-W25-521	1-3/4		
	1 1/2	PHENOLIC	PLAIN	220	3-W25-121	1-3/4		
	. ,_							
		CUSHION RUBBER	DELRIN	120	4-W25-105	2-3/8		
		CUSHION RUBBER W/ SIDE PLATES	BALL	120	4-W25-452	2-3/8		
		WELDED DISC / BLACK RUBBER	BALL	150	4-W25-113	2-1/2		
		WELDED DISC / GREY RUBBER	BALL	150	4-W25-113G	2-1/2		
		HARD RUBBER	DELRIN	180	4-W25-106	2-3/8		
		HARD RUBBER W/ SIDE PLATES	BALL	180	4-W25-462	2-3/8	5 1/8	
		ADVANTAGE TPR / ROUND ¹	BALL	180	4-W25-213GD	2-1/2		3 1/2
4	1 1/4	WELDED DISC / POLYURETHANE	BALL	200	4-W25-113P	2-1/2		
4		POLYLOC / GREY ²	BALL	200	4-W25-213G	2-1/2	J 1/0	
		POLYLOC / BLUE	BALL	200	4-W25-213P	2-1/2		
		POLYOLEFIN	PLAIN	200	4-W25-513	2-1/2		
		ADVANTAGE TPR / FLAT ³	BALL	220	4-W25-213GF	2-1/2		
		ADVANTAGE HEAT ROUND	SS BALL	220	4-W25-213RTR	2-1/2		
		ADVANTAGE HEAT FLAT	SS BALL	220	4-W25-213RTF	2-1/2		
		ADVANTAGE HEALTH	SS BALL	220	4-W25-213MF	2-1/2		
	1 1/2	PHENOLIC	PLAIN	220	4-W25-121	2-1/2		
		CUSHION RUBBER	DELRIN	150	5-W25-105	2-3/4		
		CONDUCTIVE CUSHION RUBBER	SINTERED	150	5-W25-105C	2-3/4		
		CUSHION RUBBER	BALL	150	5-W25-152	2-3/4		
		CUSHION RUBBER W/ SIDE PLATES	BALL	150	5-W25-452	2-3/4		
		WELDED DISC / BLACK RUBBER	BALL	150	5-W25-113	3		
		WELDED DISC / GREY RUBBER	BALL	150	5-W25-113G	3		
		ADVANTAGE TPR / ROUND¹	BALL	180	5-W25-213GD	3		
		HARD RUBBER	DELRIN	200	5-W25-106	2-3/4		
		HARD RUBBER	BALL	200	5-W25-162	2-3/4		
_	1 1/4	HARD RUBBER W/ SIDE PLATES	BALL	220	5-W25-462	2-3/4		
5	1 1/4	WELDED DISC / POLYURETHANE	BALL	220	5-W25-113P	3	6 1/4	4
•		POLYLOC / GREY ²	BALL	220	5-W25-113G	3		
		POLYLOC / BLUE	BALL	220	5-W25-213P	3		
		POLYOLEFIN	PLAIN	220	5-W25-213F	2		
		POLYOLEFIN	BALL	220	5-W25-513	3		
		ADVANTAGE TPR / FLAT ³	BALL	220	5-W25-314 5-W25-213GF	3		
		ADVANTAGE TPR / FLATS	SS BALL	220	5-W25-213GF	3		
		ADVANTAGE HEAT ROUND	SS BALL	220	5-W25-213RTF	3		
				220				
	4 1/2	ADVANTAGE HEALTH	SS BALL		5-W25-213MF	3		
	1 1/2	PHENOLIC	PLAIN	220	5-W25-121	3		

¹For delrin bearing change wheel code to 314GD. ²For delrin bearing change wheel code to 314G.

W27 Series

Expanding Adapter Stem

Capacity to 220 pounds each

FEATURES

- ✓ Design: heavy gauge cold rolled steel, formed for strenath.
- Finish: bright zinc plating to resist rust and corrosion.
- Swivel Construction: double ball bearing with hardened raceways.
- ✓ Axle: 3/8" diameter bolt with lock nut.

CASTER OPTIONS

- Bright Nickel Plating: to order. add "5" to body of model number. (Example: 5-W275-103)
- ✓ PosiLoc® Brake: all stainless



steel construction. To order, add "PL" to end of model number (not available on

2-1/2" wheel models).

✓ VertiLoc® Brake: to order, add



"VL" to end of model number.

MOUNTING OPTIONS

Rubber bushing expands inside of tubing as hex shaped lower raceway is turned with wrench. Plastic bushing on bottom of stem provides stability for stem inside of tubing for tight, permanent fit.

See chart at right for adapter sizes and matching tube sizes. To order, add adapter number to end of model number (example: 5-W27-105 9).

Threaded stem size (less adapter): 1/2" diameter x 2- 3/4" long.



5-W27-121 9 (shown in photo)

Tubing I.D. **Adapter** (inches) 3/4" 7/8" 11 13 1-1/8" 15 17 B 1-3/16" 1-3/8" 19 C 1-1/2" 19 A 21 1-7/8"

WHEEL OPTIONS



Cushion or

Hard

Rubber



Conductive

Rubber





Cushion or

Hard Rubber

w/Side Plates



TPR Round

and Flat



Heat Flat or

Round





Health

Antimicrobial



Blue Poly, Black

or Grev Rubber









PolyLoc Grey or Blue

Tread Width Wheel Type Bearing Capacity Stem Model Wielshidt Wie	Rubbei		W/Side Plates and Flat	Rouliu	AHUIHICIOD	iai oi Grey Rubbei			
1 1/4	Diameter	Width			(Pounds)	Stem Model Number	Weight (Pounds)	Height	Radius
CUSHION RUBBER W/ SIDE PLATES BALL 120 4-W27-105 2-3/8 WELDED DISC / BLACK RUBBER BALL 150 4-W27-113 2-1/2 WELDED DISC / GREY RUBBER BALL 150 4-W27-113 2-1/2 WELDED DISC / GREY RUBBER BALL 150 4-W27-113G 2-1/2 WELDED DISC / GREY RUBBER DELRIN 180 4-W27-113G 2-1/2 WELDED DISC / POLYURETHANE BALL 180 4-W27-462 2-3/8 ADVANTAGE TPR / ROUND¹ BALL 180 4-W27-213GD 2-1/2 WELDED DISC / POLYURETHANE BALL 200 4-W27-213GD 2-1/2 POLYLOC / BELY BALL 200 4-W27-213G 2-1/2 POLYLOC / BLUE BALL 200 4-W27-213FP 2-1/2 POLYLOC / BLUE BALL 200 4-W27-213FP 2-1/2 ADVANTAGE TPR / FLAT³ BALL 220 4-W27-213GF 2-1/2 ADVANTAGE HEAT ROUND SS BALL 220 4-W27-213MF 2-1/2 ADVANTAGE HEAT ROUND SS BALL 220 4-W27-213MF 2-1/2 ADVANTAGE HEAT FLAT SS BALL 220 4-W27-213MF 2-1/2 ADVANTAGE HEAT ROUND SS BALL 220 4-W27-213MF 2-1/2 ADVANTAGE HEAT ROUND SS BALL 220 4-W27-213MF 2-1/2 ADVANTAGE HEAT ROUND SS BALL 220 4-W27-121 2-1/2 ADVANTAGE HEAT ROUND SS BALL 220 4-W27-13M 3 ADVANTAGE TPR / ROUND¹ BALL 150 5-W27-105 2-3/4 CUSHION RUBBER BALL 150 5-W27-13G 3 ADVANTAGE TPR / ROUND¹ BALL 150 5-W27-13G 3 ADVANTAGE TPR / ROUND¹ BALL 150 5-W27-13G 3 ADVANTAGE TPR / ROUND¹ BALL 220 5-W27-213GF 3 ADVANTAGE TPR / ROUND¹ BALL 220 5-W27-213GF 3 ADVANTAGE TPR / ROUND¹ SS BALL	3	. , .	CUSHION RÜBBER HARD RUBBER HARD RUBBER POLYOLEFIN	BALL DELRIN BALL PLAIN	110 160 160 180	3-W27-152 3-W27-106 3-W27-162 3-W27-521	1-3/4 1-3/4 1-3/4 1-3/4	3 5/8	2 3/4
CUSHION RUBBER W SIDE PLATES BALL 120 4-W27-452 2-3/8 WELDED DISC / GREY RUBBER BALL 150 4-W27-113 2-1/2 HARD RUBBER W SIDE PLATES BALL 150 4-W27-113 2-1/2 HARD RUBBER W SIDE PLATES BALL 180 4-W27-106 2-3/8 ADVANTAGE TPR / ROUND¹ BALL 180 4-W27-213GD 2-1/2 POLYLOC / GREY² POLYLOC / GREY² POLYLOC / GREY² POLYLOC / GREY² POLYLOC / BLUE BALL 200 4-W27-213GD 2-1/2 POLYLOC / BLUE BALL 200 4-W27-213GD 2-1/2 POLYLOC / BLUE BALL 200 4-W27-213F 2-1/2 POLYLOC / BLUE BALL 200 4-W27-121 2-1/2 POLYLOC / BLUE BALL 200 4-W27-121 2-1/2 POLYLOC / BLUE BALL 150 5-W27-105 2-3/4 BALL 150 5-W27-105 2-3/4 BALL 150 5-W27-105 2-3/4 BALL 150 5-W27-105 2-3/4 BALL 150 5-W27-113 3 BALL 150 5-W27-1		1 1/2	PHENOLIC	PLAIN	220	3-W27-121	1-3/4		
CUSHION RUBBER CONDUCTIVE CUSHION RUBBER CUSHION RUBBER CUSHION RUBBER CUSHION RUBBER CUSHION RUBBER SINTERED 150 5-W27-105C 2-3/4 CUSHION RUBBER W/ SIDE PLATES BALL 150 5-W27-152 2-3/4 WELDED DISC / BLACK RUBBER BALL 150 5-W27-452 2-3/4 WELDED DISC / GREY RUBBER BALL 150 5-W27-113 3 WELDED DISC / GREY RUBBER BALL 150 5-W27-113G 3 ADVANTAGE TPR / ROUND¹ BALL 180 5-W27-113G 3 ADVANTAGE TPR / ROUND¹ BALL 180 5-W27-106 2-3/4 HARD RUBBER BALL 200 5-W27-106 2-3/4 HARD RUBBER BALL 200 5-W27-106 2-3/4 WELDED DISC / POLYURETHANE BALL 220 5-W27-462 2-3/4 WELDED DISC / POLYURETHANE BALL 220 5-W27-213P 3 POLYLOC / GREY² BALL 220 5-W27-213P 3 POLYLOC / BLUE BALL 220 5-W27-213P 3 POLYOLEFIN PLAIN 220 5-W27-514 3 POLYOLEFIN BALL 220 5-W27-514 3 ADVANTAGE HEAT ROUND SS BALL 220 5-W27-213RTR 3 ADVANTAGE HEAT ROUND SS BALL 220 5-W27-213RTR 3 ADVANTAGE HEAT FLAT SS BALL 220 5-W27-213RTF 3	4		CUSHION RUBBER W/ SIDE PLATES WELDED DISC / BLACK RUBBER WELDED DISC / GREY RUBBER HARD RUBBER HARD RUBBER W/ SIDE PLATES ADVANTAGE TPR / ROUND¹ WELDED DISC / POLYURETHANE POLYUCC / GREY² POLYUC / BLUE POLYOLEFIN ADVANTAGE TPR / FLAT³ ADVANTAGE HEAT ROUND ADVANTAGE HEAT FLAT	BALL BALL BALL DELRIN BALL BALL BALL BALL BALL BALL BALL SALL S	120 150 150 180 180 200 200 200 200 200 220 220 220 220	4-W27-452 4-W27-113 4-W27-106 4-W27-462 4-W27-213GD 4-W27-213G 4-W27-213F 4-W27-513 4-W27-213GF 4-W27-213FT 4-W27-213RTR 4-W27-213RTF	2-3/8 2-1/2 2-1/2 2-3/8 2-3/8 2-1/2 2-1/2 2-1/2 2-1/2 2-1/2 2-1/2 2-1/2 2-1/2 2-1/2 2-1/2	4 5/8	3 5/16
CONDUCTIVE CUSHION RUBBER SINTERED 150 5-W27-105C 2-3/4 CUSHION RUBBER SALL 150 5-W27-152 2-3/4 CUSHION RUBBER W/ SIDE PLATES BALL 150 5-W27-452 2-3/4 WELDED DISC / BLACK RUBBER BALL 150 5-W27-113 3 WELDED DISC / GREY RUBBER BALL 150 5-W27-113G 3 ADVANTAGE TPR / ROUND BALL 180 5-W27-213GD 3 HARD RUBBER BALL 200 5-W27-106 2-3/4 HARD RUBBER BALL 200 5-W27-106 2-3/4 HARD RUBBER W/ SIDE PLATES BALL 200 5-W27-162 2-3/4 WELDED DISC / POLYURETHANE BALL 220 5-W27-113P 3 POLYLOC / GREY BALL 220 5-W27-213G 3 POLYLOC / BLUE BALL 220 5-W27-213P 3 POLYOLEFIN PLAIN 220 5-W27-514 3 ADVANTAGE TPR / FLAT BALL 220 5-W27-213GF 3 ADVANTAGE HEAT ROUND SS BALL 220 5-W27-213RTR 3 ADVANTAGE HEAT FLAT SS BALL 220 5-W27-213RTF 3		1 1/2	PHENOLIC	PLAIN	220	4-W27-121	2-1/2		
	5		CUSHION RUBBER CONDUCTIVE CUSHION RUBBER CUSHION RUBBER W/ SIDE PLATES WELDED DISC / BLACK RUBBER WELDED DISC / GREY RUBBER ADVANTAGE TPR / ROUND¹ HARD RUBBER HARD RUBBER HARD RUBBER HARD RUBBER W/ SIDE PLATES WELDED DISC / POLYURETHANE POLYLOC / GREY² POLYLOC / BLUE POLYOLEFIN POLYOLEFIN ADVANTAGE TPR / FLAT³ ADVANTAGE HEAT ROUND ADVANTAGE HEAT FLAT	DELRIN SINTERED BALL BALL BALL BALL BALL BALL BALL BAL	150 150 150 150 150 150 150 180 200 220 220 220 220 220 220 220 220 2	5-W27-105 5-W27-105C 5-W27-152 5-W27-452 5-W27-113 5-W27-113G 5-W27-106 5-W27-162 5-W27-162 5-W27-162 5-W27-213G 5-W27-213G 5-W27-213G 5-W27-213F 5-W27-213F 5-W27-213F	2-3/4 2-3/4 2-3/4 3 3 3 2-3/4 2-3/4 2-3/4 3 3 3 3 3 3	5 5/8	4

PLAIN

¹For delrin bearing change wheel code to 314GD. ²For delrin bearing change wheel code to 314G.

PHENOLIC

5-W27-121

W28 Series

Hollow Kingpin

Capacity to 220 pounds each

FEATURES

- ✓ Design: heavy gauge cold rolled steel, formed for strength.
- Finish: bright zinc plating to resist rust and corrosion.
- ✓ Swivel Construction: double ball bearing with hardened raceways.
- ✓ Axle: 3/8" diameter bolt with lock nut.

CASTER OPTIONS

- ✓ Bright Nickel Plating: to order, add "5" to body of model number. (Example: 5-W285-103)
- ✓ PosiLoc® Brake: all stainless



steel construction. To order, add "PL" to end of model number (not available on

2-1/2" wheel models).

✓ VertiLoc® Brake: to order, add



"VL" to end of model number.



5-W28-105C (shown in photo)

MOUNTING OPTIONS

Hollow kingpin casters are designed to accept a 3/8" diameter bolt or other stem type.

WHEEL OPTIONS























Cushion or Hard Rubber

Conductive Rubber

Cushion or Hard Rubber w/Side Plates

TPR Round

Advantage

Heat Flat or Round

Health **Antimicrohial**

Blue Poly, Black or Grey Rubber

Polyolefin

Phenolic PolyLoc Grey or Blue

Rubber		W/Side Plates and Flat	Round	Antimicrob	iai or Grey Rubbei			
Wheel Diameter (Inches)	Tread Width (Inches)	Wheel Type	Bearing	Capacity (Pounds)	Hollow Kingpin Model Number	Approximate Weight (Pounds)	Load Height (Inches)	Swivel Radius (Inches)
3	1 1/4	CUSHION RUBBER CUSHION RUBBER HARD RUBBER HARD RUBBER POLYOLEFIN	DELRIN BALL DELRIN BALL PLAIN	110 110 160 160 180	3-W28-105 3-W28-152 3-W28-106 3-W28-162 3-W28-521	1-3/4 1-3/4 1-3/4 1-3/4 1-3/4	3 5/8	2 3/4
	1 1/2	PHENOLIC	PLAIN	220	3-W28-121	1-3/4		
4	1 1/4	CUSHION RUBBER CUSHION RUBBER W/ SIDE PLATES WELDED DISC / BLACK RUBBER WELDED DISC / GREY RUBBER HARD RUBBER HARD RUBBER W/ SIDE PLATES ADVANTAGE TPR / ROUND¹ WELDED DISC / POLYURETHANE POLYLOC / GREY² POLYLOC / BLUE POLYOLEFIN ADVANTAGE TPR / FLAT³ ADVANTAGE HEAT ROUND ADVANTAGE HEAT FLAT ADVANTAGE HEAT FLAT	DELRIN BALL BALL DELRIN BALL BALL BALL BALL BALL BALL BALL BAL	120 120 150 150 180 180 200 200 200 200 220 220 220 220 220 2	4-W28-105 4-W28-452 4-W28-113 4-W28-106 4-W28-462 4-W28-213GD 4-W28-213G 4-W28-213G 4-W28-213F 4-W28-213F 4-W28-213FT 4-W28-213RTF 4-W28-213MF	2-3/8 2-3/8 2-1/2 2-3/8 2-3/8 2-1/2 2-1/2 2-1/2 2-1/2 2-1/2 2-1/2 2-1/2 2-1/2 2-1/2 2-1/2	4 5/8	3 5/16
	1 1/2	PHENOLIC	PLAIN	220	4-W28-121	2-1/2		
5	1 1/4	CUSHION RUBBER CONDUCTIVE CUSHION RUBBER CUSHION RUBBER W/ SIDE PLATES WELDED DISC / BLACK RUBBER WELDED DISC / GREY RUBBER ADVANTAGE TPR / ROUND¹ HARD RUBBER HARD RUBBER HARD RUBBER HARD RUBBER HARD RUBBER W/ SIDE PLATES WELDED DISC / POLYURETHANE POLYLOC / GREY² POLYLOC / GREY² POLYLOC / BLUE POLYOLEFIN POLYOLEFIN ADVANTAGE TPR / FLAT³ ADVANTAGE HEAT ROUND ADVANTAGE HEAT FLAT ADVANTAGE HEAT FLAT	DELRIN SINTERED BALL BALL BALL BALL BALL BALL BALL BAL	150 150 150 150 150 150 180 200 220 220 220 220 220 220 220 220 2	5-W28-105 5-W28-105C 5-W28-152 5-W28-452 5-W28-113 5-W28-113G 5-W28-106 5-W28-106 5-W28-162 5-W28-113P 5-W28-213G 5-W28-213G 5-W28-213F 5-W28-213F 5-W28-213F 5-W28-213FF 5-W28-213RTF 5-W28-213MF	2-3/4 2-3/4 2-3/4 2-3/4 3 3 2-3/4 2-3/4 2-3/4 3 3 3 3 3 3 3	5 5/8	4
	1 1/2	PHENOLIC	PLAIN	220	5-W28-121	3		

¹For delrin bearing change wheel code to 314GD. ²For delrin bearing change wheel code to 314G.

Swivel & Rigid Top Plate

Capacity to 325 pounds each

FEATURES

- ✓ Finish: bright zinc plating to resist rust and corrosion.
- Design: heavy gauge cold rolled steel, formed for strength.
- ✓ Dust Cap: all swivel models feature dust cap which protects swivel raceway bearings and improves performance.
- ✓ Swivel Construction: double ball bearing with hardened raceways.
- ✓ Axle: 3/8" diameter bolt with lock nut.
- King Pin: 1/2" steel rivet, hydraulically upset.

CASTER OPTIONS

- ✓ Bright Nickel Plating: to order, add "5" to body of model number (Example: 5-305-105). Other finishes available, see page 13.
- ✓ PosiLoc® Brake: all stainless steel construction. To order, add "PL" to end of model number

(not available on 2-1/2" wheel models).





"VL" to end of model number (not available on 2-1/2" wheel models).

Swivel Lock: Locks caster in



trailing position at 180° while wheel spins freely. To order specify "1PSL".

- ✓ Precision Ball Wheel Bearing: Sealed precision ball bearing available for most wheels-consult factory.
- ✓ Swivel Grease Seal: Includes zerk grease fitting in dust cap. To order, add "GS" to end of model number.
- ✓ Thread Guards: See page 94 for thread guard availability.





(shown in photo)

5-30-213GF PLT2 (shown in photo)

MOUNTING OPTIONS

Top Plate Sizes (swivel & rigid): to order, add Plate Mounting Code to end of model number (Example: 5-30-105 PLT 1)

Mounting Code	Top Plate Size	Bolt Hole Spacing	Mounting Bolt Size
PLT 1	2-3/8" x 3-5/8"	1-3/4" x 3"	1/4"
PLT 2	2-3/8" x 3-5/8"	1-3/4" x 3"	5/16"
PLT 3	3-1/8" x 4-1/8"	2-3/8" x 3-7/16"	5/16"
PLT 4	4" x 4"	3" x 3"	3/8"
PLT 5	3-3/4" x 4-1/2"	2-5/8" x 3-5/8 " to 3" x 3"	3/8"
PLT 7	3-1/2" x 3-1/2"	2-5/8" x 2-5/8 "	9/32"

Note: PLT 4 and PLT 5 rigid casters are two piece welded design. Consult factory.

WHEEL OPTIONS



Rubber



Conductive

Rubber



Hard Rubber

w/Side Plates





TPR Round



Heat Flat or

Round



Health

Antimicrobial



Blue Poly, Black

or Grey Rubber











Grey or Blue Resin

Itabboi		W/Oldo Flatoo and Flat			a or arby nabbor				
Wheel Diameter (Inches)	Tread Width (Inches)	Wheel Type	Bearing	Capacity (Pounds)	Swivel Caster Model Number	Rigid Caster Model Number	Approximate Weight (Pounds)	Load Height (Inches)	Swivel Radius (Inches)
		CUSHION RUBBER	DELRIN	140	2-1/2-30-105	2-1/2-31-105	1-11/16		
2 1/2	1 1/4	HARD RUBBER	DELRIN	210	2-1/2-30-106	2-1/2-31-106	1-11/16	3 5/8	2 3/4
		POLYOLEFIN	PLAIN	210	2-1/2-30-513	2-1/2-31-513	1-11/16		
		CUSHION RUBBER	DELRIN	150	3-30-105	3-31-105	1-3/4		
		CUSHION RUBBER	BALL	150	3-30-152	3-31-152	1-3/4		
2	1 1/4	HARD RUBBER	DELRIN	220	3-30-106	3-31-106	1-3/4	11/0	3
3		HARD RUBBER	BALL	220	3-30-162	3-31-162	1-3/4	4 1/8	3
		POLYOLEFIN	PLAIN	250	3-30-521	3-31-521	1-3/4		
	1 1/2	PHENOLIC	PLAIN	300	3-30-121	3-31-121	1-3/4		
		CUSHION RUBBER	DELRIN	160	3-1/2-30-105	3-1/2-31-105	2		
		CUSHION RUBBER W/ SIDE PLATES*	BALL	160	3-1/2-30-103	3-1/2-31-103	2		
2 1/0		WELDED DISC / BLACK RUBBER	BALL	200	3-1/2-30-432	3-1/2-31-113	2-3/16		
3 1/2		WELDED DISC / BLACK ROBBER	BALL	225	3-1/2-30-113G	3-1/2-31-113G	2-3/16		
	1 1/4	ADVANTAGE TPR / ROUND	DELRIN	225	3-1/2-30-113G	3-1/2-31-113G	2-3/16	4 5/8	3 1/4
Continues	1 1/4	ADVANTAGE TPR / ROUND	BALL	225	3-1/2-30-314GD	3-1/2-31-314GD	2-3/16	4 4/0	3 1/4
next page		ADVANTAGE HEAT ROUND	S.S. BALL	225	3-1/2-30-213RTR	3-1/2-31-2130D 3-1/2-31-213RTR	2-3/16		
		ADVANTAGE HEAT ROUND		-	3-1/2-30-213RTF	3-1/2-31-213RTF			
			S.S. BALL	225			2-3/16		
		ADVANTAGE HEALTH	S.S. BALL	225	3-1/2-30-213MF	3-1/2-31-213MF	2-3/16		

11/2	Wheel Diameter (Inches)	Tread Width (Inches)	Wheel Type	Bearing	Capacity (Pounds)	Swivel Caster Model Number	Rigid Caster Model Number	Approximate Weight (Pounds)	Load Height (Inches)	Swivel Radius (Inches)
1.1/4 POLYUCEEN PLAN 250 3-12-30-513 3-12-31-511 3-12-31-51 1-14-6 1-14-6 1-14-6 1-14-6 1-14-6 1-14-6 1-14-6 1-14-6 1-14-6 1-14-6 1-14-6 1-14-6 1-14-6 1-14-6 1-14-6 1-14-6 1-14-6 1-14-6 1-14-6 1-14-6 1-14-6 1-14-6 1-14-6 1-14-6 1-14-6 1-14-6 1-14-6 1-14-6 1-14-6 1-14-6 1-14-6 1-14-6 1-14-6 1-14-6 1-14-6 1-14-6 1-14-6 1-14-6 1-14-6 1-14-6 1-14-6 1-14-6 1-14-6 1-14-6 1-14-6 1-14-6 1-14-6 1-14-6 1-14-6 1-14-6 1-14-6 1-14-6 1-14-6 1-14-6 1-14-6 1-14-6 1-14-6 1-14-6 1-14-6 1-14-6 1-14-6 1-14-6 1-14-6 1-14-6 1-14-6 1-14-6 1-14-6 1-14-6 1-14-6 1-14-6 1-14-6 1-14-6 1-14-6 1-14-6 1-14-6 1-14-6 1-14-6 1-14-6 1-14-6 1-14-6 1-14-6 1-14-6 1-14-6 1-14-6 1-14-6 1-14-6 1-14-6 1-14-6 1-14-6 1-14-6 1-14-6 1-14-6 1-14-6 1-14-6 1-14-6 1-14-6 1-14-6 1-14-6 1-14-6 1-14-6 1-14-6 1-14-6 1-14-6 1-14-6 1-14-6 1-14-6 1-14-6 1-14-6 1-14-6 1-14-6 1-14-6 1-14-6 1-14-6 1-14-6 1-14-6 1-14-6 1-14-6 1-14-6 1-14-6 1-14-6 1-14-6 1-14-6 1-14-6 1-14-6 1-14-6 1-14-6 1-14-6 1-14-6 1-14-6 1-14-6 1-14-6 1-14-6 1-14-6 1-14-6 1-14-6 1-14-6 1-14-6 1-14-6 1-14-6 1-14-6 1-14-6 1-14-6 1-14-6 1-14-6 1-14-6 1-14-6 1-14-6 1-14-6 1-14-6 1-14-6 1-14-6 1-14-6 1-14-6 1-14-6 1-14-6 1-14-6 1-14-6 1-14-6 1-14-6 1-14-6 1-14-6 1-14-6 1-14-6 1-14-6 1-14-6 1-14-6 1-14-6 1-14-6 1-14-6 1-14-6 1-14-6 1-14-6 1-14-6 1-14-6 1-14-6 1-14-6 1-14-6 1-14-6 1-14-6 1-14-6 1-14-6 1-14-6 1-14-6 1-14-6 1-14-6 1-14-6 1-14-6 1-14-6 1-14-6 1-14-6 1-14-6 1-14-6 1-14-6 1-14-6 1-14-6 1-14-6 1-14-6 1-14-6 1-14-6 1-14-6 1-14-6 1-14-6 1-14-6 1-14-6 1-14-6 1-14-6 1-14-6 1-14-6 1-14-6 1-14-6 1-14-6 1-14-6 1-14-6 1-14-6 1-14-6 1-14-6 1-14-6 1-14-6 1-14-6										
1 1/4 H-TEMP RESIN PLAN 250 3-1/2-30-1918 3-1/2-31-1918 2-3/16 4-5/8 3-1/4-31-1919 2-3/16 4-5/8 3-1/4-31-1919 2-3/16 4-5/8 3-1/4-31-1919 2-3/16 4-5/8 3-1/4-31-1919 2-3/16 4-5/8 3-1/4-31-1919 2-3/16 4-5/8 3-1/4-31-1919 2-3/16 4-5/8 3-1/4-31-1919 2-3/16 4-5/8 3-1/4-31-1919 2-3/16 4-5/8 3-1/4-31-1919 2-3/16 4-5/8 3-1/4-31-1919 2-3/16 4-5/8 3-1/4-31-1919 2-3/16 4-5/8 3-1/4-31-1919 2-3/16 4-5/8 3-1/4-31-1919 2-3/16 4-5/8 3-1/4-31-1919 2-3/16 4-5/8 3-1/4-31-1919 2-3/16 4-5/8 3-1/4-31-1919 2-3/16 4-5/8 3-1/4-31-1919 2-3/16 4-5/8 3-1/4-31-1919 2-3/16 4-5/8 3-1/4-31-1919 2-3/16 4-5/8 3-1/4-31-1919 2-3/16 4-5/8 3-1/4-31-1919 2-3/16 4-5/8 3-1/4-31-1919 2-3/16 4-5/8 3-1/4-31-1919 2-3/16 4-5/8 3-1/4-31-1919 2-3/16 4-5/8 3-1/4-31-1919 2-3/16 4-5/8 3-1/4-31-1919 2-3/16 4-5/8 3-1/4-31-1919 2-3/16 4-5/8 3-1/4-31-1919 2-3/16 4-5/8 3-1/4-31-1919 2-3/16 4-5/8 3-1/4-31-1919 2-3/16 4-5/8 3-1/4-31-1919 2-3/16 4-5/8 3-1/4-31-1919 2-3/16 4-5/8 3-1/4-31-1919 2-3/16 4-5/8 3-1/4-31-1919 2-3/16 4-5/8 3-1/4-31-1919 2-3/16 4-5/8 3-1/4-31-1919 2-3/16 4-5/8 3-1/4-31-1919 2-3/16 4-5/8 3-1/4-31-1919 2-3/16 4-5/8 3-1/4-31-1919 2-3/16 4-5/8 3-1/4-31-1919 2-3/16 4-5/8 3-1/4-31-1919 2-3/16 4-5/8 3-1/4-31-1919 2-3/16 4-5/8 3-1/4-31-1919 2-3/16 4-5/8 3-1/4-31-1919 2-3/16 4-5/8 3-1/4-31-1919 3-3/16 3-3/16 3-3/16 3-3/16 3-3/16 3-3/16 3-3/16 3-3/16 3-3/16 3-3/16 3-3/16 3-3/16 3-3/16 3-3/16 3-3/16 3-3/16 3-3/16 3-3/16 3-3/16 3-3/16 3-3/16 3-3/16 3-3/16 3-3/16 3-3/16 3-3/16 3-3/16 3-3/16 3-3/16 3-3/16 3-3/16 3-3/16 3-3/16 3-3/16 3-3/16 3-3/16 3-3/16 3-3/16 3-3/16 3-3/16 3-3/16 3-3/16 3-3/16 3-3/16 3-3/16 3-3/16 3-3/16 3-3/16 3-3/16 3-3/16 3-3/16 3-3/16 3-3/16 3-3/16 3-3/1										
11/4	3 1/2									
## ADMATIGE TRY / FLAT DELRIN 250 3-1/2-30-2136 3-1/2-31-2136 2-3/16 2-3/16 2-3/16 2-3/16 2-3/16 2-3/16 2-3/16 2-3/16 2-3/16 2-3/16 2-3/16 2-3/16 2-3/16 2-3/16 2-3/16 2-3/16 2-3/16 2-3/16 2-3/16 2-3/16 2-3/16 2-3/16 2-3/16 2-3/16 2-3/16 2-3/16 2-3/16 2-3/16 2-3/16 2-3/16 2-3/16 2-3/16 2-3/16 2-3/16 2-3/16 2-3/16 2-3/16 2-3/16 2-3/16 2-3/16 2-3/16 2-3/16 2-3/16 2-3/16 2-3/16 2-3/16 2-3/16 2-3/16 2-3/16 2-3/16 2-3/16 2-3/16 2-3/16 2-3/16 2-3/16 2-3/16 2-3/16 2-3/16 2-3/16 2-3/16 2-3/16 2-3/16 2-3/16 2-3/16 2-3/16 2-3/16 2-3/16 2-3/16 2-3/16 2-3/16 2-3/16 2-3/16 2-3/16 2-3/16 2-3/16 2-3/16 2-3/16 2-3/16 2-3/16 2-3/16 2-3/16 2-3/16 2-3/16 2-3/16 2-3/16 2-3/16 2-3/16 2-3/16 2-3/16 2-3/16 2-3/16 2-3/16 2-3/16 2-3/16 2-3/16 2-3/16 2-3/16 2-3/16 2-3/16 2-3/16 2-3/16 2-3/16 2-3/16 2-3/16 2-3/16 2-3/16 2-3/16 2-3/16 2-3/16 2-3/16 2-3/16 2-3/16 2-3/16 2-3/16 2-3/16 2-3/16 2-3/16 2-3/16 2-3/16 2-3/16 2-3/16 2-3/16 2-3/16 2-3/16 2-3/16 2-3/16 2-3/16 2-3/16 2-3/16 2-3/16 2-3/16 2-3/16 2-3/16 2-3/16 2-3/16 2-3/16 2-3/16 2-3/16 2-3/16 2-3/16 2-3/16 2-3/16 2-3/16 2-3/16 2-3/16 2-3/16 2-3/16 2-3/16 2-3/16 2-3/16 2-3/16 2-3/16 2-3/16 2-3/16 2-3/16 2-3/16 2-3/16 2-3/16 2-3/16 2-3/16 2-3/16 2-3/16 2-3/16 2-3/16 2-3/16 2-3/16 2-3/16 2-3/16 2-3/16 2-3/16 2-3/16 2-3/16 2-3/16 2-3/16 2-3/16 2-3/16 2-3/16 2-3/16 2-3/16 2-3/16 2-3/16 2-3/16 2-3/16 2-3/16 2-3/16 2-3/16 2-3/16 2-3/16 2-3/16 2-3/16 2-3/16 2-3/16 2-3/16 2-3/16 2-3/16 2-3/16 2-3/16 2-3/16 2-3/16 2-3/16 2-3/16 2-3/16 2-3/16 2-3/16 2-3/16 2-3/16 2-3/16 2-3/16 2-3/16 2-3/16 2-3/16 2-3/16 2-3/16 2-3/16 2-3/16 2-3/16 2-3/16 2-3/16 2-3/16 2-3										
ADMATIAGE TRY / FLAT BALL 250 3-1/2-30-2136F 3-1/2-31-2136F 2-3/16 POLYLOC / GNEY DELRIN 250 3-1/2-30-2136 3-1/2-31-2136 2-3/16 SOLY		1 1/4							4 5/8	3 1/4
POLYLOC / GREY BALL 250 3-1/2-30-2136 3-1/2-31-2136 2-3/16 POLYLOC / GREY BALL 250 3-1/2-30-3146 3-1/2-31-2136 2-3/16 POLYLOC / GREY BALL 250 3-1/2-30-2139 3-1/2-31-2139 2-3/16 POLYLOC / GREY BALL 250 3-3/1-30-2139 3-1/2-31-2139 2-3/16 POLYLOC / GREY / GREY BALL 250 4-30-1136 4-31-1136 2-1/2 POLYLOC / GREY / GREY BALL 250 4-30-1136 4-31-1136 2-1/2 POLYLOC / GREY BALL 250 4-30-1136 4-31-1136 2-1/2 POLYLOC / GREY DELRIN 250 4-30-1136 4-31-1366 2-1/2 POLYLOC / GREY DELRIN 250 4-30-1136 4-31-1366 2-1/2 POLYLOC / GREY DELRIN 250 4-30-1136 4-31-1366 2-1/2 POLYLOC / GREY DELRIN 250 4-30-1136 4-31-1386 2-1/2 POLYLOC / GREY DELRIN 250 4-30-1136 4-31-1386 2-1/2 POLYLOC / GREY DELRIN 250 4-30-1136 4-31-1387 2-1/2 POLYLOC / GREY DELRIN 250 4-30-1136 4-31-1318 2-1/2 POLYLOC / GREY DELRIN 250 4-30-1136 4-31-1318 2-1/2 POLYLOC / GREY DELRIN 250 4-30-1136 4-31-13180 3-1/2 POLYLOC / GREY DELRIN 250 4-30-1136 4-31-13136 3-1/2 P										
POLYLOC / GREY DELINN 250 3.1/2-30-3146 3.1/2-31-3146 2-3/16										
POLYLOC / BLUE	page									
CUSHON RUBBER W. SIDE PLATES* BALL 170 4-39-452" 4-31-131 2-1/2 2-3/8 WELDED DISC / SHEY RUBBER BALL 200 4-30-1136 4-31-1136 2-1/2 2-3/8 WELDED DISC / SHEY RUBBER BALL 200 4-30-1136 4-31-1166 2-3/8 4-31-166 2-3/8 4-31-166 2-3/8 4-31-166 2-3/8 4-31-166 2-3/8 4-31-166 2-3/8 4-31-166 2-3/8 4-31-166 2-3/8 4-31-166 2-3/8 4-31-166 2-3/8 4-31-166 2-3/8 4-31-166 2-3/8 4-31-166 2-3/8 4-31-166 2-3/8 4-31-166 2-3/8 4-31-166 2-3/8 4-31-166 2-3/8 4-31-166 2-3/8 4-31-166 2-3/8 4-31-166 2-3/8 4-31-166 2-3/8 4-31-166 2-3/8 4-31-166 2-3/8 4-31-166 2-3/8 4-31-166 2-3/8 4-31-166 2-3/8 4-31-166 2-3/8 4-31-166 2-3/8 4-31-166 2-3/8 4-31-166 2-3/8 4-31-166 2-3/8 4-31-166 2-3/8 4-31-166 2-3/8 4-31-166 2-3/8 4-31-166 2-3/8 4-31-166 2-3/8 4-31-166 2-3/8 4-31-166 2-3/8 4-31-166 2-3/8 4-31-166 2-3/8 4-31-166 2-3/8 4-31-166 2-3/8 4-31-166 2-3/8 4-31-166 2-3/8 4-31-166 2-3/8 4-31-166 2-3/8 4-31-166 2-3/8 4-31-166 2-3/8 4-31-166 2-3/8 4-31-166 2-3/8 4-31-166 2-3/8 4-31-166 2-3/8 4-31-166 2-3/8 4-31-166 2-3/8 4-31-166 2-3/8 4-31-166 2-3/8 4-31-166 2-3/8 4-31-166 2-3/8 4-31-166 2-3/8 4-31-166 2-3/8 4-31-166 2-3/8 4-31-166 2-3/8 4-31-166 2-3/8 4-31-166 2-3/8 4-31-166 2-3/8 4-31-166 2-3/8 4-31-166 2-3/8 4-31-166 2-3/8 4-31-166 2-3/8 4-31-166 2-3/8 4-31-166 2-3/8 4-31-166 2-3/8 4-31-166 2-3/8 4-31-166 2-3/8 4-31-166 2-3/8 4-31-166 2-3/8 4-31-166 2-3/8 4-31-166 2-3/8 4-31-166 2-3/8 4-31-166 2-3/8 4-31-166 2-3/8 4-31-166 2-3/8 4-31-166 2-3/8 4-31-166 2-3/8 4-31-166 2-3/8 4-31-166 2-3/8 4-31-166 2-3/8 4-31-166 2-3/8 4-31-166 2-3/8 4-31-166 2-3/8 4-31-166 2-3/8 4-31-166 2-3/8 4-31-166 2-3/8 4-31-166 2-3/8 4-31-166 2-3/8 4-31-166 2-3/8 4						3-1/2-30-213P	3-1/2-31-213P			
CUSHON RUBBER W. SIDE PLATES* BALL 170 4-39-452" 4-31-131 2-1/2 2-3/8 WELDED DISC / SHEY RUBBER BALL 200 4-30-1136 4-31-1136 2-1/2 2-3/8 WELDED DISC / SHEY RUBBER BALL 200 4-30-1136 4-31-1166 2-3/8 4-31-166 2-3/8 4-31-166 2-3/8 4-31-166 2-3/8 4-31-166 2-3/8 4-31-166 2-3/8 4-31-166 2-3/8 4-31-166 2-3/8 4-31-166 2-3/8 4-31-166 2-3/8 4-31-166 2-3/8 4-31-166 2-3/8 4-31-166 2-3/8 4-31-166 2-3/8 4-31-166 2-3/8 4-31-166 2-3/8 4-31-166 2-3/8 4-31-166 2-3/8 4-31-166 2-3/8 4-31-166 2-3/8 4-31-166 2-3/8 4-31-166 2-3/8 4-31-166 2-3/8 4-31-166 2-3/8 4-31-166 2-3/8 4-31-166 2-3/8 4-31-166 2-3/8 4-31-166 2-3/8 4-31-166 2-3/8 4-31-166 2-3/8 4-31-166 2-3/8 4-31-166 2-3/8 4-31-166 2-3/8 4-31-166 2-3/8 4-31-166 2-3/8 4-31-166 2-3/8 4-31-166 2-3/8 4-31-166 2-3/8 4-31-166 2-3/8 4-31-166 2-3/8 4-31-166 2-3/8 4-31-166 2-3/8 4-31-166 2-3/8 4-31-166 2-3/8 4-31-166 2-3/8 4-31-166 2-3/8 4-31-166 2-3/8 4-31-166 2-3/8 4-31-166 2-3/8 4-31-166 2-3/8 4-31-166 2-3/8 4-31-166 2-3/8 4-31-166 2-3/8 4-31-166 2-3/8 4-31-166 2-3/8 4-31-166 2-3/8 4-31-166 2-3/8 4-31-166 2-3/8 4-31-166 2-3/8 4-31-166 2-3/8 4-31-166 2-3/8 4-31-166 2-3/8 4-31-166 2-3/8 4-31-166 2-3/8 4-31-166 2-3/8 4-31-166 2-3/8 4-31-166 2-3/8 4-31-166 2-3/8 4-31-166 2-3/8 4-31-166 2-3/8 4-31-166 2-3/8 4-31-166 2-3/8 4-31-166 2-3/8 4-31-166 2-3/8 4-31-166 2-3/8 4-31-166 2-3/8 4-31-166 2-3/8 4-31-166 2-3/8 4-31-166 2-3/8 4-31-166 2-3/8 4-31-166 2-3/8 4-31-166 2-3/8 4-31-166 2-3/8 4-31-166 2-3/8 4-31-166 2-3/8 4-31-166 2-3/8 4-31-166 2-3/8 4-31-166 2-3/8 4-31-166 2-3/8 4-31-166 2-3/8 4-31-166 2-3/8 4-31-166 2-3/8 4-31-166 2-3/8 4-31-166 2-3/8 4-31-166 2-3/8 4-31-166 2-3/8 4			CHCHION DUDDED	DELDIN	170	4.00.405	4 04 405	0.0/0	ı	ı
### WELDED DISC / RECK RUBBER BALL 200 4-30-113 4-33-113 2-1/2 WELDED DISC / GREY RUBBER BALL 200 4-30-106 4-31-106 2-3/8 HAND RUBBER WELDED DISC / GREY RUBBER BALL 250 4-30-106 4-31-106 2-3/8 ADWANTAGE PRY ROUND DERIN 250 4-30-106 4-31-106 2-3/8 ADWANTAGE PRY ROUND BALL 250 4-30-108 4-31-3146 2-2-3/8 ADWANTAGE PRY ROUND BALL 250 4-30-1380 4-31-3148 2-1/2 PART ADWANTAGE PRY ROUND BALL 250 4-30-1380 4-31-3148 2-1/2 PART ADWANTAGE PRY ROUND BALL 275 4-30-2138 4-31-3138 2-1/2 PART ADWANTAGE PRY ROUND BALL 275 4-30-2138 4-31-3138 2-1/2 PART ADWANTAGE PRY FLAT DELRIN 300 4-30-3146 4-31-3146 2-1/2 PART ADWANTAGE PRY FLAT DELRIN 300 4-30-3146 4-31-3134 6-2-1/2 PART ADWANTAGE PRY FLAT DELRIN 300 4-30-3146 4-31-31-316 2-1/2 PART ADWANTAGE PRY FLAT BALL 300 4-30-2158 4-31-2138 2-1/2 PART ADWANTAGE HEAT ROUND S.S. BALL 300 4-30-2158 4-31-2138 2-1/2 PART ADWANTAGE HEAT ROUND S.S. BALL 300 4-30-2158 4-31-2138 2-1/2 PART ADWANTAGE HEAT ROUND S.S. BALL 300 4-30-2158 4-31-2138 2-1/2 PART ADWANTAGE HEAT ROUND S.S. BALL 300 4-30-2158 4-31-2138 2-1/2 PART ADWANTAGE HEAT ROUND S.S. BALL 300 4-30-2158 4-31-2138 2-1/2 PART ADWANTAGE HEAT ROUND S.S. BALL 300 4-30-2158 4-31-2138 2-1/2 PART ADWANTAGE HEAT ROUND S.S. BALL 300 4-30-2158 4-31-105 2-1/2 PART ADWANTAGE HEAT ROUND S.S. BALL 300 4-30-2158 4-31-105 2-1/2 PART ADWANTAGE HEAT ROUND S.S. BALL 300 4-30-2158 4-31-105 2-1/2 PART ADWANTAGE HEAT ROUND S.S. BALL 300 4-30-2158 4-31-105 2-1/2 PART ADWANTAGE HEAT ROUND S.S. BALL 300 4-30-2158 4-31-105 2-1/2 PART ADWANTAGE HEAT ROUND S.S. BALL 300 4-30-2158 4-31-105 2-1/2 PART ADWANTAGE HEAT ROUND S.S. BALL 300 5-30-136 5-31-136 3-31-105 2-2/4 PART ADWANTAGE HEAT ROUND S.S. BALL 300 5-30-136 5-31-136 3-31-105 2-2/4 PART ADWANTAGE HEAT ROUND S.S. BALL 300 5-30-136 5-31-136 3-31-105 2-2/4 PART ADWANTAGE HEAT ROUND S.S. BALL 300 5-30-2138 5-31-136 3-31-106 3-3/4 PART ADWANTAGE HEAT ROUND S.S. BALL 300 5-30-2138 5-31-131 3-3-14 PART ADWANTAGE HEAT ROUND S.S. BALL 300 5-30-2138 5-31-131 3-3-14 PART ADWANTAGE HEAT ROUND S.S. BALL 300 5-30-2138 5			CUSHION DUBBED W/ SIDE DI ATEC*							
### ABAD RUBBER W SIDE PLATES** HARD RUBBER W SIDE PLATES** HARD RUBBER W SIDE PLATES** BALL 250 4 4-30-166 4-31-106 2-2/8 HARD RUBBER W SIDE PLATES** BALL 250 4-30-6420 4-33-1462 2-2/8 ADWARTAGE TPR / ROUND BALL 250 4-30-6140 4-31-31346D 2-2/12 ADWARTAGE TPR / ROUND BALL 250 4-30-2136D 4-31-2136D 2-1/12 ##################################										
### HAND RUBBER W SIDE PLATES*										
### HADD RUBBER W SIDE PLATES* ### ADWANTAGE TPR / ROUND ### ADWANTAGE TPR / RAUND ### ADWANTAGE										
### ADAMTAGE TRP / ROUND WELDED DISC / POLYUNETHANE BALL 275 4-30-2136 4-31-2136 2-1/2 POLYLOC / GREY DELRIN 275 4-30-2136 4-31-2136 2-1/2 POLYLOC / GREY DELRIN 275 4-30-2136 4-31-2136 2-1/2 POLYLOC / BLUE BALL 275 4-30-2136 4-31-2136 2-1/2 POLYLOC / BLUE BALL 275 4-30-2139 4-31-2139 2-1/2 POLYLOC / BLUE BALL 275 4-30-2139 4-31-2139 2-1/2 ADAMTAGE TRP / FLAT BALL 300 4-30-2136 4-31-2136 2-1/2 ADAMTAGE TRP / FLAT BALL 300 4-30-2136 4-31-2136 2-1/2 ADAMTAGE HEAT FLAT BALL 300 4-30-2136 4-31-2136 2-1/2 ADAMTAGE HEAT FLAT S.S. BALL 300 4-30-2136 4-31-2136 2-1/2 ADAMTAGE HEAT FLAT S.S. BALL 300 4-30-2136 4-31-2136 2-1/2 ADAMTAGE HEAT FLAT S.S. BALL 300 4-30-2136 4-31-2136 2-1/2 ADAMTAGE HEAT FLAT S.S. BALL 300 4-30-2136 4-31-2136 2-1/2 ADAMTAGE HEAT FLAT S.S. BALL 300 4-30-2136 4-31-2136 2-1/2 PHENOLIC PLAIN 300 4-30-316 5-31-105 2-2/4 PLAIN 300 5-30-105 5-31-105 2-3/4 PLAIN 300 4-30-316 5-31-105 2-3/4 PLAIN 300 4-30-316 5-31-105 2-3/4 PLAIN 300 4-30-316 5-31-105 2-3/4 PLAIN 300 5-30-316 5-31-3136 3-3-1136 3-3-1136 3-3-1136 3-3-1136 3-3-1136 3-3-1136 3-3-1136 3-3-1136 3-3-1136 3-3-1136 3-3-1136 3-3-1136 3-3-1136 3-3-1136 3-3-1136 3-3-1136 3-3-1136 3-3-1136 3-3-1136 3-3-1136 3-3-1136 3-3-1136 3-3-1136 3-3-1136 3-3-1136 3-3-1136 3-3-1136 3-3-1136 3-3-1136 3-3-1136 3-3-1136 3-3-1136 3-3-1136 3-3-1136 3-3-1136 3-3-1136 3-3-1136 3-3-1136 3-3-1136 3-3-1136 3-3-1136 3-3-1136 3-3-1136 3-3-1136 3-3-1136 3-3-1136 3-3-1136 3-3-1136 3-3-1136 3-3-1136 3-3-1136 3-3-1136 3-3-1136 3-3-1136 3-3-1136 3-3-1136 3-3-1136 3-3-1136 3-3-1136 3-3-1136 3-3-1136 3-3-1136 3-3-1136 3-3-1136 3-3-1136 3-3-1136 3-3-1136 3-3-1136 3-3-1136 3-3-1136 3-3-1136 3-3-1136 3-3-1136 3-3-1136 3-3-1136 3-3-1136 3-3-1136 3-3-1136 3-3-1136 3-3-1136 3-3-1136 3-3-1136 3-3-1136 3-3-1136 3-3-1136 3-3			HARD RUBBER W/ SIDE PLATES*	BALL		4-30-462*	4-31-462*			
11/4 WELDED DISC / POLYURETHANE BALL 275 4-30-213G 4-31-113P 2-1/2 POLYUCO / GREY BALL 275 4-30-213G 4-31-213G 2-1/2 POLYUCO / GREY BALL 275 4-30-314G 4-31-213G 2-1/2 POLYUCO / GREY POLYUCO / GREY BALL 275 4-30-314G 4-31-213G 2-1/2 2-1/2 POLYUCE PO										
## 11/4 POLYLOC / GREY BALL 275 4-30-213G 4-31-213G 2-1/2 5 1/8 3 1/2										
## POLYTOC / GREY DELRIN 275 4-39.24.35 4.31.3448 2-17.2 POLYTOC / SILIE POLYTOC / GREY DELRIN 275 4-39.2138 4.31.3148 2-17.2 POLYTOC / SILIE POLYTOC / SI		1 1/4								
POLYLOC File Polythoc File	4	. , .							5 1/8	3 1/2
POLYOLERN PLAIN 275 4-30-513 4-31-513 2-1/2 ADVANTAGE TPR / FLAT DELRIN 300 4-30-3146F 4-31-3146F 2-1/2 ADVANTAGE HEAT ROUND S.S. BALL 300 4-30-2136F 4-31-2136F 2-1/2 ADVANTAGE HEAT ROUND S.S. BALL 300 4-30-2138TF 4-31-213RTF 2-1/2 ADVANTAGE HEAT FLAT S.S. BALL 300 4-30-2138TF 4-31-213RTF 2-1/2 ADVANTAGE HEAT FLAT S.S. BALL 300 4-30-2138TF 4-31-213RTF 2-1/2 ADVANTAGE HEAT FLAT S.S. BALL 300 4-30-213RTF 4-31-213RTF 2-1/2 ADVANTAGE HEAT FLAT S.S. BALL 300 4-30-213TT 4-31-121 2-1/2 ADVANTAGE HEAT FLAT S.S. BALL 300 4-30-213TT 4-31-121 2-1/2 ADVANTAGE HEAT FLAT S.S. BALL 300 4-30-521TT 4-31-521TT 2-1/2 ADVANTAGE TPR / ROUND PLAIN 300 4-30-521TT 4-31-521TT 2-1/2 ADVANTAGE TPR / ROUND PLAIN 300 4-30-521TT 4-31-521TT 2-1/2 ADVANTAGE TPR / ROUND PLAIN 300 5-30-105C 5-31-105C 2-3/4 ADVANTAGE TPR / ROUND PLAIN 200 5-30-105C 5-31-105C 2-3/4 ADVANTAGE TPR / ROUND PLAIN 250 5-30-313G 5-31-13G 3 ADVANTAGE TPR / ROUND PLAIN 250 5-30-314G 5-31-314G 3 ADVANTAGE TPR / ROUND PLAIN 280 5-30-106 5-31-106 2-3/4 ADVANTAGE TPR / ROUND PLAIN 280 5-30-106 5-31-106 2-3/4 ADVANTAGE TPR / ROUND PLAIN 280 5-30-106 5-31-106 2-3/4 ADVANTAGE TPR / ROUND PLAIN 280 5-30-106 5-31-136 3 ADVANTAGE HEAT ROUND PLAIN 300 5-30-313 5-31-316 3 ADVANTAGE HEAT ROUND PLAIN 300 5-30-313 5-31-313 3 ADVANTAGE HEAT ROUND PLAIN 300 5-30-213MF 5-31-213MF 3 ADVANTAGE HEAT ROUND PLAIN 300 6-30-105C 6-31-105C 3-1/8 ADVANTAGE HEAT ROUND PLAIN 300 6	-									
ADVANTAGE TRP / FLAT BALL 300 4-30-3146F 4-31-3146F 2-1/2 ADVANTAGE HEAT ROUND S.S. BALL 300 4-30-2138TR 4-31-2138TR 2-1/2 ADVANTAGE HEAT RAT S.S. BALL 300 4-30-2138TR 4-31-2138TR 2-1/2 ADVANTAGE HEAT FLAT S.S. BALL 300 4-30-2138TR 4-31-2138TR 2-1/2 ADVANTAGE HEAT FLAT S.S. BALL 300 4-30-2138TR 4-31-2138TR 2-1/2 ADVANTAGE HEAT FLAT S.S. BALL 300 4-30-2138TR 4-31-2138TR 2-1/2 ADVANTAGE HEAT FLAT S.S. BALL 300 4-30-2138TF 4-31-213MF 2-1/2 ADVANTAGE HEAT FLAT S.S. BALL 300 4-30-213TF 4-31-213MF 2-1/2 ADVANTAGE HEAT FLAT S.S. BALL 300 4-30-213TF 4-31-213MF 2-1/2 ADVANTAGE HEAT FLAT S.S. BALL 200 5-30-105C 5-31-105C 2-3/4 ADVANTAGE FTP/ ROUND BALL 200 5-30-105C 5-31-105C 2-3/4 ADVANTAGE FTP/ ROUND BALL 200 5-30-313C 5-31-13S 3-31-13S 3-31-13S ADVANTAGE FTP/ ROUND BALL 250 5-30-3146D 5-31-316G 3-34-48 ADVANTAGE FTP/ ROUND BALL 280 5-30-105C 5-31-106C 2-3/4 ADVANTAGE FTP/ ROUND BALL 280 5-30-105C 5-31-136C 3-3/4 ADVANTAGE FTP/ ROUND BALL 300 5-30-136C 5-31-136C 3-3/4 ADVANTAGE FTP/ FLAT BALL 325 5-30-3146F 5-31-3146F 3-31-3146F										
ADMANTAGE HEAF ROUND S.S. BALL 300 4-30-2136F 4-31-2136F 2-1/2 ADMANTAGE HEAF RUND S.S. BALL 300 4-30-213RTF 4-31-213RTF 2-1/2 ADMANTAGE HEAF RLAT S.S. BALL 300 4-30-213RTF 4-31-213RTF 2-1/2 ADMANTAGE HEAF RLAT S.S. BALL 300 4-30-213RTF 4-31-213RTF 2-1/2 ADMANTAGE HEAF RLAT S.S. BALL 300 4-30-213RTF 4-31-213RTF 2-1/2 ADMANTAGE HEAF RLAT S.S. BALL 300 4-30-213RTF 4-31-213RTF 2-1/2 ADMANTAGE HEAF RLAT S.S. BALL 300 4-30-214T 4-31-521HT 2-1/2 ADMANTAGE TEAF RLAT S.S. BALL 300 5-30-105 5-31-105 2-3/4 ADMANTAGE TEAF RLAT S.S. BALL 200 5-30-105 5-31-105 2-3/4 ADMANTAGE TEAF RLAT S.S. BALL 200 5-30-105 5-31-132 2-3/4 ADMANTAGE TEAF RLAT S.S. BALL 200 5-30-136 5-31-133 3 ADMANTAGE TEAF ROUND BALL 200 5-30-136 5-31-133 3 ADMANTAGE TEAF ROUND BALL 200 5-30-136 5-31-133 3 ADMANTAGE TEAF ROUND BALL 250 5-30-314G 5-31-136 3 ADMANTAGE TEAF ROUND BALL 250 5-30-136 5-31-136 2-3/4 ADMANTAGE TEAF ROUND BALL 280 5-30-162 5-31-162 2-3/4 ADMANTAGE TEAF ROUND BALL 280 5-30-162 5-31-162 2-3/4 ADMANTAGE TEAF ROUND BALL 280 5-30-162 5-31-162 2-3/4 ADMANTAGE TEAF ROUND BALL 280 5-30-162 5-31-133 3 ADMANTAGE HEAT RLAT S.S. BALL 300 5-30-3136 5-31-1336 3 ADMANTAGE HEAT RLAT S.S. BALL 300 5-30-313F 5-31-3136 3 ADMANTAGE HEAT RLAT S.S. BALL 300 5-30-213RT 5-31-213RT 3 ADMANTAGE HEAT RLAT S.S. BALL 300 5-30-213RT 5-31-213RT 3 ADMANTAGE HEAT RLAT S.S. BALL 300 5-30-213RT 5-31-213RT 3 ADMANTAGE HEAT RLAT S.S. BALL 300 5-30-213RT 5-31-213RT 3 ADMANTAGE HEAT RLAT S.S. BALL 300 5-30-213RT 5-31-213RT 3 ADMANTAGE HEAT RLAT S.S. BALL 300 6-30-136 6-31-136 3-3/4 ADMANTAGE TEAF RAD MEBER BALL 250 6-30-106 6-31-136 3-3/4 ADMANTAGE TEAF ROUND BALL 300 6-30-136 6-31-133 3-3/4 ADMANTAGE TEAF ROUND BALL 300										
ADMANTAGE HEAT ROUND S.S. BALL 300 4-30-213RTR 4-31-213RTR 2-1/2 ADMANTAGE HEAT S.S. BALL 300 4-30-213MF 4-31-213MF 2-1/2 2-1/2 1/2 PHENDLIC PLAIN 300 4-30-213MF 4-31-213MF 2-1/2 2-1/2										
ADVANTAGE HEALTH S.S. BALL 300 4-30-213MF 4-31-213MF 2-1/2										
1 1/2 PHENOLIC PLAIN 300 4-30-121 4-31-121 2-1/2			ADVANTAGE HEAT FLAT		300	4-30-213RTF	4-31-213RTF			
CUSHION RUBBER CONDUCTIVE										
CUSHION RUBBER CONDUCTIVE CUSHION RUBBER CONDUCTIVE CUSHION RUBBER CONDUCTIVE CUSHION RUBBER SAIL 200 5-30-152 5-31-152 2-3/4		1 1/2								
CONDUCTIVE CUSHION RUBBER SINTERED 200 5-30-105C 5-31-105C 2-3/4 CUSHION RUBBER SALL 200 5-30-152 5-31-152 2-3/4 CUSHION RUBBER SALL 200 5-30-131 5-31-113 3 3 WELDED DISC / GREY RUBBER BALL 200 5-30-113 5-31-113 3 3 WELDED DISC / GREY RUBBER BALL 200 5-30-113 5-31-113 3 3 WELDED DISC / GREY RUBBER BALL 200 5-30-1136 5-31-1136 3 3 ADVANTAGE TPR / ROUND DELRIN 250 5-30-2136D 5-31-2136D 3 ABOVANTAGE TPR / ROUND BALL 250 5-30-2136D 5-31-2136D 3 ABOVANTAGE TPR / ROUND DELRIN 280 5-30-162 5-31-162 2-3/4 ABOVANTAGE TPR / ROUND BALL 280 5-30-162 5-31-162 2-3/4 ABOVANTAGE TPR / ROUND BALL 280 5-30-162 5-31-162 2-3/4 ABOVANTAGE HEAT ROUND BALL 300 5-30-2136 5-31-133 3 3 ABOVANTAGE HEAT RUND S.S. BALL 300 5-30-2136 5-31-2136 3 ABOVANTAGE HEAT RUND S.S. BALL 300 5-30-2138T 5-31-2138T 3 ADVANTAGE HEAT RAT S.S. BALL 300 5-30-2138T 5-31-2138T 3 ADVANTAGE TPR / FLAT BALL 300 5-30-2138T 5-31-2138T 3 ADVANTAGE TPR / FLAT BALL 300 5-30-2138T 5-31-2138T 3 ADVANTAGE TPR / FLAT BALL 325 5-30-3146F 5-31-2138T 3 ADVANTAGE TPR / FLAT BALL 325 5-30-2136F 5-31-2138T 3 ADVANTAGE TPR / FLAT BALL 325 5-30-2136F 5-31-2138T 3 ADVANTAGE TPR / FLAT BALL 325 5-30-2136F 5-31-2138T 3 ADVANTAGE TPR / FLAT BALL 325 5-30-2136F 5-31-2138T 3 ADVANTAGE TPR / FLAT BALL 325 5-30-2136F 5-31-2136F 3 ADVANTAGE TPR / FLAT BALL 325 5-30-2136F 5-31-2136F 3 ADVANTAGE TPR / FLAT BALL 325 5-30-2136F 5-31-2136F 3 ADVANTAGE TPR / FLAT BALL 326 6-30-136 6-31-136 3 ADVANTAGE TPR / FLAT BALL 326 6-30-136 6-31-136 3 ADVANTAGE TPR / ROUND BALL 300 6-30-166 6-31-106 3-1/8 ADVANTAGE TPR / ROUND DEIRIN 300 6-30-166 6-31-106 3-1/8 ADVANTAGE TPR / ROUND DEIRIN 300 6-30-1360 6-31-1316 3-3/4 ADVANTAGE TPR / ROUND		1 -/2	HI-TEMP RESIN	PLAIN	300	4-30-521HT	4-31-521HT	2-1/2		
CONDUCTIVE CUSHION RUBBER SINTERED 200 5-30-105C 5-31-105C 2-3/4 CUSHION RUBBER SALL 200 5-30-152 5-31-152 2-3/4 CUSHION RUBBER SALL 200 5-30-131 5-31-113 3 3 WELDED DISC / GREY RUBBER BALL 200 5-30-113 5-31-113 3 3 WELDED DISC / GREY RUBBER BALL 200 5-30-113 5-31-113 3 3 WELDED DISC / GREY RUBBER BALL 200 5-30-1136 5-31-1136 3 3 ADVANTAGE TPR / ROUND DELRIN 250 5-30-2136D 5-31-2136D 3 ABOVANTAGE TPR / ROUND BALL 250 5-30-2136D 5-31-2136D 3 ABOVANTAGE TPR / ROUND DELRIN 280 5-30-162 5-31-162 2-3/4 ABOVANTAGE TPR / ROUND BALL 280 5-30-162 5-31-162 2-3/4 ABOVANTAGE TPR / ROUND BALL 280 5-30-162 5-31-162 2-3/4 ABOVANTAGE HEAT ROUND BALL 300 5-30-2136 5-31-133 3 3 ABOVANTAGE HEAT RUND S.S. BALL 300 5-30-2136 5-31-2136 3 ABOVANTAGE HEAT RUND S.S. BALL 300 5-30-2138T 5-31-2138T 3 ADVANTAGE HEAT RAT S.S. BALL 300 5-30-2138T 5-31-2138T 3 ADVANTAGE TPR / FLAT BALL 300 5-30-2138T 5-31-2138T 3 ADVANTAGE TPR / FLAT BALL 300 5-30-2138T 5-31-2138T 3 ADVANTAGE TPR / FLAT BALL 325 5-30-3146F 5-31-2138T 3 ADVANTAGE TPR / FLAT BALL 325 5-30-2136F 5-31-2138T 3 ADVANTAGE TPR / FLAT BALL 325 5-30-2136F 5-31-2138T 3 ADVANTAGE TPR / FLAT BALL 325 5-30-2136F 5-31-2138T 3 ADVANTAGE TPR / FLAT BALL 325 5-30-2136F 5-31-2138T 3 ADVANTAGE TPR / FLAT BALL 325 5-30-2136F 5-31-2136F 3 ADVANTAGE TPR / FLAT BALL 325 5-30-2136F 5-31-2136F 3 ADVANTAGE TPR / FLAT BALL 325 5-30-2136F 5-31-2136F 3 ADVANTAGE TPR / FLAT BALL 326 6-30-136 6-31-136 3 ADVANTAGE TPR / FLAT BALL 326 6-30-136 6-31-136 3 ADVANTAGE TPR / ROUND BALL 300 6-30-166 6-31-106 3-1/8 ADVANTAGE TPR / ROUND DEIRIN 300 6-30-166 6-31-106 3-1/8 ADVANTAGE TPR / ROUND DEIRIN 300 6-30-1360 6-31-1316 3-3/4 ADVANTAGE TPR / ROUND			CUSHION RUBBER	DELRIN	200	5-30-105	5-31-105	2-3/4		
CUSHION RUBBER W. SIDE PLATES* BALL 200 5-30-452* 5-31-452* 2-3/4 WELDED DISC / BLCK RUBBER BALL 200 5-30-113 5-31-113 3 WELDED DISC / BLCK RUBBER BALL 200 5-30-113 5-31-113 3 3 WELDED DISC / BLCK RUBBER BALL 200 5-30-3146D 5-31-1346D 3 3 ADVANTAGE TPR / ROUND BALL 250 5-30-2136D 5-31-2136D 3 3 ADVANTAGE TPR / ROUND BALL 280 5-30-106 5-31-106 2-3/4 BALD 280 5-30-162 5-31-126 2-3/4 BALD 280 5-30-162 5-31-162 2-3/4 BALD 280 5-30-162 5-31-163 3 BALD 280 5-30-133 5-31-133 3 BALD 280 5-30-2136 5-31-2136 3 BALD 280 BAL			CONDUCTIVE CUSHION RUBBER	SINTERED	200	5-30-105C	5-31-105C	2-3/4		
WELDED DISC / BLACK RUBBER BALL 200 5-30-113 5-31-113 3 3 ADVANTAGE TPR / ROUND DELRIN 250 5-30-314GD 5-31-314GD 3 ADVANTAGE TPR / ROUND BALL 250 5-30-314GD 5-31-314GD 3 ADVANTAGE TPR / ROUND BALL 250 5-30-213GD 5-31-213GD 3 ADVANTAGE TPR / ROUND BALL 280 5-30-106 5-31-106 2-3/4 BALD 280 5-30-106 5-31-106 2-3/4 BALD 280 5-30-162 5-31-162 2-3/4 BALD 280 5-30-462° 2-3/4 BALD 280 3-30-462° 2-3/4 BALD 280 3-30-462° 2-3/4 BALD 280 3-30-462° 2-3/4 BALD 280 3-30-462° 2-3/4 BALD 280 2-3/4 BALD 2										
WELDED DISC / GREY RUBBER ADVANTAGE TPR / ROUND BALL 250 5-30-113G 5-31-113G 3 ADVANTAGE TPR / ROUND BALL 250 5-30-213GD 5-31-213GD 3 ADVANTAGE TPR / ROUND BALL 250 5-30-213GD 5-31-213GD 3 ADVANTAGE TPR / ROUND BALL 250 5-30-106 5-31-106 2-3/4 ADVANTAGE TPR / ROUND BALL 280 5-30-166 5-31-162 2-3/4 ADVANTAGE TPR / POLYLOC / GREY BALL 280 5-30-162 2-3/4 ADVANTAGE TPR / POLYLOC / GREY BALL 300 5-30-162 5-31-462 2-3/4 ADVANTAGE TPR / ROUND S.S. BALL 300 5-30-213G 5-31-213G 3 6 1/4 4 ADVANTAGE TPR / FLAT BALL 300 5-30-213G 5-31-213G 3 6 1/4 ADVANTAGE TPR / FLAT BALL 300 5-30-213MF 5-31-213MF 3 ADVANTAGE TPR / FLAT BALL 300 5-30-213MF 5-31-213MF 3 ADVANTAGE TPR / FLAT BALL 325 5-30-213G 5-31-213G 3 ADVANTAGE TPR / FLAT BALL 325 5-30-213G 5-31-213G 3 ADVANTAGE TPR / FLAT BALL 325 5-30-213MF 5-31-213MF 3 ADVANTAGE TPR / FLAT BALL 325 5-30-213G 5-31-213G 3 ADVANTAGE TPR / FLAT BALL 325 5-30-213G 5-31-51NT 3 ADVANTAGE TPR / FLAT BALL 325 5-30-213G 6-31-105 3-1/8 ADVANTAGE TPR / FLAT BALL 325 5-30-213G 6-31-105 3-1/8 ADVANTAGE TPR / FLAT BALL 325 5-30-213G 6-31-105 3-1/8 ADVANTAGE TPR / FLAT BALL 325 5-30-213G 6-31-105 3-1/8 ADVANTAGE TPR / ROUND BALL 300 6-30-105 6-31-105 3-1/8 ADVANTAGE TPR / ROUND BALL 300 6-30-106 6-31-106 3-1/8 ADVANTAGE TPR / ROUND BALL 300 6-30-213G 6-31-113G 3-3/4 ADVANTAGE TPR / ROUND BALL 300 6-30-213G 6-31-213G 3-3/4 ADVANTAGE TPR / ROUND BALL 300 6-30-213G 6-31-213G 3-3/4 ADVANTAGE TPR / ROUND BALL 300 6-30-213G 6-31-213G 3-3/4 ADVANTAGE TPR / ROUND BALL 300 6-30-213G 6-31-213G 3-3/4 ADVANTAGE TPR / ROUND BALL 300 6-30-213G 6-31-213G 3-3/4 ADVANTAGE TPR / ROUND BALL 300 6-30-213G 6-31-213G 3-3/4 ADVANTAGE TPR / ROUND BALL 300 6-30-213G										
ADVANTAGE TPR / ROUND DELRIN 250 5-30-314GD 5-31-314GD 3 ADVANTAGE TPR / ROUND BALL 250 5-30-106 5-31-106 2-3/4 HARD RUBBER DELRIN 280 5-30-106 5-31-106 2-3/4 HARD RUBBER BALL 280 5-30-62 5-31-62 2-3/4 HARD RUBBER WSIDE PLATES* BALL 280 5-30-62 5-31-62 2-3/4 WELDED DISC / POLYURETHANE BALL 280 5-30-62 5-31-62 2-3/4 WELDED DISC / POLYURETHANE BALL 300 5-30-213G 5-31-213G 3 POLYLOC / GREY DELRIN 300 5-30-314G 5-31-213G 3 POLYUC / GREY DELRIN 300 5-30-213G 5-31-213G 3 POLYUC / GREY DELRIN 300 5-30-213F 5-31-213P 3 POLYUC / BILL BALL 300 5-30-213F 5-31-213P 3 POLYUC / BILL BALL 300 5-30-213RT 5-31-213RT 3 ADVANTAGE HEAT FLAT S.S. BALL 300 5-30-213RTF 5-31-213RTF 3 ADVANTAGE HEAT FLAT S.S. BALL 300 5-30-213RTF 5-31-213RTF 3 ADVANTAGE TER / FLAT BALL 325 5-30-213GF 5-31-213GF 3 ADVANTAGE TER / FLAT BALL 325 5-30-213GF 5-31-213GF 3 ADVANTAGE TER / FLAT BALL 325 5-30-213GF 5-31-213GF 3 ADVANTAGE TER / FLAT BALL 325 5-30-213GF 5-31-213GF 3 ADVANTAGE TER / FLAT BALL 325 5-30-213GF 5-31-213GF 3 ADVANTAGE TER / FLAT BALL 325 5-30-213GF 5-31-213GF 3 ADVANTAGE TER / FLAT BALL 325 5-30-213GF 5-31-213GF 3 ADVANTAGE TER / FLAT BALL 325 5-30-213GF 5-31-213GF 3 ADVANTAGE TER / FLAT BALL 325 6-30-105 6-31-105 3-1/8 WELDED DISC / BLACK RUBBER BALL 250 6-30-105 6-31-105 3-1/8 WELDED DISC / BLACK RUBBER BALL 250 6-30-113 6-31-113 3-3/4 WELDED DISC / POLYURETHANE BALL 300 6-30-162 6-31-162 3-1/8 ADVANTAGE TER / ROUND BALL 300 6-30-314G 6-31-314G 3-3/4 ADVANTAGE TER / ROUND BALL 300 6-30-314G 6-31-314G 3-3/4 ADVANTAGE TER / ROUND BALL 300 6-30-213GF 6-31-213GF 3-3/4 ADVANTAGE TER / ROUND BALL 300 6-30-213GF 6-31-213GF 3-3/4 ADVANTAGE TER / ROUND BALL 300 6-30-213GF 6-31-										
ADVANTAGE TPR / ROUND BALL 250 5-30-213GD 5-31-213GD 3 ARD RUBBER BALL 280 5-30-106 5-31-106 2-3/4 ARD RUBBER BALL 280 5-30-162 2-3/4 BALL 280 5-30-1313P 3 3 BALL 280 5-30-1313P 3 3 BALL 280 5-30-1313P 3 BALL 280 5-30-1313P 3 BALL 280 5-30-213G 5-31-213G 3 BALL 280 5-30-213P 5-31-213P 3 BALL 280 5-30-314G 5-31-314G 3 BALL 280 5-30-513 5-31-513 3 BALL 280 5-30-513R 5-31-213RT 3 BALL 280 5-30-213RT 3 BALL 280 6-30-121 5-31-121 3 BALL 280 6-30-121 5-31-121 3 BALL 280 6-30-121 5-31-121 3 BALL 280 6-30-131 BALL 280 6-31-136 BALL 280 BALL 280 6-30-138 BALL 280 6-31-136 BALL 280 BALL										
HARD RUBBER DELRIN 280 5-30-106 5-31-106 2-3/4										
HARD RUBBER BALL 280 5-30-162 5-31-162* 2-3/4 WELDED DISC / POLYURETHANE BALL 280 5-30-162* 5-31-462* 2-3/4 WELDED DISC / POLYURETHANE BALL 300 5-30-113P 5-31-113P 3 3 3 14 4 4 4 4 4 4 4 4										
1 1/4										
Section Sect		1 1/4	HARD RUBBER W/ SIDE PLATES*	BALL		5-30-462*				
POLYLOC / GREY DELRIN 300 5-30-2130 3 3 90-2130 3 90-2130 3 90-2130 3 90-2130 3 90-2130 3 90-2130 3 90-2130 3 90-2130 3 90-2130 3 90-2130 3 90-2130 3 90-2130 3 90-2130 3 90-2130 3 90-2130 3 90-2130 3 90-2130 3 90-2130 3 90-2130 3 90-2130 3 90-2130 3 90-2130 3 90-2130 3 90-2130 3 90-2130 3 90-2130 3 90-2130 3 90-2130 3 90-2130 3 90-2130 3 90-2130 3 90-2130 3 90-2130 3 90-2130 3 90-2130 3 90-2130 3 90-2130 3 90-2130 3 90-2130 3 90-2130 3 90-2130 3 90-2130 3 90-2130 3 90-2130 3 90-2130 3 90-2130 3 90-2130 3 90-2130 3 90-2130 3 90-2130 3 90-2130 3 90-2130 3 90-2130 3 90-2130 3 90-2130 3 90-2130 3 90-2130 3 90-2130 3 90-2130 3 90-2130 3 90-2130 3 90-2130 3 90-2130 3 90-2130 3 90-2130 3 90-2130 3 90-2130 3 90-2130 3 90-2130 3 90-2130 3 90-2130 3 90-2130 3 90-2130 3 90-2130 3 90-2130 3 90-2130 3 90-2130 3 90-2130 3 90-2130 3 90-2130 3 90-2130 3 90-2130 3 90-2130 3 90-2130 3 90-2130 3 90-2130 3 90-2130 3 90-2130 3 90-2130 3 90-2130 3 90-2130 3 90-2130 3 90-2130 3 90-2130 3 90-2130 3 90-2130 3 90-2130 3 90-2130 3 90-2130 3 90-2130 3 90-2130 3 90-2130 3 90-2130 3 90-2130 3 90-2130 3 90-2130 3 90-2130 3 90-2130 3 90-2130 3 90-2130 3 90-2130 3 90-2130 3 90-2130 3 90-2130 3 90-2130 3 90-2130 3 90-2130 3 90-2130 3 90-2130 3 90-2130 3 90-2130 3 90-2130 3 90-2130 3 90-2130 3 90-2130 3 90-2130 3 90-2130 3 90-2130 3 90-2130 3 90-2130 3 90-2130 3 90-2130 3 90-2130 3 90-2130 3 90-2130 3 90-2130 3 90-2130 3 90-2130 3 90-2130 3 90-2130 3 90-2130 3 90-2130 3 90-2130 3 90-2130 3 90-2130 3 90-2130 3 90-2130 3 90-2130 3 90-2130 3 90-2130 3 90-2130 3 90-2130 3 90-2130 3 90-2130 3 90-2130 3 90-2130 3 90-2130 3 90-2130 3 90-2130 3 90-2130 3 90-2130 3 90-2130 3 90-2130 3 90-2130 3 90-2130 3 90-2130 3 90-2130 3 90-2130 3 90-2130 3 90-2130 3 90-2130 3 90-2130 3 90-2130 3 90-2130 3 90-2130 3 90-2130 3 90-2130 3 90-2130 3 90-2130 3 90-2130 3 90-2130 3 90-2130 3 90-2130 3 90-2130 3 90-2130 3 90-2130 3 90-2130 3 90-2130 3 90-2130 3 90-2130 3 90-2130 3 90-2130 3 90-21300 3 90-21300 3 90-2130 3 90-2130 3 90-21300 3 90-2130 3 90-2130 3 90-2130 3 90-	F	I 1/4						3	6 1/4	1
POLYLOC / BLUE	์ ว								0 1/4	4
POLYOLEFIN										
POLYOLEFIN										
ADVANTAGE HEAT ROUND ADVANTAGE HEAT FLAT ADVANTAGE HEAT FLAT ADVANTAGE HEAT FLAT ADVANTAGE HEAT FLAT ADVANTAGE FR / FLAT ADVANTAGE TPR / FLAT ADVANTAGE TPR / FLAT ADVANTAGE TPR / FLAT BALL 325 5-30-213GF 5-31-213GF 3 ADVANTAGE TPR / FLAT ADVANTAGE TPR / FLAT BALL 325 5-30-213GF 5-31-213GF 3 ADVANTAGE TPR / FLAT BALL 325 5-30-213GF 5-31-213GF 3 ADVANTAGE TPR / FLAT BALL 325 5-30-213GF 5-31-213GF 3 ADVANTAGE TPR / FLAT BALL 325 5-30-213GF 5-31-213GF 3 ADVANTAGE TPR / FLAT BALL 325 6-30-1121 5-31-121 3 CUSHION RUBBER CONDUCTIVE CUSHION RUBBER WELDED DISC / BLACK RUBBER BALL 250 6-30-105 6-31-105 3-1/8 HARD RUBBER BALL 250 6-30-113 6-31-113 3-3/4 HARD RUBBER BALL 300 6-30-113G 6-31-106 3-1/8 HARD RUBBER BALL 300 6-30-113G 6-31-106 3-1/8 HARD RUBBER BALL 300 6-30-113G 6-31-113G 3-3/4 HARD RUBBER BALL 300 6-30-3162 6-31-105 3-1/8 BALL 300 6-30-3162 6-31-105 3-1/8 4DVANTAGE TPR / ROUND BALL 300 6-30-314G 6-31-314GD 3-3/4 ADVANTAGE TPR / ROUND BALL 300 6-30-213G 6-31-213G 3-3/4 POLYLOC / GREY BALL 300 6-30-213G 6-31-213G 3-3/4 POLYLOC / BLUE BALL 300 6-30-213G 6-31-213G 3-3/4 ADVANTAGE HEAT ROUND S.S. BALL 305 6-30-213RTR 6-31-213RTR 3-3/4 ADVANTAGE HEAT ROUND S.S. BALL 325 6-30-213RTR 6-31-213RTR 3-3/4 ADVANTAGE HEAT ROUND S.S. BALL 325 6-30-213RTR 6-31-213RTR 3-3/4 ADVANTAGE HEAT ROUND S.S. BALL 325 6-30-213RTR 6-31-213RTR 3-3/4 ADVANTAGE HEAT ROUND S.S. BALL 325 6-30-213RTR 6-31-213RTF 3-3/4 ADVANTAGE HEAT ROUND S.S. BALL 325 6-30-213RTF 6-31-213RTF 3-3/4 ADVANTAGE HEAT ROUND S.S. BALL 325 6-30-213RTF 6-31-213RTF 3-3/4 ADVANTAGE HEAT ROUND BALL 300 6-30-121T 6-31-121 3-3/4										
ADVANTAGE HEAT FLAT ADVANTAGE HEAT FLAT ADVANTAGE TPR / FLAT BALL 305 5-30-213MF 5-31-213MF 3 ADVANTAGE TPR / FLAT BALL 325 5-30-213GF 5-31-213GF 3 PHENOLIC PLAIN 300 5-30-121 5-31-121 3 PLAIN 300 5-30-121 5-31-121 3 PLAIN 300 5-30-121 5-31-121 3 PHENOLIC PLAIN 300 5-30-121 5-31-121 3 PLAIN 300 5-30-121 5-31-121 3 PLAIN 300 5-30-121 5-31-121 3 PLAIN 300 6-30-121 6-31-105 3-1/8 PLAIN 300 6-30-105 6-31-105 3-1/8 PLAIN 300 6-30-113G 6-31-113G 3-3/4 PLAIN 300 6-30-13G 6-31-13G 3-3/4 PLAIN 4 ADVANTAGE TPR / ROUND BALL 300 6-30-13G 6-31-213GD 3-3/4 POLYLOC / GREY BALL 300 6-30-213GD 6-31-213GD 3-3/4 POLYLOC / GREY BALL 300 6-30-213G 6-31-213G 3-3/4 POLYLOC / GREY BALL 300 6-30-2										
ADVANTAGE HEALTH ADVANTAGE TPR / FLAT ADVANTAGE TPR / FLAT BALL 325 5-30-213MF 5-31-213MF 3 ADVANTAGE TPR / FLAT BALL 325 5-30-213GF 5-31-213GF 3 1 1/2 PHENOLIC PLAIN 300 5-30-121 5-31-121 3 PHENOLIC HI-TEMP RESIN PLAIN 325 5-30-521NHT 5-31-521NHT 3 CUSHION RUBBER CONDUCTIVE CUSHION RUBBER WELDED DISC / BLACK RUBBER BALL 250 6-30-105C 6-31-105C 3-1/8 WELDED DISC / GREY RUBBER BALL 250 6-30-113 6-31-113 3-3/4 WELDED DISC / GREY RUBBER BALL 250 6-30-113 6-31-113 3-3/4 HARD RUBBER DELRIN 300 6-30-162 6-31-106 3-1/8 WELDED DISC / POLYURETHANE BALL 300 6-30-162 6-31-162 3-1/8 WELDED DISC / POLYURETHANE BALL 300 6-30-113P 6-31-113P 3-3/4 ADVANTAGE TPR / ROUND BALL 300 6-30-213GD 6-31-213GD 3-3/4 POLYLOC / GREY BALL 300 6-30-213G 6-31-213G 3-3/4 POLYLOC / GREY DELRIN 300 6-30-213G 6-31-213G 3-3/4 POLYLOC / BLUE BALL 300 6-30-213G 6-31-213G 3-3/4 POLYLOC / BREY DELRIN 300 6-30-213G 6-31-213G 3-3/4 POLYLOC / BREY BALL 300										
ADVANTAGE TPR / FLAT BALL 325 5-30-213GF 5-31-213GF 3 1 1/2 PHENOLIC PLAIN 300 5-30-121 5-31-121 3 PLAIN 325 5-30-521NHT 5-31-521NHT 3 CUSHION RUBBER DELRIN 220 6-30-105 6-31-105 3-1/8 CONDUCTIVE CUSHION RUBBER BALL 250 6-30-105C 6-31-105C 3-1/8 WELDED DISC / BLACK RUBBER BALL 250 6-30-113 6-31-113 3-3/4 WELDED DISC / GREY RUBBER BALL 250 6-30-113 6-31-113G 3-3/4 HARD RUBBER BALL 250 6-30-113 6-31-113G 3-3/4 HARD RUBBER BALL 250 6-30-113G 6-31-106 3-1/8 HARD RUBBER BALL 300 6-30-106 6-31-106 3-1/8 WELDED DISC / POLYURETHANE BALL 300 6-30-162 6-31-162 3-1/8 WELDED DISC / POLYURETHANE BALL 300 6-30-113P 6-31-113P 3-3/4 ADVANTAGE TPR / ROUND BALL 300 6-30-213GD 6-31-213GD 3-3/4 POLYLOC / GREY BALL 300 6-30-213GD 6-31-213GD 3-3/4 POLYLOC / GREY BALL 300 6-30-213G 6-31-213G 3-3/4 POLYLOC / BLUE BALL 300 6-30-213F 6-31-213F 3-3/4 ADVANTAGE HEAT ROUND S.S. BALL 325 6-30-213RTR 6-31-213RTR 3-3/4 ADVANTAGE HEAT FLAT S.S. BALL 325 6-30-213RTF 6-31-213RTF 3-3/4 ADVANTAGE HEAT FLAT S.S. BALL 325 6-30-213RTF 6-31-213RTF 3-3/4 ADVANTAGE HEAT FLAT S.S. BALL 325 6-30-213RTF 6-31-213RTF 3-3/4 ADVANTAGE HEAT FLAT S.S. BALL 325 6-30-213RTF 6-31-213RTF 3-3/4 ADVANTAGE HEAT FLAT S.S. BALL 325 6-30-213RTF 6-31-213RTF 3-3/4 ADVANTAGE HEAT FLAT S.S. BALL 325 6-30-213RTF 6-31-213RTF 3-3/4 ADVANTAGE HEAT FLAT S.S. BALL 325 6-30-213RTF 6-31-213RTF 3-3/4 ADVANTAGE HEAT FLAT S.S. BALL 325 6-30-213RTF 6-31-213RTF 3-3/4 ADVANTAGE HEAT FLAT S.S. BALL 325 6-30-213RTF 6-31-213RTF 3-3/4 ADVANTAGE HEAT FLAT S.S. BALL 325 6-30-213RTF 6-31-213RTF 3-3/4			ADVANTAGE HEALTH	S.S. BALL	300	5-30-213MF	5-31-213MF			
1 1/2 PHENOLIC PLAIN 300 5-30-121 5-31-121 3 3 3 5 3 3 5 3 3 5 3 3										
CUSHION RUBBER DELRIN 220 6-30-105 6-31-105 3-1/8 CONDUCTIVE CUSHION RUBBER SINTERED 220 6-30-105C 6-31-105C 3-1/8 WELDED DISC / BLACK RUBBER BALL 250 6-30-113 6-31-113 3-3/4 WELDED DISC / GREY RUBBER BALL 250 6-30-113G 6-31-113G 3-3/4 HARD RUBBER BALL 250 6-30-113G 6-31-113G 3-3/4 HARD RUBBER BALL 300 6-30-106 6-31-106 3-1/8 WELDED DISC / POLYURETHANE BALL 300 6-30-162 6-31-162 3-1/8 WELDED DISC / POLYURETHANE BALL 300 6-30-314GD 6-31-314GD 3-3/4 ADVANTAGE TPR / ROUND BEALL 300 6-30-213GD 6-31-213GD 3-3/4 POLYLOC / GREY BALL 300 6-30-213G 6-31-213GD 3-3/4 POLYLOC / GREY BALL 300 6-30-213G 6-31-213G 3-3/4 POLYLOC / BLUE BALL 300 6-30-213G 6-31-213G 3-3/4 POLYLOC / BLUE BALL 300 6-30-213F 6-31-213F 3-3/4 ADVANTAGE HEAT ROUND S.S. BALL 325 6-30-213RTR 6-31-213RTR 3-3/4 ADVANTAGE HEAT FLAT S.S. BALL 325 6-30-213RTF 6-31-213RTF 3-3/4 ADVANTAGE HEAT FLAT S.S. BALL 325 6-30-213RTF 6-31-213RTF 3-3/4 ADVANTAGE HEAT FLAT S.S. BALL 325 6-30-213RTF 6-31-213RTF 3-3/4 ADVANTAGE HEAT FLAT S.S. BALL 325 6-30-213RTF 6-31-213RTF 3-3/4 ADVANTAGE HEAT FLAT S.S. BALL 325 6-30-213RTF 6-31-213RTF 3-3/4 ADVANTAGE HEAT FLAT S.S. BALL 325 6-30-213RTF 6-31-213RTF 3-3/4 DAVANTAGE HEAT FLAT S.S. BALL 325 6-30-213RTF 6-31-213RTF 3-3/4 DAVANTAGE HEAT FLAT S.S. BALL 325 6-30-213RTF 6-31-213RTF 3-3/4 DAVANTAGE HEAT FLAT S.S. BALL 325 6-30-213RTF 6-31-213RTF 3-3/4 DAVANTAGE HEAT FLAT S.S. BALL 325 6-30-213RTF 6-31-213RTF 3-3/4 DAVANTAGE HEAT FLAT S.S. BALL 325 6-30-213RTF 6-31-213RTF 3-3/4 DAVANTAGE HEAT FLAT S.S. BALL 325 6-30-213RTF 6-31-213RTF 3-3/4 DAVANTAGE HEAT FLAT S.S. BALL 325 6-30-213RTF 6-31-213RTF 3-3/4 DAVANTAGE HEAT FLAT S.S. BALL 325 6-30-213RTF 6-31-213RTF 3-3/4 DAVANTAGE HEAT FLAT S.S. BALL 325 6-30-213RTF 6-31-213RTF 3-3/4 DAVANTAGE HEAT FLAT S.S. BALL 325 6-30-213RTF 6-31-213RTF 3-3/4 DAVANTAGE HEAT FLAT S.S. BALL 325 6-30-213RTF 6-31-213RTF 3-3/4 DAVANTAGE HEAT FLAT S.S. BALL 325 6-30-213RTF 6-31-213RTF 3-3/4 DAVANTAGE HEAT FLAT S.S. BALL 325 6-30-213RTF 6-31-213RTF 3-3/4 DAVANTAGE HEAT FLAT S.S. BALL 325 6-30-213RTF 6-31-2										
CUSHION RUBBER CONDUCTIVE CUSHION RUBBER SINTERED CONDUCTIVE CUSHION RUBBER WELDED DISC / BLACK RUBBER BALL SEN WELDED DISC / GREY RUBBER HARD RUBBER HARD RUBBER BALL SEN WELDED DISC / POLYURETHANE BALL SON BALL BALL BALL BALL BALL BALL BALL BAL		1 1/2								
CONDUCTIVE CUSHION RUBBER SINTERED 220 6-30-105C 6-31-105C 3-1/8 WELDED DISC / BLACK RUBBER BALL 250 6-30-113 6-31-113 3-3/4 WELDED DISC / GREY RUBBER BALL 250 6-30-113G 6-31-113G 3-3/4 HARD RUBBER BALL 300 6-30-106 6-31-106 3-1/8 HARD RUBBER BALL 300 6-30-106 6-31-106 3-1/8 WELDED DISC / POLYURETHANE BALL 300 6-30-113P 6-31-113P 3-3/4 ADVANTAGE TPR / ROUND DELRIN 300 6-30-213G 6-31-213G 3-3/4 POLYLOC / GREY BALL 300 6-30-213G 6-31-213G 3-3/4 POLYLOC / GREY BALL 300 6-30-213G 6-31-213G 3-3/4 POLYLOC / BLUE BALL 300 6-30-213G 6-31-213G 3-3/4 POLYLOC / BLUE BALL 300 6-30-213FR 6-31-213P 3-3/4 ADVANTAGE HEAT ROUND S.S. BALL 325 6-30-213RTR 6-31-213RTR 3-3/4 ADVANTAGE HEAT FLAT S.S. BALL 325 6-30-213RTF 6-31-213RTF 3-3/4 ADVANTAGE HEALTH S.S. BALL 325 6-30-213MF 6-31-213MF 3-3/4 ADVANTAGE HEALTH S.S. BALL 325 6-30-213MF 6-31-213MF 3-3/4 PHENOLIC PLAIN 300 6-30-121 6-31-121 3-3/4			UI- I EIVIT NEOIN	PLAIN	325		U-31-321NH1	ე ქ		
WELDED DISC / BLACK RUBBER BALL 250 6-30-113 6-31-113 3-3/4 WELDED DISC / GREY RUBBER BALL 250 6-30-113G 6-31-113G 3-3/4 HARD RUBBER DELRIN 300 6-30-106 6-31-106 3-1/8 4-31-113F 3-3/4 MELDED DISC / POLYURETHANE BALL 300 6-30-162 6-31-162 3-1/8 3-3/4 ADVANTAGE TPR / ROUND DELRIN 300 6-30-314GD 6-31-314GD 3-3/4 ADVANTAGE TPR / ROUND BALL 300 6-30-213GD 6-31-213GD 3-3/4 ADVANTAGE TPR / ROUND BALL 300 6-30-213G 6-31-213GD 3-3/4 POLYLOC / GREY BALL 300 6-30-213G 6-31-213G 3-3/4 POLYLOC / BLUE BALL 300 6-30-213F 6-31-213F 3-3/4 ADVANTAGE HEAT ROUND S.S. BALL 325 6-30-213RTR 6-31-213RTR 3-3/4 ADVANTAGE HEAT FLAT S.S. BALL 325 6-30-213RTF 6-31-213RTF 3-3/4 ADVANTAGE HEALTH S.S. BALL 325 6-30-213MF 6-31-213MF 3-3/4 ADVANTAGE HEALTH S.S. BALL 325 6-30-										
WELDED DISC / GREY RUBBER BALL 250 6-30-113G 6-31-113G 3-3/4 HARD RUBBER DELRIN 300 6-30-106 6-31-106 3-1/8 HARD RUBBER BALL 300 6-30-162 6-31-162 3-1/8 WELDED DISC / POLYURETHANE BALL 300 6-30-113P 6-31-113P 3-3/4 ADVANTAGE TPR / ROUND DELRIN 300 6-30-314GD 6-31-314GD 3-3/4 ADVANTAGE TPR / ROUND BALL 300 6-30-213GD 6-31-213GD 3-3/4 ADVANTAGE TPR / ROUND BALL 300 6-30-213G 6-31-213G 3-3/4 POLYLOC / GREY BALL 300 6-30-213G 6-31-213G 3-3/4 POLYLOC / BLUE BALL 300 6-30-213P 6-31-213P 3-3/4 ADVANTAGE HEAT ROUND S.S. BALL 325 6-30-213RTR 6-31-213RTR 3-3/4 ADVANTAGE HEAT FLAT S.S. BALL 325 6-30-213RTF 6-31-213RTF 3-3/4 ADVANTAGE HEALTH S.S. BALL 325 6-30-213MF 6-31-213MF 3-3/4 ADVANTAGE HEALTH S.S. BALL										
HARD RUBBER BALL 300 6-30-106 6-31-106 3-1/8 BALL 300 6-30-162 6-31-162 3-1/8 WELDED DISC / POLYURETHANE BALL 300 6-30-113P 6-31-113P 3-3/4 ADVANTAGE TPR / ROUND BALL 300 6-30-213GD 6-31-213GD 3-3/4 7 1/4 4 1/2 POLYLOC / GREY BALL 300 6-30-213G 6-31-213G 3-3/4 POLYLOC / GREY BALL 300 6-30-213G 6-31-213G 3-3/4 POLYLOC / GREY BALL 300 6-30-213G 6-31-213G 3-3/4 POLYLOC / BLUE BALL 300 6-30-213F 6-31-213F 3-3/4 ADVANTAGE HEAT ROUND S.S. BALL 325 6-30-213RTR 6-31-213RTR 3-3/4 ADVANTAGE HEAT FLAT S.S. BALL 325 6-30-213RTF 6-31-213RTF 3-3/4 ADVANTAGE HEAT FLAT S.S. BALL 325 6-30-213RTF 6-31-213RTF 3-3/4 ADVANTAGE HEALTH S.S. BALL 325 6-30-213RTF 6-31-213RTF 3-3/4 ADVANTAGE HEALTH S.S. BALL 325 6-30-213RTF 6-31-213MF 3-3/4 DAVANTAGE HEALTH S.S. BALL 325 6-30-213MF 6-31-213 MF 3-3/4 DAVANTAGE HEALTH S.S. BALL 325 6-30-213MF 6-31-213 MF 3-3/4 DAVANTAGE HEALTH S.S. BALL 325 6-30-213MF 6-31-213 MF 3-3/4 DAVANTAGE HEALTH S.S										
HARD RUBBER WELDED DISC / POLYURETHANE BALL 300 6-30-1162 6-31-162 3-1/8 3-3/4 ADVANTAGE TPR / ROUND DELRIN 300 6-30-314GD 6-31-314GD 3-3/4 ADVANTAGE TPR / ROUND BALL 300 6-30-213GD 6-31-213GD 3-3/4 POLYLOC / GREY BALL 300 6-30-213G 6-31-213G 3-3/4 POLYLOC / GREY DELRIN 300 6-30-213G 6-31-213G 3-3/4 POLYLOC / GREY DELRIN 300 6-30-213G 6-31-213G 3-3/4 POLYLOC / BILUE BALL 300 6-30-213F 6-31-213F 3-3/4 ADVANTAGE HEAT ROUND S.S. BALL 325 6-30-213RTF 6-31-213RTR 3-3/4 ADVANTAGE HEAT FLAT S.S. BALL 325 6-30-213RTF 6-31-213RTF 3-3/4 ADVANTAGE HEALTH S.S. BALL 325 6-30-213RTF 6-31-213RTF 3-3/4 ADVANTAGE HEALTH S.S. BALL 325 6-30-213RTF 6-31-213RTF 3-3/4 ADVANTAGE HEALTH S.S. BALL 325 6-30-213RTF 6-31-213MF 3-3/4 ADVANTAGE HEALTH S.S. BALL 325 6-30-213MF 6-31-213MF 3-3/4 ADVANTAGE HEALTH S.S. BALL 325 6-30-213MF 6-31-213MF 3-3/4										
6 WELDED DISC / POLYURETHANE ADVANTAGE TPR / ROUND BALL DELRIN 300 0 6-30-314GD 6-31-113P 6-31-314GD 3-3/4 3-3/4 7 1/4 4 1/2 POLYLOC / GREY POLYLOC / GREY POLYLOC / GREY DELRIN BALL 300 300 300 300 300 300 300 300 300 3										
6 1 1/4 ADVANTAGE TPR / ROUND ADVANTAGE TPR / ROUND ADVANTAGE TPR / ROUND BALL SUCCESSION BALL SU										
ADVANTAGE TPR / ROUND BALL 300 6-30-213GD 6-31-213GD 3-3/4 3-3/4 6-31-213G 7 1/4 4 1/2 POLYLOC / GREY BALL 300 6-30-213G 6-31-213G 3-3/4 3-3/4 6-31-213G 3-3/4 3-3/4 3-3/4 6-31-213G 3-3/4 3-3/4 3-3/4 3-3/4 3-3/4 3-3/4 3-3/4 3-3/4 3-3/4 3-3/4 3-3/4 3-3/4 3-3/4 3-3/4 3-3/4 3-3/4 3-3/4 3-3/4 3-3/4 3-3/4 3-3/4 3-3/4 3-3/4 3-3/4 3-3/4 3-3/4 3-3/4 3-3/4 3-3/4 3-3/4 3-3/4 3-3/4 3-3/4 3-3/4 3-3/4 3-3/4 3-3/4 3-3/4 3-3/4 3-3/4 3-3/4 3-3/4 3-3/4 3-3/4 3-3/4 3-3/4 3-3/4 3-3/4 3-3/4 3-3/4 3-3/4 3-3/4 3-3/4 3-3/4 3-3/4 3-3/4 3-3/4 3-3/4 3-3/4 3-3/4 3-3/4 3-3/4 3-3/4 3-3/4 3-3/4 3-3/4 3-3/4 3-3/4 3-3/4 3-3/4 3-3/4 3-3/4 3-3/4 3-3/4 3-3/4 3-3/4 3-3/4 3-3/4 3-3/4 3-3/4 3-3/4 3-3/4 3-3/4 3-3/4 3-3/4 3-3/4 3-3/4 3-3/4 3-3/4 3-3/4 3-3/4 3-3/4 3-3/4 3-3/4 3-3/4 3-3/4 3-3/4 3-3/4 3-3/4 3-3/4 3-3/4 3-3/4 3-3/4 3-3/4 3-3/4 3-3/4 3-3/4 3-3/4 3-3/4 3-3/4 3-3/4 3-3/4 3-3/4 3-3/4 3-3/4 3-3/4 3-3/4 3-3/4 3-3/4 3-3/4 3-3/4 3-3/4 3-3/4 3-3/4 3-3/4 3-3/4 3-3/4 3-3/4 3-3/4 3-3/4 3-3/4 3-3/4 3-3/4 3-3/4 3-3/4 3-3/4 3-3/4 3-3/4 3-3/4 3-3/4 3-3/4 3-3/4 3-3/4 3-3/4 3-3/4 3-3/4 3-3/4 3-3/4 3-3/4 3-3/4 3-3/4 3-3/4 3-3/4 3-3/4 3-3/4 3-3/4 3-3/4 3-3/4 3-3/4 3-3/4 3-3/4 3-3/4 3-3/4 3-3/4 3-3/4 3-3/4 3-3/4 3-3/4 3-3/4 3-3/4 3-3/4 3-3/4 3-3/4 3-3/4 3-3/4 3-3/4 3-3/4 3-3/4 3-3/4 3-3/4 3-3/4 3-3/4 3-3/4 3-3/4 3-3/4 3-3/4 3-3/4 3-3/4 3-3/4 3-3/4 3-3/4 3-3/4 3-3/4 3-3/4 3-3/4 3-3/4 3-3/4 3-3/4 3-3/4 3-3/4 3-3/4 3-3/4 3-3/4 3-3/4 3-3/4 3-3/4 3-3/4 3-3/4 3-3/4 3-3/4 3-3/4 3-3/4 3-3/4 3-3/4 3-3/4 3-3/4 3-3/4 3-3/4 3-3/4 3-3/4 3-3/4 3-3/4 3-3/4 3-3/4 3-3/4 3-3/4 3-3/4 3-3/4 3-3/4 3-3/4 3-3/4 3-3/4 3-3/4 3-3/4 3-3/4 3-3/4 3-3/4 3-3/4 3-3/4 3-3/4 3-3/4 3-3/4 3-3/4 3-3/4 3-3/4 3-3/4 3-3/4 3-3/4 3-3/4 3-3/4 3-3/4 3-3/4 3-3/4 3-3/4 3-3/4 3-3/4 3-3/4 3-3/4 3-3/4 3-3/4 3-3/4 3-3/4 3-3/4 3-3/4 3-3/4 3-3/4 3-3/4 3-3/4 3-3/4 3-3/4 3-3/4 3-3/4 3-3/4 3-3/4 3-3/4 3-3		1 1/4					6-31-314GD			
POLYLOC / GREY	6				300				7 1/4	4 1/2
POLYLOC / BLUE	-		POLYLOC / GREY	BALL	300	6-30-213G	6-31-213G	3-3/4		
ADVANTAGE HEAT ROUND S.S. BALL 325 6-30-213RTR 6-31-213RTR 3-3/4 ADVANTAGE HEAT FLAT S.S. BALL 325 6-30-213RTF 6-31-213RTF 3-3/4 ADVANTAGE HEALTH S.S. BALL 325 6-30-213MF 6-31-213MF 3-3/4 1 1/2 PHENOLIC PLAIN 300 6-30-121 6-31-121 3-3/4										
ADVANTAGE HEAT FLAT S.S. BALL 325 6-30-213RTF 6-31-213RTF 3-3/4 ADVANTAGE HEALTH S.S. BALL 325 6-30-213MF 6-31-213MF 3-3/4 1 1/2 PHENOLIC PLAIN 300 6-30-121 6-31-121 3-3/4										
ADVANTAGE HEALTH S.S. BALL 325 6-30-213MF 6-31-213MF 3-3/4 1 1/2 PHENOLIC PLAIN 300 6-30-121 6-31-121 3-3/4										
1 1/2 PHENOLIC PLAIN 300 6-30-121 6-31-121 3-3/4										
	}								1	
		1 1/2	POLYOLEFIN	PLAIN	300	6-30-521	6-31-521	3-3/4		

Spring Ring Stem

Capacity to 325 pounds each

FEATURES

- Finish: bright zinc plating to resist rust and corrosion.
- Design: heavy gauge cold rolled steel, formed for strength.
- ✓ Dust Cap: all swivel models feature dust cap which protects swivel raceway bearings and improves performance.
- ✓ Swivel Construction: double ball bearing with hardened raceways.
- ✓ Axle: 3/8" diameter bolt with lock nut.
- King Pin: 1/2" steel rivet, hydraulically upset.

CASTER OPTIONS

- Bright Nickel Plating: to order, add "5" to body of model number (Example: 5-345-105). Other finishes available, see page 13.
 - PosiLoc® Brake: all stainless steel construction. To order, add "PL" to end of model number

(not available on 2-1/2" wheel models).



"VL" to end of model number (not available on 2-1/2" wheel models).

- ✓ Precision Ball Wheel Bearing: Sealed precision ball bearing available for most wheelsconsult factory.
- Swivel Grease Seal: Includes zerk grease fitting in dust cap.



To order, add "GS" to end of model number.

Thread Guards: See page 94 for thread guard availability.



5-34-213GD STEM 1 (shown in photo)

MOUNTING OPTIONS

34 Standard Stem Sizes: to order, specify stem code number and add to end of caster model number (Example: 5-34-213G STEM 1).

Stem Code	Round Stem Sizes
STEM 1	3/4" diameter x 2-3/16" long
STEM 2	13/16" diameter x 2-3/16" long
STEM 3	.845" diameter x 2-3/16" long
STEM 4	13/16" diameter x 2-3/16" long .845" diameter x 2-3/16" long .865" diameter x 2-3/16" long
STEM 5	1" diameter x 2-3/16" long

Stem Code **Square Stem Size** STEM 6 .860" SQUARE x 2-3/16" long

32 Octagon Stem Size:

34" octagon x 2" long with three cross drilled mounting holes 1/4" dia. To order change series code to 32 (Example: 5-32-213G).



WHEEL OPTIONS



Rubber



Rubber





Hard Rubber

w/Side Plates

ADVANTAGE HEAT ROUND

ADVANTAGE HEAT FLAT

ADVANTAGE HEALTH



TPR Round





Advantage

Heat Flat or

Round



Health

Antimicrobial



or Grey Rubber

3-1/2-34-213RTR

3-1/2-34-213RTF

3-1/2-34-213MF





Polyolefin

2-3/16

2-3/16

2-3/16



Phenolic





Grey or Blue Resin

Wheel Diameter (Inches)	Tread Width (Inches)	Wheel Type	Bearing	Capacity (Pounds)	Spring Ring Stem Model Number	Approximate Weight (Pounds)	Load Height (Inches)	Swivel Radius (Inches)
		CUSHION RUBBER	DELRIN	140	2-1/2-34-105	1-11/16		
2 1/2	1 1/4	HARD RUBBER	DELRIN	210	2-1/2-34-106	1-11/16	3 7/16	2 3/4
		POLYOLEFIN	PLAIN	210	2-1/2-34-513	1-11/16		
		CUSHION RUBBER	DELRIN	150	3-34-105	1-3/4		
		CUSHION RUBBER	BALL	150	3-34-152	1-3/4		
	1 1/4	HARD RUBBER	DELRIN	220	3-34-106	1-3/4	5 4F/	_
3		HARD RUBBER	BALL	220	3-34-162	1-3/4	3 15/16	3
		POLYOLEFIN	PLAIN	250	3-34-521	1-3/4		
	1 1/2	PHENOLIC	PLAIN	300	3-34-121	1-3/4		
		CUSHION RUBBER	DELRIN	160	3-1/2-34-105	2		
		CUSHION RUBBER W/ SIDE PLATES*	BALL	160	3-1/2-34-103	2		
3 1/2		WELDED DISC / BLACK RUBBER	BALL	200	3-1/2-34-113	2-3/16		
J 1/2		WELDED DISC / GREY RUBBER	BALL	225	3-1/2-34-113G	2-3/16		
Continues	1 1/4	ADVANTAGE TPR / ROUND	DELRIN	225	3-1/2-34-314GD	2-3/16	4 7/16	3 1/4
next page	. , ,	ADVANTAGE TPR / ROUND	BALL	225	3-1/2-34-213GD	2-3/16	. , 10	• , .

S.S. BALL

S.S. BALL

S.S. BALL

225

225

Wheel iameter Inches)	Tread Width (Inches)	Wheel Type	Bearing	Capacity (Pounds)	Spring Ring Stem Model Number	Approximate Weight (Pounds)	Load Height (Inches)		
		HARD RUBBER	DELRIN	230	3-1/2-34-106	2			
		HARD RUBBER W/ SIDE PLATES*	BALL	230	3-1/2-34-462*	2-3/16			
3 1/2		POLYOLEFIN	PLAIN	250	3-1/2-34-513	2-3/16		Radius (Inches	
		HI-TEMP RESIN	PLAIN	250	3-1/2-34-521HTN	2-1/2			
ontinues	1 1/4	WELDED DISC / POLYURETHANE	BALL	250	3-1/2-34-113P	2-3/16	4 7/16	3 1/	
from	. , .	ADVANTAGE TPR / FLAT	DELRIN	250	3-1/2-34-314GF	2-3/16	1 7.10	,	
revoius		ADVANTAGE TPR / FLAT POLYLOC / GREY	BALL BALL	250	3-1/2-34-213GF 3-1/2-34-213G	2-3/16			
page		POLYLOC / GREY	DELRIN	250 250	3-1/2-34-213G	2-3/16 2-3/16			
		POLYLOC / BLUE	BALL	250	3-1/2-34-314d 3-1/2-34-213P	2-3/16			
		CUSHION RUBBER	DELRIN	170	4-34-105	2-3/8		l	
		CUSHION RUBBER W/ SIDE PLATES*	BALL	170	4-34-452*	2-3/8			
		WELDED DISC / BLACK RUBBER	BALL	200	4-34-113	2-1/2			
		WELDED DISC / GREY RUBBER	BALL	200	4-34-113G	2-1/2			
		HARD RUBBER	DELRIN	250	4-34-106	2-3/8		3 1/	
		HARD RUBBER W/ SIDE PLATES*	BALL	250	4-34-462*	2-3/8			
		ADVANTAGE TPR / ROUND	DELRIN	250	4-34-314GD	2-1/2			
		ADVANTAGE TPR / ROUND	BALL	250	4-34-213GD	2-1/2		3 1/	
	1 1/4	WELDED DISC / POLYURETHANE	BALL	275	4-34-113P	2-1/2			
4		POLYLOC / GREY POLYLOC / GREY	BALL DELRIN	275 275	4-34-213G 4-34-314G	2-1/2 2-1/2	4 15/16	3 1	
-		POLYLOC / BLUE	BALL	275	4-34-213P	2-1/2			
		POLYOLEFIN	PLAIN	275	4-34-513	2-1/2			
		ADVANTAGE TPR / FLAT	DELRIN	300	4-34-314GF	2-1/2	4		
		ADVANTAGE TPR / FLAT	BALL	300	4-34-213GF	2-1/2		3 1/	
		ADVANTAGE HEAT ROUND	S.S. BALL	300	4-34-213RTR	2-1/2			
		ADVANTAGE HEAT FLAT	S.S. BALL	300	4-34-213RTF	2-1/2		İ	
		ADVANTAGE HEALTH	S.S. BALL	300	4-34-213MF	2-1/2			
	1 1/2	PHENOLIC HI-TEMP RESIN	PLAIN PLAIN	300 300	4-34-121 4-34-521HT	2-1/2 2-1/2			
		CUSHION RUBBER CONDUCTIVE CUSHION RUBBER	DELRIN SINTERED	200 200	5-34-105 5-34-105C	2-3/4 2-3/4			
		CUSHION RUBBER	BALL	200	5-34-152	2-3/4			
		CUSHION RUBBER W/ SIDE PLATES*	BALL	200	5-34-452*	2-3/4			
		WELDED DISC / BLACK RUBBER	BALL	200	5-34-113	3			
		WELDED DISC / GREY RUBBER	BALL	200	5-34-113G	3			
		ADVANTAGE TPR / ROUND	DELRIN	250	5-34-314GD	3			
		ADVANTAGE TPR / ROUND	BALL	250	5-34-213GD	3			
		HARD RUBBER	DELRIN	280	5-34-106	2-3/4			
		HARD RUBBER	BALL	280	5-34-162	2-3/4			
	1 1/4	HARD RUBBER W/ SIDE PLATES*	BALL	280	5-34-462*	2-3/4			
5	1 ./4	WELDED DISC / POLYURETHANE	BALL	300	5-34-113P	3	6 1/16	4	
•		POLYLOC / GREY	BALL	300	5-34-213G	3	0 710	3 1/2	
		POLYLOC / GREY	DELRIN	300	5-34-314G	3			
		POLYLOC / BLUE POLYOLEFIN	BALL PLAIN	300 300	5-34-213P 5-34-513	3			
		POLYOLEFIN	BALL	300	5-34-514	3			
		ADVANTAGE HEAT ROUND	S.S. BALL	300	5-34-213RTR	3			
		ADVANTAGE HEAT FLAT	S.S. BALL	300	5-34-213RTF	3			
		ADVANTAGE HEALTH	S.S. BALL	300	5-34-213MF	3			
		ADVANTAGE TPR / FLAT	DELRIN	325	5-34-314GF	3			
		ADVANTAGE TPR / FLAT	BALL	325	5-34-213GF	3			
	1 1/2	PHENOLIC	PLAIN	300	5-34-121	3			
	. / _	HI-TEMP RESIN	PLAIN	325	5-34-521NHT	3		<u> </u>	
		CUSHION RUBBER	DELRIN	220	6-34-105	3-1/8			
		CONDUCTIVE CUSHION RUBBER	SINTERED	220	6-34-105C	3-1/8			
		WELDED DISC / BLACK RUBBER WELDED DISC / GREY RUBBER	BALL BALL	250 250	6-34-113 6-34-113G	3-3/4 3-3/4			
		HARD RUBBER	DELRIN	300	6-34-1136	3-3/4			
		HARD RUBBER	BALL	300	6-34-162	3-1/8			
		WELDED DISC / POLYURETHANE	BALL	300	6-34-113P	3-1/6			
	1 1/4	ADVANTAGE TPR / ROUND	DELRIN	300	6-34-314GD	3-3/4			
	1 7 7	ADVANTAGE TPR / ROUND	BALL	300	6-34-213GD	3-3/4	7 1/16	41	
6			BALL	300	6-34-213G	3-3/4	,,,,	' '	
6		POLYLOC / GREY	DALL						I
6		POLYLOC / GREY POLYLOC / GREY	DELRIN	300	6-34-314G	3-3/4			
6			DELRIN BALL		6-34-314G 6-34-213P	3-3/4 3-3/4			
6		POLYLOC / GREY POLYLOC / BLUE ADVANTAGE HEAT ROUND	DELRIN BALL S.S. BALL	300 300 325	6-34-213P 6-34-213RTR	3-3/4 3-3/4			
6		POLYLOC / GREY POLYLOC / BLUE ADVANTAGE HEAT ROUND ADVANTAGE HEAT FLAT	DELRIN BALL S.S. BALL S.S. BALL	300 300 325 325	6-34-213P 6-34-213RTR 6-34-213RTF	3-3/4 3-3/4 3-3/4			
6		POLYLOC / GREY POLYLOC / BLUE ADVANTAGE HEAT ROUND	DELRIN BALL S.S. BALL	300 300 325	6-34-213P 6-34-213RTR	3-3/4 3-3/4			

^{*} Grey tread wheels are available (consult factory).

Threaded Stem

Capacity to 325 pounds each

FEATURES

- Finish: bright zinc plating to resist rust and corrosion.
- Design: heavy gauge cold rolled steel, formed for strength.
- ✓ Dust Cap: all swivel models feature dust cap which protects swivel raceway bearings and improves performance.
- ✓ Swivel Construction: double ball bearing with hardened raceways.
- ✓ Axle: 3/8" diameter bolt with lock nut.
- King Pin: 1/2" steel rivet, hydraulically upset.

CASTER OPTIONS

- ✓ Bright Nickel Plating: to order, add "5" to body of model number (Example: 5-365-105), Other finishes available, see page 13.
- ✓ PosiLoc® Brake: all stainless steel construction. To order, add "PL" to end of model number (not available on 2-1/2"

VertiLoc® Brake: to order, add



wheel models).

"VL" to end of model number (not available on 2-1/2" wheel models).

- ✓ Precision Ball Wheel Bearing: Sealed precision ball bearing available for most wheels-consult factory.
- ✓ Swivel Grease Seal: Includes zerk grease fitting in dust cap. To order, add "GS" to end of model

number.

Thread Guards: See page 94 for thread guard availability.



5-36-113P STEM 2 (shown in photo)

MOUNTING OPTIONS

36 Standard Stem Sizes: to order, specify stem code number and add to end of caster model number (Example: 5-36-213G STEM 1).

Stem Code	Stem Sizes
STEM 1	1/2" dia. –13 x 3/4" long
STEM 2	1/2" dia. –13 x 1" long
STEM 3	1/2" dia. –13 x 1-1/2" long
STEM 4	1/2" dia. –13 x 1-1/2" long 1/2" dia. –20 x 3/4" long
STEM 5	1/2" dia. –20 x 2-1/4" long
STEM 6	5/8" dia. –11 x 1-1/4" long
STEM 7	5/8" dia. – 18 x 1-3/4" long
STFM 8	3/4" dia. – 10 x 1" long

38 Pipe Stem Sizes: to order, specify stem code number and add to end of caster model number (Example: 5-38-213G STEM 1).



Stem Code	Stem Sizes
STEM 2	3/4" Pipe Thread (1" actual stem diameter)
STEM 3	1" Pipe Thread (1-1/4" actual stem diameter)
STEM 4	1-1/4" Pipe Thread (1-1/2" actual stem diameter)

WHEEL OPTIONS





Conductive











Advantage











Polyolefin



Phenolic





Grey or Blue Resin

Hard Rubber	Rubber	Hard Rubber TPR Round Heat	Flat or	Health ntimicrobial	Blue Poly, Black or Grey Rubber	Tolyolollil	THOHOIO	Grey o
Wheel Diameter (Inches)	Tread Width (Inches)	Wheel Type	Bearing	Capacity (Pounds)	Threaded Stem Model Number	Approximate Weight (Pounds)	Load Height (Inches)	Swivel Radius (Inches)
2 1/2	1 1/4	CUSHION RUBBER HARD RUBBER POLYOLEFIN	DELRIN DELRIN PLAIN	140 210 210	2-1/2-36-105 2-1/2-36-106 2-1/2-36-513	1-11/16 1-11/16 1-11/16	3 7/16	2 3/4
3	1 1/4	CUSHION RUBBER CUSHION RUBBER HARD RUBBER HARD RUBBER POLYOLEFIN PHENOLIC	DELRIN BALL DELRIN BALL PLAIN PLAIN	150 150 220 220 250 300	3-36-105 3-36-152 3-36-106 3-36-162 3-36-521 3-36-121	1-3/4 1-3/4 1-3/4 1-3/4 1-3/4	3 15/16	3
3 1/2 Continues next page	1 1/4	CUSHION RUBBER CUSHION RUBBER W/ SIDE PLATES* WELDED DISC / BLACK RUBBER WELDED DISC / GREY RUBBER ADVANTAGE TPR / ROUND ADVANTAGE TPR / ROUND ADVANTAGE HEAT ROUND ADVANTAGE HEAT FLAT ADVANTAGE HEALTH	DELRIN BALL BALL BALL DELRIN BALL S.S. BALL S.S. BALL S.S. BALL	160 160 200 225 225 225 225 225 225 225	3-1/2-36-105 3-1/2-36-452* 3-1/2-36-113 3-1/2-36-113G 3-1/2-36-314GD 3-1/2-36-213GD 3-1/2-36-213RTR 3-1/2-36-213RTF 3-1/2-36-213RTF	2 2-3/16 2-3/16 2-3/16 2-3/16 2-3/16 2-3/16 2-3/16	4 7/16	3 1/4

Wheel liameter Inches)	Tread Width (Inches)	Wheel Type	Bearing	Capacity (Pounds)	Threaded Stem Model Number	Approximate Weight (Pounds)	Load Height (Inches)		
		HARD RUBBER	DELRIN	230	3-1/2-36-106	2			
		HARD RUBBER W/ SIDE PLATES*	BALL	230	3-1/2-36-462*	2-3/16			
3 1/2		POLYOLEFIN	PLAIN	250	3-1/2-36-513	2-3/16		3 1/4 4 1/2	
		HI-TEMP RESIN	PLAIN	250	3-1/2-36-521HTN	2-1/2			
ontinues	1 1/4	WELDED DISC / POLYURETHANE	BALL	250	3-1/2-36-113P	2-3/16	4 7/16	3 1/	
from	. , .	ADVANTAGE TPR / FLAT	DELRIN	250	3-1/2-36-314GF	2-3/16	1 710		
orevoius		ADVANTAGE TPR / FLAT POLYLOC / GREY	BALL BALL	250	3-1/2-36-213GF	2-3/16 2-3/16			
page		POLYLOC / GREY	DELRIN	250 250	3-1/2-36-213G 3-1/2-36-314G	2-3/16			
		POLYLOC / BLUE	BALL	250	3-1/2-36-213P	2-3/16			
		CUSHION RUBBER	DELRIN	170	4-36-105	2-3/8	I	l	
		CUSHION RUBBER W/ SIDE PLATES*	BALL	170	4-36-452*	2-3/8			
		WELDED DISC / BLACK RUBBER	BALL	200	4-36-113	2-1/2			
		WELDED DISC / GREY RUBBER	BALL	200	4-36-113G	2-1/2			
		HARD RUBBER	DELRIN	250	4-36-106	2-3/8		3 1/	
		HARD RUBBER W/ SIDE PLATES*	BALL	250	4-36-462*	2-3/8			
		ADVANTAGE TPR / ROUND	DELRIN	250	4-36-314GD	2-1/2			
		ADVANTAGE TPR / ROUND	BALL	250	4-36-213GD	2-1/2		3 1/	
	1 1/4	WELDED DISC / POLYURETHANE	BALL	275	4-36-113P	2-1/2			
4		POLYLOC / GREY POLYLOC / GREY	BALL DELRIN	275 275	4-36-213G 4-36-314G	2-1/2 2-1/2	4 15/16	3 1	
		POLYLOC / BLUE	BALL	275	4-36-213P	2-1/2			
		POLYOLEFIN	PLAIN	275	4-36-513	2-1/2			
		ADVANTAGE TPR / FLAT	DELRIN	300	4-36-314GF	2-1/2			
		ADVANTAGE TPR / FLAT	BALL	300	4-36-213GF	2-1/2			
		ADVANTAGE HEAT ROUND	S.S. BALL	300	4-36-213RTR	2-1/2			
		ADVANTAGE HEAT FLAT	S.S. BALL	300	4-36-213RTF	2-1/2			
		ADVANTAGE HEALTH	S.S. BALL	300	4-36-213MF	2-1/2			
	1 1/2	PHENOLIC HI-TEMP RESIN	PLAIN PLAIN	300 300	4-36-121 4-36-521HT	2-1/2 2-1/2			
		CUSHION RUBBER CONDUCTIVE CUSHION RUBBER	DELRIN SINTERED	200 200	5-36-105 5-36-105C	2-3/4 2-3/4			
		CUSHION RUBBER	BALL	200	5-36-152	2-3/4			
		CUSHION RUBBER W/ SIDE PLATES*	BALL	200	5-36-452*	2-3/4			
		WELDED DISC / BLACK RUBBER	BALL	200	5-36-113	3			
		WELDED DISC / GREY RUBBER	BALL	200	5-36-113G	3			
		ADVANTAGE TPR / ROUND	DELRIN	250	5-36-314GD	3			
		ADVANTAGE TPR / ROUND	BALL	250	5-36-213GD	3			
		HARD RUBBER	DELRIN	280	5-36-106	2-3/4			
		HARD RUBBER	BALL	280	5-36-162	2-3/4			
	1 1/4	HARD RUBBER W/ SIDE PLATES*	BALL	280	5-36-462*	2-3/4			
5	1 -/ -	WELDED DISC / POLYURETHANE	BALL	300	5-36-113P	3	6 1/16	4	
		POLYLOC / GREY	BALL	300	5-36-213G	3	0 ,	3 1/2	
		POLYLOC / GREY POLYLOC / BLUE	DELRIN	300	5-36-314G	3			
		POLYOLEFIN	BALL PLAIN	300 300	5-36-213P 5-36-513	3			
		POLYOLEFIN	BALL	300	5-36-514	3			
		ADVANTAGE HEAT ROUND	S.S. BALL	300	5-36-213RTR	3			
		ADVANTAGE HEAT FLAT	S.S. BALL	300	5-36-213RTF	3			
		ADVANTAGE HEALTH	S.S. BALL	300	5-36-213MF	3			
		ADVANTAGE TPR / FLAT	DELRIN	325	5-36-314GF	3	1		
		ADVANTAGE TPR / FLAT	BALL	325	5-36-213GF	3			
	1 1/2	PHENOLIC	PLAIN	300	5-36-121	3			
	. / _	HI-TEMP RESIN	PLAIN	325	5-36-521NHT	3			
		CUSHION RUBBER	DELRIN	220	6-36-105	3-1/8			
		CONDUCTIVE CUSHION RUBBER WELDED DISC / BLACK RUBBER	SINTERED	220	6-36-105C	3-1/8			
		WELDED DISC / GREY RUBBER	BALL BALL	250 250	6-36-113 6-36-113G	3-3/4 3-3/4			
		HARD RUBBER	DELRIN	300	6-36-106	3-3/4			
		HARD RUBBER	BALL	300	6-36-162	3-1/8			
		WELDED DISC / POLYURETHANE	BALL	300	6-36-113P	3-3/4			
	1 1/4	ADVANTAGE TPR / ROUND	DELRIN	300	6-36-314GD	3-3/4			
6	. , .	ADVANTAGE TPR / ROUND	BALL	300	6-36-213GD	3-3/4	7 1/16	4 1	
6		POLYLOC / GREY	BALL	300	6-36-213G	3-3/4		'	
		POLYLOC / GREY	DELRIN	300	6-36-314G	3-3/4			
		POLYLOC / BLUE	BALL	300	6-36-213P	3-3/4			
		ADVANTAGE HEAT ROUND	S.S. BALL	325	6-36-213RTR	3-3/4			
		ADVANTAGE HEAT ROUND ADVANTAGE HEAT FLAT	S.S. BALL S.S. BALL	325	6-36-213RTF	3-3/4			
		ADVANTAGE HEAT ROUND	S.S. BALL						

^{*} Grey tread wheels are available (consult factory).

Hollow Kingpin

Capacity to 325 pounds each

FEATURES

- Finish: bright zinc plating to resist rust and corrosion.
- Design: heavy gauge cold rolled steel, formed for strength.
- ✓ Dust Cap: all swivel models feature dust cap which protects swivel raceway bearings and improves performance.
- ✓ Swivel Construction: double ball bearing with hardened raceways.
- ✓ Axle: 3/8" diameter bolt with lock nut.
- King Pin: 1/2" hollow rivet, hydraulically upset.

CASTER OPTIONS

- ✓ Bright Nickel Plating: to order, add "5" to body of model number (Example: 5-3S5-105). Other finishes available, see page 13.
- ✓ PosiLoc® Brake: all stainless steel construction. To order, add "PL" to end of model number (not available on 2-1/2"

VertiLoc® Brake: to order, add



wheel models)

"VL" to end of model number (not available on 2-1/2" wheel models).

- ✓ Precision Ball Wheel Bearing: Sealed precision ball bearing available for most wheels-consult factory.
- ✓ Swivel Grease Seal: Includes zerk grease fitting in dust cap. To order, add "GS" to end of model

number.

Thread Guards: See page 94 for thread guard availability.



5-3S-314GF (shown in photo)

MOUNTING OPTIONS

Hollow kingpin casters are designed to accept a 3/8" diameter bolt or other stem type.

WHEEL OPTIONS





Rubber





Hard Rubber



TPR Round



Heat Flat or







Blue Poly, Black





Phenolic

Polyolefin





Rubber		w/Side Plates and Flat Ri	ouna Ar	ntimicrobiai	or Grey Rubber			
Wheel Diameter (Inches)	Tread Width (Inches)	Wheel Type	Bearing	Capacity (Pounds)	Hollow Kingpin Model Number	Approximate Weight (Pounds)	Load Height (Inches)	Swivel Radius (Inches)
		CUSHION RUBBER	DELRIN	140	2-1/2-3S-105	1-11/16	- 7/	201
2 1/2	1 1/4	HARD RUBBER	DELRIN	210	2-1/2-3S-106	1-11/16	3 7/16	2 3/4
		POLYOLEFIN	PLAIN	210	2-1/2-3S-513	1-11/16		
		CUSHION RUBBER	DELRIN	150	3-3S-105	1-3/4		
		CUSHION RUBBER	BALL	150	3-3S-152	1-3/4		
_	1 1/4	HARD RUBBER	DELRIN	220	3-3S-106	1-3/4	- 451	
3	. , .	HARD RUBBER	BALL	220	3-3S-162	1-3/4	3 15/16	3
		POLYOLEFIN	PLAIN	250	3-3S-521	1-3/4		
	1 1/2	PHENOLIC	PLAIN	300	3-3S-121	1-3/4		
		CUSHION RUBBER	DELRIN	160	3-1/2-3S-105	2		
		CUSHION RUBBER W/ SIDE PLATES*	BALL	160	3-1/2-3S-103 3-1/2-3S-452*	2		
2 1/0		WELDED DISC / BLACK RUBBER	BALL	200	3-1/2-3S-113	2-3/16		
3 1/2		WELDED DISC / BLACK RUBBER	BALL	225	3-1/2-3S-113 3-1/2-3S-113G	2-3/16		
	1 1/4						17/10	3 1/4
Continues	1 1/4	ADVANTAGE TPR / ROUND	DELRIN	225	3-1/2-3S-314GD	2-3/16	4 7/16	3 1/4
next page		ADVANTAGE TPR / ROUND	BALL	225	3-1/2-3S-213GD	2-3/16		
		ADVANTAGE HEAT ROUND	S.S. BALL	225	3-1/2-3S-213RTR	2-3/16		
		ADVANTAGE HEAT FLAT	S.S. BALL	225	3-1/2-3S-213RTF	2-3/16		
		ADVANTAGE HEALTH	S.S. BALL	225	3-1/2-3S-213MF	2-3/16		

Wheel iameter Inches)	Tread Width (Inches)	Wheel Type	Bearing	Capacity (Pounds)	Hollow Kingpin Model Number	Approximate Weight (Pounds)	Load Height (Inches)		
i		HARD RUBBER	DELRIN	230	3-1/2-3S-106	2			
_		HARD RUBBER W/ SIDE PLATES*	BALL	230	3-1/2-3S-462*	2-3/16			
3 1/2		POLYOLEFIN	PLAIN	250	3-1/2-3S-513	2-3/16		3 1/4 4	
		HI-TEMP RESIN	PLAIN	250	3-1/2-3S-521HTN	2-1/2			
Continues	1 1/4	WELDED DISC / POLYURETHANE	BALL	250	3-1/2-3S-113P	2-3/16	4 7/16	3 1/	
from		ADVANTAGE TPR / FLAT ADVANTAGE TPR / FLAT	DELRIN BALL	250 250	3-1/2-3S-314GF 3-1/2-3S-213GF	2-3/16 2-3/16			
prevoius		POLYLOC / GREY	BALL	250	3-1/2-3S-213G	2-3/16			
page		POLYLOC / GREY	DELRIN	250	3-1/2-3S-213G	2-3/16			
		POLYLOC / BLUE	BALL	250	3-1/2-3S-213P	2-3/16			
		CUSHION RUBBER	DELRIN	170	4-3S-105	2-3/8			
		CUSHION RUBBER W/ SIDE PLATES*	BALL	170	4-3S-452*	2-3/8			
		WELDED DISC / BLACK RUBBER	BALL	200	4-3S-113	2-1/2			
		WELDED DISC / GREY RUBBER	BALL	200	4-3S-113G	2-1/2			
		HARD RUBBER	DELRIN	250	4-3S-106	2-3/8		3 1/	
		HARD RUBBER W/ SIDE PLATES*	BALL	250	4-3S-462*	2-3/8			
		ADVANTAGE TPR / ROUND	DELRIN	250	4-3S-314GD	2-1/2			
		ADVANTAGE TPR / ROUND	BALL	250	4-3S-213GD	2-1/2		3 1/	
	1 1/4	WELDED DISC / POLYURETHANE	BALL	275	4-3S-113P	2-1/2			
4		POLYLOC / GREY POLYLOC / GREY	BALL DELRIN	275 275	4-3S-213G 4-3S-314G	2-1/2 2-1/2	4 15/16	3 1	
-		POLYLOC / BLUE	BALL	275	4-3S-213P	2-1/2			
		POLYOLEFIN	PLAIN	275	4-3S-513	2-1/2		3 1/2 3 1/2	
		ADVANTAGE TPR / FLAT	DELRIN	300	4-3S-314GF	2-1/2			
		ADVANTAGE TPR / FLAT	BALL	300	4-3S-213GF	2-1/2			
		ADVANTAGE HEAT ROUND	S.S. BALL	300	4-3S-213RTR	2-1/2			
		ADVANTAGE HEAT FLAT	S.S. BALL	300	4-3S-213RTF	2-1/2		İ	
		ADVANTAGE HEALTH	S.S. BALL	300	4-3S-213MF	2-1/2			
	1 1/2	PHENOLIC HI-TEMP RESIN	PLAIN PLAIN	300 300	4-3S-121 4-3S-521HT	2-1/2 2-1/2	Į.		
		HI-TEIMF NESIN		300					
		CUSHION RUBBER	DELRIN	200	5-3S-105	2-3/4			
		CONDUCTIVE CUSHION RUBBER CUSHION RUBBER	SINTERED	200	5-3S-105C 5-3S-152	2-3/4 2-3/4	6 1/16		
		CUSHION RUBBER W/ SIDE PLATES*	BALL	200	5-3S-452*	2-3/4			
		WELDED DISC / BLACK RUBBER	BALL	200	5-3S-113	3			
		WELDED DISC / GREY RUBBER	BALL	200	5-3S-113G	3			
		ADVANTAGE TPR / ROUND	DELRIN	250	5-3S-314GD	3			
		ADVANTAGE TPR / ROUND	BALL	250	5-3S-213GD	3			
		HARD RUBBER	DELRIN	280	5-3S-106	2-3/4		İ	
		HARD RUBBER	BALL	280	5-3S-162	2-3/4			
	1 1/4	HARD RUBBER W/ SIDE PLATES*	BALL	280	5-3S-462*	2-3/4			
5	1 1/4	WELDED DISC / POLYURETHANE	BALL	300	5-3S-113P	3	6 1/16	1	
.		POLYLOC / GREY	BALL	300	5-3S-213G	3	0 710	'	
		POLYLOC / GREY	DELRIN	300	5-3S-314G	3		3 1/2	
		POLYLOC / BLUE	BALL	300	5-3S-213P	3			
		POLYOLEFIN POLYOLEFIN	PLAIN BALL	300 300	5-3S-513 5-3S-514	3			
		ADVANTAGE HEAT ROUND	S.S. BALL	300	5-3S-213RTR	3			
		ADVANTAGE HEAT FLAT	S.S. BALL	300	5-3S-213RTF	3			
		ADVANTAGE HEALTH	S.S. BALL	300	5-3S-213MF	3			
		ADVANTAGE TPR / FLAT	DELRIN	325	5-3S-314GF	3			
		ADVANTAGE TPR / FLAT	BALL	325	5-3S-213GF	3			
Ī	1 1/2	PHENOLIC	PLAIN	300	5-3S-121	3			
	1 /2	HI-TEMP RESIN	PLAIN	325	5-3S-521NHT	3			
		CUSHION RUBBER	DELRIN	220	6-3S-105	3-1/8			
		CONDUCTIVE CUSHION RUBBER	SINTERED	220	6-3S-105C	3-1/8			
		WELDED DISC / BLACK RUBBER	BALL	250	6-3S-113 6-3S-113G	3-3/4			
		WELDED DISC / GREY RUBBER HARD RUBBER	BALL DELRIN	250 300	6-3S-113G	3-3/4 3-1/8			
				300	6-3S-162	3-1/8		3 1,	
			RAII	1 300	10 00 104	J-1/0			
		HARD RUBBER	BALL BALL	300	6-3S-113P	3-3/4	4		
	1 1/4	HARD RUBBER WELDED DISC / POLYURETHANE	BALL	300 300	6-3S-113P 6-3S-314GD	3-3/4 3-3/4			
6	1 1/4	HARD RUBBER		300 300 300	6-3S-314GD	3-3/4 3-3/4 3-3/4	7 1/16	41	
6	1 1/4	HARD RUBBER WELDED DISC / POLYURETHANE ADVANTAGE TPR / ROUND	BALL DELRIN	300		3-3/4	7 1/16	4 1,	
6	1 1/4	HARD RUBBER WELDED DISC / POLYURETHANE ADVANTAGE TPR / ROUND ADVANTAGE TPR / ROUND	BALL DELRIN BALL	300 300	6-3S-314GD 6-3S-213GD	3-3/4 3-3/4	7 1/16	4 1,	
6	1 1/4	HARD RUBBER WELDED DISC / POLYURETHANE ADVANTAGE TPR / ROUND ADVANTAGE TPR / ROUND POLYLOC / GREY	BALL DELRIN BALL BALL	300 300 300	6-3S-314GD 6-3S-213GD 6-3S-213G	3-3/4 3-3/4 3-3/4	7 1/16	4 1,	
6	1 1/4	HARD RUBBER WELDED DISC / POLYURETHANE ADVANTAGE TPR / ROUND ADVANTAGE TPR / ROUND POLYLOC / GREY POLYLOC / GREY	BALL DELRIN BALL BALL DELRIN	300 300 300 300	6-3S-314GD 6-3S-213GD 6-3S-213G 6-3S-314G	3-3/4 3-3/4 3-3/4 3-3/4 3-3/4	7 1/16	4 1,	
6	1 1/4	HARD RUBBER WELDED DISC / POLYURETHANE ADVANTAGE TPR / ROUND ADVANTAGE TPR / ROUND POLYLOC / GREY POLYLOC / GREY POLYLOC / BLUE ADVANTAGE HEAT ROUND ADVANTAGE HEAT FLAT	BALL DELRIN BALL BALL DELRIN BALL S.S. BALL S.S. BALL	300 300 300 300 300 325 325	6-3S-314GD 6-3S-213GD 6-3S-213G 6-3S-314G 6-3S-213P 6-3S-213RTR 6-3S-213RTF	3-3/4 3-3/4 3-3/4 3-3/4 3-3/4 3-3/4 3-3/4	7 1/16	4 1,	
6	1 1/4	HARD RUBBER WELDED DISC / POLYURETHANE ADVANTAGE TPR / ROUND ADVANTAGE TPR / ROUND POLYLOC / GREY POLYLOC / GREY POLYLOC / BLUE ADVANTAGE HEAT ROUND	BALL DELRIN BALL BALL DELRIN BALL S.S. BALL	300 300 300 300 300 325	6-3S-314GD 6-3S-213GD 6-3S-213G 6-3S-314G 6-3S-213P 6-3S-213RTR	3-3/4 3-3/4 3-3/4 3-3/4 3-3/4	7 1/16	4 1,	

^{*} Grey tread wheels are available (consult factory).

Expanding Adapter Stem

Capacity to 325 pounds each

FEATURES

- Finish: bright zinc plating to resist rust and corrosion.
- ✓ Design: heavy gauge cold rolled steel, formed for strength.
- ✓ Dust Cap: all swivel models feature dust cap which protects swivel raceway bearings and improves performance.
- ✓ Swivel Construction: double ball bearing with hardened raceways.
- ✓ Axle: 3/8" diameter bolt with lock nut.
- King Pin: 1/2" steel rivet, hydraulically upset.

CASTER OPTIONS

- Bright Nickel Plating: to order, add "5" to body of model number (Example: 5-405-105), Other finishes available, see page 13.
- ✓ PosiLoc® Brake: all stainless steel construction. To order, add "PL" to end of model number (not

wheel models).

VertiLoc® Brake: to order, add



"VL" to end of model number (not available on 2-1/2" wheel models).

available on 2-1/2"

- **Precision Ball Wheel Bearing:** Sealed precision ball bearing available for most wheels-consult factory.
- ✓ Swivel Grease Seal: Includes zerk grease fitting in dust cap. To order, add



number. Thread Guards: See page 94 for thread guard availability.


MOUNTING OPTIONS

Rubber bushing expands inside of tubing as 3/4" nut beneath lower raceway is turned with wrench. Plastic bushing on bottom of stem provides stability for stem inside of tubing for tight, permanent fit.

See chart at right for adapter sizes and matching tube sizes. To order, add adapter number to end of model number (example: 5-40-105 9).

Threaded stem size (less adapter): 1/2" diameter x 2- 3/4" long.

Adapter Number	Tubing I.D. (inches)
9	3/4"
11	7/8"
13	1"
15	1-1/8"
17 B	1-3/16"
19 C	1-3/8"
19 A	1-1/2"
21	1-7/8"



5-40-452 19A

(shown in photo)



























Cushion or

Conductive

Cushion or Hard Rubber

Advantage TPR Round

Advantage Heat Flat or

Advantage Health

Welded Disc Blue Poly, Black

Polyolefin Phenolic

Grey or Blue

Resin

Rubber		w/Side Plates and Flat Ro	ound Ai	ntimicrobial	or Grey Rubber			
Wheel Diameter (Inches)	Tread Width (Inches)	Wheel Type	Bearing	Capacity (Pounds)	Expanding Adapter Stem Model Number	Approximate Weight (Pounds)	Load Height (Inches)	Swivel Radius (Inches)
2 1/2	1 1/4	CUSHION RUBBER HARD RUBBER POLYOLEFIN	DELRIN DELRIN PLAIN	140 210 210	2-1/2-40-105 2-1/2-40-106 2-1/2-40-513	1-11/16 1-11/16 1-11/16	3 7/16	2 3/4
3	1 ¹ / ₄	CUSHION RUBBER CUSHION RUBBER HARD RUBBER HARD RUBBER POLYOLEFIN PHENOLIC	DELRIN BALL DELRIN BALL PLAIN PLAIN	150 150 220 220 250 300	3-40-105 3-40-152 3-40-106 3-40-162 3-40-521 3-40-121	1-3/4 1-3/4 1-3/4 1-3/4 1-3/4	3 15/16	3
3 1/2 Continues next page	1 1/4	CUSHION RUBBER CUSHION RUBBER W/ SIDE PLATES* WELDED DISC / BLACK RUBBER WELDED DISC / GREY RUBBER ADVANTAGE TPR / ROUND ADVANTAGE TPR / ROUND ADVANTAGE HEAT ROUND ADVANTAGE HEAT FLAT ADVANTAGE HEALTH	DELRIN BALL BALL DELRIN BALL S.S. BALL S.S. BALL S.S. BALL	160 160 200 225 225 225 225 225 225 225	3-1/2-40-105 3-1/2-40-452* 3-1/2-40-113 3-1/2-40-113G 3-1/2-40-213GD 3-1/2-40-213GD 3-1/2-40-213RTF 3-1/2-40-213RTF 3-1/2-40-213MF	2 2 2-3/16 2-3/16 2-3/16 2-3/16 2-3/16 2-3/16	4 7/16	3 1/4

Wheel liameter Inches)	Tread Width (Inches)	Wheel Type	Bearing	Capacity (Pounds)	Expanding Adapter Stem Model Number	Approximate Weight (Pounds)	Load Height (Inches)		
		HARD RUBBER	DELRIN	230	3-1/2-40-106	2			
		HARD RUBBER W/ SIDE PLATES*	BALL	230	3-1/2-40-462*	2-3/16			
3 1/2		POLYOLEFIN	PLAIN	250	3-1/2-40-513	2-3/16		3 1/4 4	
		HI-TEMP RESIN	PLAIN	250	3-1/2-40-521HTN	2-1/2			
ontinues	1 1/4	WELDED DISC / POLYURETHANE	BALL	250	3-1/2-40-113P	2-3/16	4 7/16	3 1/	
from		ADVANTAGE TPR / FLAT ADVANTAGE TPR / FLAT	DELRIN BALL	250 250	3-1/2-40-314GF	2-3/16 2-3/16			
prevoius		POLYLOC / GREY	BALL	250	3-1/2-40-213GF 3-1/2-40-213G	2-3/16			
page		POLYLOC / GREY	DELRIN	250	3-1/2-40-314G	2-3/16			
		POLYLOC / BLUE	BALL	250	3-1/2-40-213P	2-3/16			
		CUSHION RUBBER	DELRIN	170	4-40-105	2-3/8	l	l	
		CUSHION RUBBER W/ SIDE PLATES*	BALL	170	4-40-452*	2-3/8			
		WELDED DISC / BLACK RUBBER	BALL	200	4-40-113	2-1/2			
		WELDED DISC / GREY RUBBER	BALL	200	4-40-113G	2-1/2		İ	
		HARD RUBBER	DELRIN	250	4-40-106	2-3/8		3 1/	
		HARD RUBBER W/ SIDE PLATES*	BALL	250	4-40-462*	2-3/8			
		ADVANTAGE TPR / ROUND	DELRIN	250	4-40-314GD	2-1/2			
		ADVANTAGE TPR / ROUND	BALL	250	4-40-213GD	2-1/2		3 1/	
	1 1/4	WELDED DISC / POLYURETHANE	BALL	275	4-40-113P	2-1/2			
4		POLYLOC / GREY POLYLOC / GREY	BALL DELRIN	275 275	4-40-213G 4-40-314G	2-1/2 2-1/2	4 15/16	3 1	
		POLYLOC / BLUE	BALL	275	4-40-213P	2-1/2			
		POLYOLEFIN	PLAIN	275	4-40-513	2-1/2			
		ADVANTAGE TPR / FLAT	DELRIN	300	4-40-314GF	2-1/2			
		ADVANTAGE TPR / FLAT	BALL	300	4-40-213GF	2-1/2		3 1/	
		ADVANTAGE HEAT ROUND	S.S. BALL	300	4-40-213RTR	2-1/2			
		ADVANTAGE HEAT FLAT	S.S. BALL	300	4-40-213RTF	2-1/2		İ	
L		ADVANTAGE HEALTH	S.S. BALL	300	4-40-213MF	2-1/2			
	1 1/2	PHENOLIC	PLAIN	300	4-40-121	2-1/2			
		HI-TEMP RESIN	PLAIN	300	4-40-521HT	2-1/2			
		CUSHION RUBBER	DELRIN	200	5-40-105	2-3/4			
		CONDUCTIVE CUSHION RUBBER	SINTERED	200	5-40-105C	2-3/4			
		CUSHION RUBBER	BALL	200	5-40-152	2-3/4	6 1/16		
		CUSHION RUBBER W/ SIDE PLATES*	BALL BALL	200 200	5-40-452*	2-3/4			
		WELDED DISC / BLACK RUBBER WELDED DISC / GREY RUBBER	BALL	200	5-40-113 5-40-113G	3			
		ADVANTAGE TPR / ROUND	DELRIN	250	5-40-314GD	3			
		ADVANTAGE TPR / ROUND	BALL	250	5-40-213GD	3			
		HARD RUBBER	DELRIN	280	5-40-106	2-3/4			
		HARD RUBBER	BALL	280	5-40-162	2-3/4			
	1 1/4	HARD RUBBER W/ SIDE PLATES*	BALL	280	5-40-462*	2-3/4			
5	I 1/4	WELDED DISC / POLYURETHANE	BALL	300	5-40-113P	3	6 1/16	1	
ט		POLYLOC / GREY	BALL	300	5-40-213G	3	0 1/10	4	
		POLYLOC / GREY	DELRIN	300	5-40-314G	3		3 1/2	
		POLYLOC / BLUE	BALL	300	5-40-213P	3			
		POLYOLEFIN	PLAIN	300	5-40-513	3			
		POLYOLEFIN ADVANTAGE HEAT ROUND	BALL	300	5-40-514	3			
		ADVANTAGE HEAT FLAT	S.S. BALL S.S. BALL	300 300	5-40-213RTR 5-40-213RTF	3			
		ADVANTAGE HEALTH	S.S. BALL	300	5-40-213MF	3			
		ADVANTAGE TPR / FLAT	DELRIN	325	5-40-314GF	3		4	
		ADVANTAGE TPR / FLAT	BALL	325	5-40-213GF	3			
	1 1/2	PHENOLIC	PLAIN	300	5-40-121	3			
	1 '/2	HI-TEMP RESIN	PLAIN	325	5-40-521NHT	3			
		CUSHION RUBBER	DELRIN	220	6-40-105	3-1/8			
		CONDUCTIVE CUSHION RUBBER	SINTERED	220	6-40-105C	3-1/8			
		WELDED DISC / BLACK RUBBER	BALL	250	6-40-113	3-3/4			
		WELDED DISC / GREY RUBBER	BALL	250	6-40-113G	3-3/4			
		HARD RUBBER	DELRIN	300	6-40-106	3-1/8			
		HARD RUBBER	BALL	300	6-40-162	3-1/8			
	1 1/4	WELDED DISC / POLYURETHANE ADVANTAGE TPR / ROUND	BALL DELRIN	300	6-40-113P	3-3/4 3-3/4			
6	1 1/4	ADVANTAGE TPR / ROUND	BALL	300 300	6-40-314GD 6-40-213GD	3-3/4	7 1/16	11	
U		POLYLOC / GREY	BALL	300	6-40-213G	3-3/4	01/1	4 '	
•		POLYLOC / GREY	DELRIN	300	6-40-314G	3-3/4			
		POLYLOC / BLUE	BALL	300	6-40-213P	3-3/4			
				, 555	,	, , , , ,	1		
		ADVANTAGE HEAT ROUND	S.S. BALL	325	6-40-213RTR	3-3/4			
				325 325	6-40-213RTR 6-40-213RTF	3-3/4 3-3/4			
		ADVANTAGE HEAT ROUND	S.S. BALL						

^{*} Grey tread wheels are available (consult factory).

Top Plate Total Lock • Swivel Lock

Capacity to 325 pounds each

FEATURES

- Finish: bright nickel plated for attractive appearance and rust and corrosion resistance.
- Design: heavy gauge cold rolled steel, formed for strength.
- Dust Cap: all swivel models feature dust cap which protects swivel raceway bearings and improves performance.
- Swivel Construction: double ball bearing with hardened raceways.
- Axle: 3/8" diameter bolt with lock nut.
- King Pin: 1/2" steel rivet, hydraulically upset.

CASTER OPTIONS

- 2-position and 4-position Swivel Locks: available in 90° intervals – consult factory.
- Precision Ball Wheel Bearing: Sealed precision ball bearing available for most wheels – consult factory.
- Thread Guards: See page 94 for thread guard availability.
- Optional Top Plate Sizes: variety of top plate sizes available – consult factory.
- Grease Seal: Upper raceway.



SWIVEL LOCK 5-50-213G SL1 (shown in photo) TOTAL LOCK 5-50-213GD TL (shown in photo)

MOUNTING OPTIONS

Top Plate Sizes (swivel & rigid)

Top Plate Size	Bolt Hole Spacing	Mounting Bolt Size
2-3/8" x 3-5/8"	1-3/4" x 3"	5/16"

Total Lock – simultaneously locks swivel and wheel in any position. Thermoplastic brake pedal is maintenance-free and provides positive locking force.

Swivel Lock (1-position) – swivel locks in trailing position at 180° while wheel spins freely. Thermoplastic brake pedal is maintenance-free and provides positive locking force.

WHEEL OPTIONS







Advantage TPR Flat



Advantage Health Antimicrobial



Welded Disc Blue Poly, Black or Grey Rubber



PolyLoc Grey or Blue

Total Lock & Swivel Lock Models

Wheel Diameter (Inches)	Tread Width (Inches)	Wheel Type	Bearing	Capacity (Pounds)	Total Lock Model Number	Swivel Lock Model Number	Approximate Weight (Pounds)	Load Height (Inches)	Swivel Radius (Inches)
		WELDED DISC / GREY RUBBER	BALL	200	4-50-113G TL	4-50-113G SL1	2-3/4		
		ADVANTAGE TPR / ROUND ¹	BALL	250	4-50-213GD TL	4-50-213GD SL1	2-3/4		ght Radius hes) (Inches)
		WELDED DISC / POLYURETHANE	BALL	275	4-50-113P TL	4-50-113P SL1	2-3/4		
4	1 1/4	POLYLOC / GREY	BALL	275	4-50-213G TL	4-50-213G SL1	2-3/4	5 1/8	3 3/4
		POLYLOC / BLUE	BALL	275	4-50-213P TL	4-50-213P SL1	2-3/4		Radius (Inches)
		ADVANTAGE TPR / FLAT ¹	BALL	300	4-50-213GF TL	4-50-213GF SL1	2-3/4		
		ADVANTAGE HEALTH FLAT	S.S. BALL	300	4-50-213MF TL	4-50-213MF SL1	2-3/4		
		CUSHION RUBBER W/ SIDE PLATES2	BALL	200	5-50-500 TL	5-50-500 SL1	3		
		WELDED DISC / GREY RUBBER	BALL	200	5-50-113G TL	5-50-113G SL1	3		
		ADVANTAGE TPR / ROUND1	BALL	250	5-50-213GD TL	5-50-213GD SL1	3		
5	1 1/4	WELDED DISC / POLYURETHANE	BALL	300	5-50-113P TL	5-50-113P SL1	3	G 1/4	4 1/4
) o	1 1/4	POLYLOC / GREY	BALL	300	5-50-213G TL	5-50-213G SL1	3	0 1/4	
		POLYLOC / BLUE	BALL	300	5-50-213P TL	5-50-213P SL1	3		
		ADVANTAGE HEALTH FLAT	S.S. BALL	300	5-50-213MF TL	5-50-213MF SL1	3		
		ADVANTAGE TPR / FLAT ¹	BALL	325	5-50-213GF TL	5-50-213GF SL1	3		
		CUSHION RUBBER W/ SIDE PLATES ²	BALL	220	6-50-500 TL	6-50-500 SL1	3-1/2		
		WELDED DISC / GREY RUBBER	BALL	250	6-50-113G TL	6-50-113G SL1	3-1/2		
		WELDED DISC / POLYURETHANE	BALL	300	6-50-113P TL	6-50-113P SL1	3-1/2		
6	1 1/4	ADVANTAGE TPR / ROUND ¹	BALL	300	6-50-213GD TL	6-50-213GD SL1	3-1/2	7 1/4	4 3/4
		POLYLOC / GREY	BALL	300	6-50-213G TL	6-50-213G SL1	3-1/2	• , •	7 3/4
		POLYLOC / BLUE	BALL	300	6-50-213P TL	6-50-213P SL1	3-1/2		
		ADVANTAGE HEALTH FLAT	S.S. BALL	325	6-50-213MF TL	6-50-213MF SL1	3-1/2		

¹Delrin bearing also available, consult factory. ²Grey tread wheels are available, consult factory.

Round or Square Stem Total Lock • Swivel Lock

Capacity to 325 pounds each

FEATURES

- Finish: bright nickel plated for attractive appearance and rust and corrosion resistance.
- Design: heavy gauge cold rolled steel, formed for strength.
- Dust Cap: all swivel models feature dust cap which protects swivel raceway bearings and improves performance.
- Swivel Construction: double ball bearing with hardened raceways.
- Axle: 3/8" diameter bolt with lock nut.
- King Pin: 1/2" steel, hydraulically upset.

CASTER OPTIONS

- 2-position and 4-position Swivel Locks: available in 90° intervals – consult factory.
- Precision Ball Wheel Bearing: Sealed precision ball bearing available for most wheels – consult factory.
- Thread Guards: See page 94 for thread guard availability.
- Optional Stem Sizes: variety of top plate sizes available consult factory.



(shown in photo -- round stem)

MOUNTING OPTIONS

Standard Stem Sizes: to order, specify stem code number and add to end of caster model number (Example: 5-54-213G STEM 1)

Stem Code	Stem Sizes					
STEM 1	.845" diameter round x 2- 3/16" long					
STEM 2	.865" diameter round x 2- 3/16" long					
STEM 3	1" diameter round x 2- 3/16" long					
STEM 4	.860 diameter SQUARE x 2- 3/16" long					

Total Lock – simultaneously locks swivel and wheel in any position. Thermoplastic brake pedal is maintenance-free and provides positive locking force.

Swivel Lock (1-position) – swivel locks in trailing position at 180° while wheel spins freely. Thermoplastic brake pedal is maintenance-free and provides positive locking force.

WHEEL OPTIONS







TPR Flat



Advantage Health Antimicrobial



Blue Poly, Black or Grey Rubber



PolyLoc Grey or Blue

Total Lock & Swivel Lock Models

Wheel Diameter (Inches)	Tread Width (Inches)	Wheel Type	Bearing	Capacity (Pounds)	Total Lock Model Number	Swivel Lock Model Number	Approximate Weight (Pounds)	Load Height (Inches)	Swivel Radius (Inches)
		WELDED DISC / GREY RUBBER	BALL	200	4-54-113G TL	4-54-113G SL1	2-3/4		
		ADVANTAGE TPR / ROUND ¹	BALL	250	4-54-213GD TL	4-54-213GD SL1	2-3/4		
_		WELDED DISC / POLYURETHANE	BALL	275	4-54-113P TL	4-54-113P SL1	2-3/4		
4	1 1/4	POLYLOC / GREY	BALL	275	4-54-213G TL	4-54-213G SL1	2-3/4	5	3 3/4
		POLYLOC / BLUE	BALL	275	4-54-213P TL	4-54-213P SL1	2-3/4		
		ADVANTAGE TPR / FLAT ¹	BALL	300	4-54-213GF TL	4-54-213GF SL1	2-3/4		
		ADVANTAGE HEALTH FLAT	S.S. BALL	300	4-54-213MF TL	4-54-213MF SL1	2-3/4		
		CUSHION RUBBER W/ SIDE PLATES ²	BALL	200	5-54-500 TL	5-54-500 SL1	3		
	1 1/4	WELDED DISC / GREY RUBBER	BALL	200	5-54-113G TL	5-54-113G SL1	3		
		ADVANTAGE TPR / ROUND ¹	BALL	250	5-54-213GD TL	5-54-213GD SL1	3		
_		WELDED DISC / POLYURETHANE	BALL	300	5-54-113P TL	5-54-2130D 3L1	3		
5		POLYLOC / GREY	BALL	300	5-54-213G TL	5-54-213G SL1	3	6 1/16	4 1/4
		POLYLOC / BLUE	BALL	300	5-54-213P TL	5-54-213P SL1	3		
		ADVANTAGE HEALTH FLAT	S.S. BALL	300	5-54-213MF TL	5-54-213MF SL1	3		
		ADVANTAGE TPR / FLAT ¹	BALL	325	5-54-213GF TL	5-54-213GF SL1	3		
		CUSHION RUBBER W/ SIDE PLATES ²	BALL	220	6-54-500 TL	6-54-500 SL1	3-1/2		
		WELDED DISC / GREY RUBBER	BALL	250	6-54-113G TL	6-54-113G SL1	3-1/2		
		WELDED DISC / POLYURETHANE	BALL	300	6-54-113P TL	6-54-113P SL1	3-1/2		
6	1 1/4	ADVANTAGE TPR / ROUND ¹	BALL	300	6-54-213GD TL	6-54-213GD SL1	3-1/2	7 1/16	4 3/4
		POLYLOC / GREY	BALL	300	6-54-213G TL	6-54-213G SL1	3-1/2		
		POLYLOC / BLUE	BALL	300	6-54-213P TL	6-54-213P SL1	3-1/2		
		ADVANTAGE HEALTH FLAT	S.S. BALL	325	6-54-213MF TL	6-54-213MF SL1	3-1/2		

¹Delrin bearing also available, consult factory.

²Grey tread wheels are available, consult factory.

Threaded Stem Total Lock • Swivel Lock

Capacity to 325 pounds each

FEATURES

- Finish: bright nickel plated for attractive appearance and rust and corrosion resistance.
- ✓ Design: heavy gauge cold rolled steel, formed for strenath.
- ✓ Dust Cap: all swivel models feature dust cap which protects swivel raceway bearings and improves performance.
- ✓ Swivel Construction: double ball bearing with hardened raceways.
- ✓ Axle: 3/8" diameter bolt with lock nut.
- ✓ King Pin: 1/2" steel, hydraulically upset.

CASTER OPTIONS

- 2-position and 4-position Swivel Locks: available in 90° intervals - consult factory.
- Precision Ball Wheel **Bearing:** Sealed precision ball bearing available for most wheels - consult factory.
- ✓ Thread Guards: See page 94 for thread guard availability.
- ✓ Optional Stem Sizes: variety of stem sizes available consult factory.



MOUNTING OPTIONS

Standard Stem Sizes: to order, specify stem code number and add to end of caster model number (Example: 5-56-213G STEM 1).

Stem Code Threaded Stem Sizes					
STEM 1	1/2" diameter -13 x 1" long 1/2" diameter -13 x 1- 1/2" long 3/4" diameter-10 x 1-3/4" long				
STEM 2	1/2" diameter -13 x 1- 1/2" long				
STEM 3	3/4" diameter-10 x 1-3/4" long				

Total Lock – simultaneously locks swivel and wheel in any position. Thermoplastic brake pedal is maintenance-free and provides positive locking force.

Swivel Lock (1-position) - swivel locks in trailing position at 180° while wheel spins freely. Thermoplastic brake pedal is maintenance-free and provides positive locking force.

WHEEL OPTIONS











Grey or Blue

Cushion or Hard Rubber w/Side Plates

Advantage TPR Flat

Advantage Health Antimicrobial

Welded Disc Blue Poly, Black or Grey Rubber

Total Lock & Swivel Lock Models

Wheel Diameter (Inches)	Tread Width (Inches)	Wheel Type	Bearing	Capacity (Pounds)	Total Lock Model Number	Swivel Lock Model Number	Approximate Weight (Pounds)	Load Height (Inches)	Swivel Radius (Inches)
		WELDED DISC / GREY RUBBER	BALL	200	4-56-113G TL	4-56-113G SL1	2-3/4		
		ADVANTAGE TPR / ROUND ¹	BALL	250	4-56-213GD TL	4-56-213GD SL1	2-3/4		
_		WELDED DISC / POLYURETHANE	BALL	275	4-56-113P TL	4-56-113P SL1	2-3/4		
4	1 1/4	POLYLOC / GREY	BALL	275	4-56-213G TL	4-56-213G SL1	2-3/4	5	3 3/4
		POLYLOC / BLUE	BALL	275	4-56-213P TL	4-56-213P SL1	2-3/4		
		ADVANTAGE TPR / FLAT ¹	BALL	300	4-56-213GF TL	4-56-213GF SL1	2-3/4		
		ADVANTAGE HEALTH FLAT	S.S. BALL	300	4-56-213MF TL	4-56-213MF SL1	2-3/4		
		1			I =	1	_		
	1 ¹ /4	CUSHION RUBBER W/ SIDE PLATES ²	BALL	200	5-56-500 TL	5-56-500 SL1	3	6 1/16	1
		WELDED DISC / GREY RUBBER	BALL	200	5-56-113G TL	5-56-113G SL1	3		
		ADVANTAGE TPR / ROUND ¹	BALL	250	5-56-213GD TL	5-56-213GD SL1	3		
5		WELDED DISC / POLYURETHANE	BALL	300	5-56-113P TL	5-56-113P SL1	3		4 1/4
5		POLYLOC / GREY	BALL	300	5-56-213G TL	5-56-213G SL1	3		7 '/7
		POLYLOC / BLUE	BALL	300	5-56-213P TL	5-56-213P SL1	3		
		ADVANTAGE HEALTH FLAT	S.S. BALL	300	5-56-213MF TL	5-56-213MF SL1	3		
		ADVANTAGE TPR / FLAT ¹	BALL	325	5-56-213GF TL	5-56-213GF SL1	3		
		OLIGINON PURPER W/ OLDE DI ATEO?	DALL	000	0 50 500 TI	0 50 500 014	0.1/0		
		CUSHION RUBBER W/ SIDE PLATES ²	BALL	220	6-56-500 TL	6-56-500 SL1	3-1/2		
		WELDED DISC / GREY RUBBER	BALL	250	6-56-113G TL	6-56-113G SL1	3-1/2		
	4 4/.	WELDED DISC / POLYURETHANE	BALL	300	6-56-113P TL	6-56-113P SL1	3-1/2	71/	40/.
6	1 1/4	ADVANTAGE TPR / ROUND¹	BALL	300	6-56-213GD TL	6-56-213GD SL1	3-1/2	7 1/16	4 3/4
		POLYLOC / GREY	BALL	300	6-56-213G TL	6-56-213G SL1	3-1/2		
		POLYLOC / BLUE	BALL	300	6-56-213P TL	6-56-213P SL1	3-1/2		
		ADVANTAGE HEALTH FLAT	S.S. BALL	325	6-56-213MF TL	6-56-213MF SL1	3-1/2		

¹Delrin bearing also available, consult factory.

²Grey tread wheels are available, consult factory.

50N Series

Swivel & Rigid Top Plate Swivel • Total Lock • Swivel Lock

Capacity to 300 pounds each

FEATURES

- Finish: bright zinc plating to resist rust and corrosion.
- ✓ Design: heavy gauge cold rolled steel, formed for strength.
- ✓ Swivel Construction: double ball bearing with hardened raceways.
- ✓ Axle: 3/8" diameter riveted nut and bolt.

CASTER OPTIONS

✓ Total Lock – simultaneously locks swivel and wheel in



any position.

Swivel Lock (1-position) –



swivel locks in trailing position at 180° while wheel spins freely.



MOUNTING OPTIONS

Top Plate Sizes (swivel & rigid)

Top Plate Size		Mounting Bolt Size
2-3/4" x 3-3/4"	1-3/4" x 2-7/8" to 3"	5/16"

WHEEL OPTIONS











Polyolefin

Swivel & Rigid Models

Wheel Diameter (Inches)	Tread Width (Inches)	Wheel Type	Bearing	Capacity (Pounds)	Swivel Caster Model Number	Rigid Caster Model Number	Approximate Weight (Pounds)	Load Height (Inches)	Swivel Radius (Inches)
		TPR / FLAT	PRECISION BALL	170	3-50N-213NF	3-51N-213NF	1-3/4		
3	1 1/4	TPR / FLAT	PLAIN	170	3-50N-314NF	3-51N-314NF	1-3/4	4 3/8	2 3/16
၁	1 1/4	POLYURETHANE / GREY	PRECISION BALL	250	3-50N-213NG	3-51N-213NG	1-3/4		2 4/10
		POLYURETHANE / GREY	PLAIN	250	3-50N-314NG	3-51N-314NG	1-3/4		
	1 1/4	TPR / FLAT	PRECISION BALL	190	4-50N-213NF	4-51N-213NF	2-1/2	5 7/16	
4		TPR / FLAT	PLAIN	190	4-50N-314NF	4-51N-314NF	2-1/2		0.5/40
4		POLYURETHANE / GREY	PRECISION BALL	300	4-50N-213NG	4-51N-213NG	2-1/2		3 ⁵ /16
		POLYURETHANE / GREY	PLAIN	300	4-50N-314NG	4-51N-314NG	2-1/2		
	1 1/4	TPR / FLAT	PRECISION BALL	200	5-50N-213NF	5-51N-213NF	3		3 3/16
		TPR / FLAT	PLAIN	200	5-50N-314NF	5-51N-314NF	3		
5		POLYOLEFIN	PLAIN	300	5-50N-513	5-51N-513	3	6 1/2	
		POLYURETHANE / GREY	PRECISION BALL	300	5-50N-213NG	5-51N-213NG	3		- /
		POLYURETHANE / GREY	PLAIN	300	5-50N-314NG	5-51N-314NG	3		

Total Lock & Swivel Lock Models

Wheel Diameter (Inches)	Tread Width (Inches)	Wheel Type	Bearing	Capacity (Pounds)	Total Lock Model Number	Swivel Lock Model Number	Approximate Weight (Pounds)	Load Height (Inches)	Swivel Radius (Inches)
		TPR / FLAT	PRECISION BALL	170	3-50N-213NF TL	3-50N-213NF SL1	2		
3	1 1/4	TPR / FLAT	PLAIN	170	3-50N-314NFTL	3-50N-314NF SL1	2	4 3/8	4 1/8
ა	1 1/4	POLYURETHANE / GREY	PRECISION BALL	250	3-50N-213NG TL	3-50N-213NG SL1	2		4 1/8
		POLYURETHANE / GREY	PLAIN	250	3-50N-314NG TL	3-50N-314NG SL1	2		
	1 1/4	TPR / FLAT	PRECISION BALL	190	4-50N-213NF TL	4-50N-213NF SL1	2-3/4	5 7/16	
		TPR / FLAT	PLAIN	190	4-50N-314NF TL	4-50N-314NF SL1	2-3/4		11/0
4		POLYURETHANE / GREY	PRECISION BALL	300	4-50N-213NG TL	4-50N-213NG SL1	2-3/4		4 1/8
		POLYURETHANE / GREY	PLAIN	300	4-50N-314NG TL	4-50N-314NG SL1	2-3/4		
	1 1/4	TPR / FLAT	PRECISION BALL	200	5-50N-213NF TL	5-50N-213NF SL1	3-1/4		4 1/8
		TPR / FLAT	PLAIN	200	5-50N-314NFTL	5-50N-314NF SL1	3-1/4		
5		POLYOLEFIN	PLAIN	300	5-50N-513 TL	5-50N-513 SL1		6 1/2	
		POLYURETHANE / GREY	PRECISION BALL	300	5-50N-213NG TL	5-50N-213NG SL1	3-1/4		, -
		POLYURETHANE / GREY	PLAIN	300	5-50N-314NG TL	5-50N-314NG SL1	3-1/4		



Zinc-Chromatized

Capacity to 220 lbs each

FEATURES

- ✓ Finish: zinc-chromatized.
- Design: pressed steel, double ball raceway swivel.
- Brake Pedal: chrome plated, zinc alloy standard.
- Thread Guards: plastic, except where noted.
- Axle: 5/16" diameter bolt with lock nut.
- Environmentally Friendly: non-toxic recyclable parts and ROHS compliant.

CASTER OPTIONS

- Total Lock: locks wheel and swivel simultaneously.
- Directional Lock: locks swivel only for easy rolling in straight line.
- Nylon Brake Pedals: consult factory.



Wheel Dia. (mm)	Tread Width (mm)	Wheel Type	Wheel Bearing	Cap. (lbs)	Total Lock Model Number	Directional Lock Model Number	Swivel Top Plate Model Number	Rigid Top Plate Model Number	Load Height (mm)	Swivel Offset (mm)
75	32	TPU WHITE NYLON ¹ ELAST. RUBBER	Ball Plain Bll	110 110 110	Y380 P1 /W300 Y380 P1 /W309C Y380 P1 /W324	Y380D P1 /W300 Y380D P1 /W309C Y380D P1 /W324	Y381 P1 /W300 Y381 P1 /W309C Y381 P1 /W324	Y382 P1 /W300 Y382 P1 /W309C Y382 P1 /W324	107.0	33.0
100	32	TPU TPR WHITE NYLON ¹ ELAST. RUBBER ² TPR ANTI-STATIC ³	BALL BALL PLAIN BALL BALL	176 176 176 176 176	Y480P1/W400U Y480P1/W403U Y480P1/W409C Y480P1/W423 Y480P1/W403DS-AS	Y480DP1/W400U Y480DP1/W403U Y480DP1/W409C Y480DP1/W423 Y480DP1/W403DS-AS	Y481 P1 /W400U Y481 P1 /W403U Y481 P1 /W409C Y481 P1 /W423 Y481 P1 /W403DS-AS	Y482 P1 /W400U Y482 P1 /W403U Y482 P1 /W409C Y482 P1 /W423 Y482 P1 /W403DS-AS	135.0	40.5
125	32	TPU TPR WHITE NYLON ¹ ELAST. RUBBER ² TPR ANTI-STATIC ³	BALL BALL PLAIN BALL BALL	220 220 220 220 220 220	Y580 P1 /W500U Y580 P1 /W503U Y580 P1 /W509C Y580 P1 /W523 Y580 P1 /W503DS-AS	Y580DP1/W500U Y580DP1/W503U Y580DP1/W509C Y580DP1/W523 Y580DP1/W523DS-AS	Y581 P1 /W500U Y581 P1 /W503U Y581 P1 /W509C Y581 P1 /W523 Y581 P1 /W503DS-AS	Y582 P1 /W500U Y582 P1 /W503U Y582 P1 /W509C Y582 P1 /W523 Y582 P1 /W503DS-AS	161.0	39.0
150	32	TPU TPR ELAST. RUBBER ² TPR ANTI-STATIC ³	BALL BALL BALL BALL	220 220 220 220	Y680 P1 /W600U Y680 P1 /W603U Y680 P1 /W623 Y680 P1 /W603DS-AS	Y680D P1 /W600U Y680D P1 /W603U Y680D P1 /W623 Y680D P1 /W603DS-AS	Y681 P1 /W600U Y681 P1 /W603U Y681 P1 /W623 Y681 P1 /W603DS-AS	Y682 P1 /W600U Y682 P1 /W603U Y682 P1 /W623 Y682 P1 /W603DS-AS	189.5	50.0

¹ No thread guard.

Swivel and Rigid Top Plates P1 to P3



Standard plate **P1**. To order optional plate sizes change code.

(Example: Y380P2/W300).

Mtg Code	Plate Size	Bolt Hole Spacing	Mounting Hole		
P1	95mm x 70mm	75mm x 55mm or 72mm x 42mm	9mm		
P2 77mm x 67mm		61.5mm x 52mm or 56mm x 45mm	8.5mm		
Р3	105mm x 80mm	85mm x 60mm or 75mm x 60mm	10mm		

Round Stem R8 to R16



Change **P1** to R mounting code: (Example: Y580**R16**/W503U)

	Stem Dia.	Stem Length	Hole to Base	Mounting Hole
R8				M8x1.25
R9	28mm	45mm	19mm	M8x1.25
R16	25.6mm	45mm	19mm	M8x1.25

Threaded Stem T2 to T10



Change **P1** to T mounting code: (Example: Y480**T2**/400U)

Mounting Code	Stem Diameter	Stem Length
T2	1/2-13UNC	1"
T3	M10 P1.5	25mm
T4	M12 P1.75	25mm
T5	M16 P2.0	25mm
T6	5/8-11UNC	1-1/4"
T7	1/2-12UNC	1"
T10	1/2-20UNF	1"

Open Bolt Hole H1 to H3



Change **P1** to H mounting code: (Example: Y380**H3**/W324)

Mounting Code	Diameter	Fits Stem Size
H1	10.3mm	M10
H2	12.3mm	M12
Н3	12.8mm	1/2"

For open bolt hole models reduce load height 2.5mm.

² Gray elastic rubber tire on pressed steel hub, steel thread guards.

³Electrical resistance ≤ 10,000 0hms.



Stainless Steel

Capacity to 220 lbs each

FEATURES

- Finish: polished stainless steel.
- Design: pressed stainless steel, double ball raceway swivel yoke.
- Brake Pedal: corrosion resistant nylon.
- Thread Guards: stainless steel.
- Axle: 5/16" diameter bolt with lock nut.
- Environmentally Friendly: non-toxic recyclable parts and ROHS compliant.

CASTER OPTIONS

- Total Lock: locks wheel and swivel simultaneously.
- Directional Lock: locks swivel only for easy rolling in straight line.
- Chrome-Plated, Zinc Alloy Pedals: consult factory.



Wheel Diameter (mm)	Tread Width (mm)	Wheel Type	Wheel Bearing	Capacity (lbs)	Total Lock Model Number	Directional Lock Model Number	Swivel Top Plate Model Number	Rigid Top Plate Model Number	Load Height (mm)	Swivel Offset (mm)	
		TPU ¹	SS BALL	110	Y380X P1 SS/W300S	Y380XD P1 SS/W300S	Y381 P1 SS/W300S	Y382 P1 SS/W300S			
75	32	WHITE NYLON ²	PLAIN	110	Y380X P1 SS/W309C	Y380XD P1 SS/W309C	Y381 P1 SS/W309C	Y382 P1 SS/W309C	107.0	33.0	
		ELAST. RUBBER ¹	SS BALL	110	Y380X P1 SS/W324S	Y380XD P1 SS/W324S	Y381 P1 SS/W324S	Y382 P1 SS/W324S			
		TPU	SS BALL	176	Y480X P1 SS/W400DS	Y480XD P1 SS/W400DS	Y481 P1 SS/W400DS	Y482 P1 SS/W400DS			
100	20	TPR	SS BALL	176	Y480X P1 SS/W403DS	Y480XD P1 SS/W403DS	Y481 P1 SS/W403DS	Y482 P1 SS/W403DS	135.0	40.5	
100	32	WHITE NYLON ²	PLAIN	176	Y480X P1 SS/W409C	Y480XD P1 SS/W409C	Y481 P1 SS/W409C	Y482 P1 SS/W409C	135.0	40.5	
		TPR ANTI-STATIC ³	SS BALL	176	Y480X P1 SS/W403DS-AS	Y480XD P1 SS/W403DS-AS	Y481 P1 SS/W403DS-AS	Y482 P1 SS/W403DS-AS			
		TPU	SS BALL	220	Y580X P1 SS/W500DS	Y580XD P1 SS/W500DS	Y581 P1 SS/W500DS	Y582 P1 SS/W500DS			
405		TPR	SS BALL	220	Y580X P1 SS/W503DS	Y580XD P1 SS/W503DS	Y581 P1 SS/W503DS	Y582 P1 SS/W503DS	404.0	00.0	
125	32	WHITE NYLON ²	PLAIN	220	Y580X P1 SS/W509C	Y580XD P1 SS/W509C	Y581 P1 SS/W509C	Y582 P1 SS/W509C	161.0	39.0	
		TPR ANTI-STATIC ³	PLAIN	220	Y580X P1 SS/W503DS-AS	Y580XD P1 SS/W503DS-AS	Y581 P1 SS/W503DS-AS	Y582 P1 SS/W503DS-AS			
150	22	TPU	SS BALL	220	Y680X P1 SS/W600DS	Y680XD P1 SS/W600DS	Y681 P1 SS/W600DS	Y682 P1 SS/W600DS	189.5	50.0	
190	150 32	32	TPR	SS BALL	220	Y680X P1 SS/W603DS	Y680XD P1 SS/W603DS	Y681 P1 SS/W600DS	Y682 P1 SS/W603DS	109.5	50.0

¹ Plastic thread guards

Swivel and Rigid Top Plates P1 to P3



Standard plate **P1**. To order optional plate sizes change code: (Example: Y380**P2**SS/W300S)

Mtg Code	Plate Size	Size Spacing			
P1	95mm x 70mm	75mm x 55mm or 72mm x 42mm	9mm		
P2	77mm x 67mm	61.5mm x 52mm or 56mm x 45mm	8.5mm		
Р3	105mm x 80mm	85mm x 60mm or 75mm x 60mm	10mm		

Threaded Stem



Change **P1** to T mounting code: (Example: Y480**T2**SS/400DS)

Mounting Code	Stem	Stem Length		
T2	1/2-13UNC	1"		
T3	M10 P1.5	25mm		
T4	M12 P1.75	25mm		
T5	M16 P2.0	25mm		
T6	5/8-11UNC	1-1/4"		
T7	1/2-12UNC	1"		
T10	1/2-20UNF	1"		

Open Bolt Hole H1 to H3



Change **P1** to H mounting code: (Example: Y380**H3**SS/W324S)

Mounting Code	Diameter	Fits Stem Size
H1	10.3mm	M10
H2	12.3mm	M12
Н3	12.8mm	1/2"

For open bolt hole models reduce load height 2.5mm.

² No thread guard.

³Electrical resistance ≤ 10,000 0hms.

Swivel & Rigid Top Plate

Capacity to 400 pounds each

FEATURES

- ✓ Design: heavy gauge cold rolled steel, formed for strength and heat treated.
- ✓ Dust Cap: protects swivel raceway bearings and improves performance.
- Finish: bright zinc plating to resist rust and corrosion.
- Swivel Construction: double ball bearing with hardened raceways.
- ✓ Axle: Wheel sizes 3", 4" and 5" use 3/8" dia axle. Wheel sizes 6" and 8" use 1/2" diameter axle.
- ✓ King Pin: 1/2" steel rivet
- ✓ Fork Leg Spacing: 2"

CASTER OPTIONS

✓ VertiLoc® Brake: to



order, add "VL" to end of model number.

✓ Swivel Grease Seal:

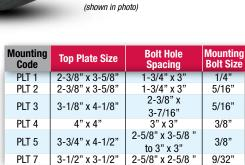


Includes zerk grease fitting in dust cap. To

order, add "GS" to end of MOUNTING OPTIONS model number.

Optional Plate Sizes: variety of plate sizes available - consult factory.

Top P to or Code (Exar



5-130-522 PLT2

5-131-215GF PLT2

(shown in photo)

Plate Sizes (swivel & rigid):	Code	Top Plate Size	Spacing
rder, add Plate Mounting	PLT 1	2-3/8" x 3-5/8"	1-3/4" x 3"
e to end of model number.	PLT 2	2-3/8" x 3-5/8"	1-3/4" x 3"
mple: 5-130-522 PLT 2)	PLT 3	3-1/8" x 4-1/8"	2-3/8" x
	PLT 4	4" x 4"	3-7/16" 3" x 3"
	PLT 5	3-3/4" x 4-1/2"	2-5/8" x 3-5/8 "







Advantage





Polyolefin



Grey



Blue

		Tiut .		aroy	ыйо				
Wheel Diameter (Inches)	Tread Width (Inches)	Wheel Type	Bearing	Capacity (Pounds)	Swivel Caster Model Number	Rigid Caster Model Number	Approximate Weight (Pounds)	Load Height (Inches)	Swivel Radius (Inches
3	1 13/16	POLYOLEFIN	ROLLER	400	3-130-532	3-131-532	1-3/4	4	2 3/8
		CUSHION / SOLID RUBBER	PLAIN	225	4-130-109	4-131-109	2-1/8		
	1 5/8	CUSHION / SOLID RUBBER	ROLLER	225	4-130-209	4-131-209	2-1/8		
	1 3/8	HARD / SOLID RUBBER	PLAIN	400	4-130-110	4-131-110	2-1/8		
4		HARD / SOLID RUBBER	ROLLER	400	4-130-210	4-131-210	2-1/8	E 2/o	3 1/2
4		PHENOLIC	PLAIN	400	4-130-121	4-131-121	2-1/8	5 3/8	3 1/2
	1 1/0	PHENOLIC	ROLLER	400	4-130-221	4-131-221	2-1/8		
	1 1/2	POLYOLEFIN	PLAIN	400	4-130-521	4-131-521	2-1/8		
		POLYOLEFIN	ROLLER	400	4-130-522	4-131-522	2-1/8		
		CUSHION / SOLID RUBBER	PLAIN	260	5-130-109	5-131-109	2-3/4		
5	4 5/-	CUSHION / SOLID RUBBER	ROLLER	260	5-130-209	5-131-209	2-3/4		
	1 5/8	HARD / SOLID RUBBER	PLAIN	400	5-130-110	5-131-110	2-1/2		4
		HARD / SOLID RUBBER	ROLLER	400	5-130-210	5-131-210	2-1/2		
	1 1/2	PHENOLIC	PLAIN	400	5-130-121	5-131-121	2-1/2		
		PHENOLIC	ROLLER	400	5-130-221	5-131-221	2-1/2	6 1/4	
		POLYOLEFIN	PLAIN	400	5-130-521	5-131-521	2-3/4		
		POLYOLEFIN	ROLLER	400	5-130-522	5-131-522	2-3/4		
		ADVANTAGE TPR / FLAT	ROLLER	400	5-130-215GF	5-131-215GF	2-1/8		
		POLYLOC / GREY	ROLLER	400	5-130-215G	5-131-215G	2-1/8		
		POLYLOC / BLUE	ROLLER	400	5-130-215P	5-131-215P	2-1/8		
		PHENOLIC	PLAIN	400	6-130-121	6-131-121	2-3/4		
		PHENOLIC	ROLLER	400	6-130-221	6-131-221	2-3/4		
		POLYOLEFIN	DELRIN	400	6-130-523	6-131-523	2-3/4		
6	1 1/2	POLYOLEFIN	ROLLER	400	6-130-522	6-131-522	2-3/4	7 1/2	4 3/4
_		ADVANTAGE TPR / FLAT	ROLLER	400	6-130-215GF	6-131-215GF	2-3/4		1 -7-4
		POLYLOC / GREY	ROLLER	400	6-130-215G	6-131-215G	2-3/4		
		POLYLOC / BLUE	ROLLER	400	6-130-215P	6-131-215P	2-3/4		
		ADVANTAGE TPR / FLAT	ROLLER	250	8-130-215GF	8-131-215GF	3		
		POLYLOC / GREY	ROLLER	250	8-130-215G	8-131-215G	3		
8	1 1/2	POLYLOC / BLUE	ROLLER	250	8-130-215P	8-131-215P	3	9 1/2	6 1/2
_	•-	POLYOLEFIN	DELRIN	250	8-130-523	8-131-523	3		- /-
		POLYOLEFIN	ROLLER	250	8-130-522	8-131-522	3		

Spring Ring Stem

Capacity to 400 pounds each

FEATURES

- ✓ Design: heavy gauge cold rolled steel, formed for strength and heat treated.
- ✓ Dust Cap: protects swivel raceway bearings and improves performance.
- Finish: bright zinc plating to resist rust and corrosion.
- ✓ Swivel Construction: double ball bearing with hardened raceways.
- ✓ Axle: Wheel sizes 3", 4" and 5" use 3/8" dia axle. Wheel sizes 6" and 8" use 1/2" diameter axle.
- ✓ King Pin: 1/2" steel rivet
- ✓ Fork Leg Spacing: 2"

CASTER OPTIONS

✓ VertiLoc® Brake: to



order, add "VL" to end of model number.

✓ Swivel Grease Seal:



Includes zerk grease fitting in dust cap. To

order, add "GS" to end of model number.

✓ Optional Stem Sizes: variety of stem sizes available - consult factory.



MOUNTING OPTIONS

Standard Stem Sizes: to order, specify stem code number and add to end of caster model number (Example: 6-134-215G STEM 1).

Stem Code	Stem Sizes
STEM 1	3/4" diameter x 2-3/16" long
STEM 2	13/16" diameter x 2-3/16" long
STEM 3	.845" diameter x 2-3/16" long
STEM 4	.865" diameter x 2-3/16" long
STEM 5	1" diameter x 2-3/16" long
STEM 6	.860" SQUARE x 2-3/16" long















PolyLoc
Rlue

Cusmon or	
Hard Rubber	

Advantage TPR Flat

Phenolic

Polyolefin

PolyLoc Grey

Wheel Diameter (Inches)	Tread Width (Inches)	Wheel Type	Bearing	Capacity (Pounds)	Spring Ring Stem Model Number	Approximate Weight (Pounds)	Load Height (Inches)	Swivel Radius (Inches)
3	1 13/16	POLYOLEFIN	ROLLER	400	3-134-532	1-3/4	3 13/16	2 3/8
	1 5/8	CUSHION / SOLID RUBBER CUSHION / SOLID RUBBER HARD / SOLID RUBBER HARD / SOLID RUBBER	PLAIN ROLLER PLAIN ROLLER	225 225 400 400	4-134-109 4-134-209 4-134-110 4-134-210	2-1/8 2-1/8 2-1/8 2-1/8	5 0/	2.1/
4	1 1/2	PHENOLIC PHENOLIC POLYOLEFIN POLYOLEFIN	PLAIN ROLLER PLAIN ROLLER	400 400 400 400 400	4-134-121 4-134-221 4-134-521 4-134-522	2-1/8 2-1/8 2-1/8 2-1/8	5 3/16	3 1/2
	1 5/8	CUSHION / SOLID RUBBER CUSHION / SOLID RUBBER HARD / SOLID RUBBER HARD / SOLID RUBBER	PLAIN ROLLER PLAIN ROLLER	260 260 400 400	5-134-109 5-134-209 5-134-110 5-134-210	2-3/4 2-3/4 2-1/2 2-1/2		
5	1 1/2	PHENOLIC PHENOLIC POLYOLEFIN POLYOLEFIN ADVANTAGE TPR / FLAT POLYLOC / GREY POLYLOC / BLUE	PLAIN ROLLER PLAIN ROLLER ROLLER ROLLER ROLLER	400 400 400 400 400 400 400 400	5-134-121 5-134-221 5-134-521 5-134-522 5-134-215GF 5-134-215G 5-134-215P	2-1/2 2-1/2 2-3/4 2-3/4 2-1/8 2-1/8 2-1/8	6 1/16	4
6	1 1/2	PHENOLIC PHENOLIC POLYOLEFIN POLYOLEFIN ADVANTAGE TPR / FLAT POLYLOC / GREY POLYLOC / BLUE	PLAIN ROLLER DELRIN ROLLER ROLLER ROLLER ROLLER	400 400 400 400 400 400 400	6-134-121 6-134-221 6-134-523 6-134-522 6-134-215GF 6-134-215G 6-134-215P	2-3/4 2-3/4 2-3/4 2-3/4 2-3/4 2-3/4	7 ⁵ /16	4 3/4
8	1 1/2	ADVANTAGE TPR / FLAT POLYLOC / GREY POLYLOC / BLUE POLYOLEFIN POLYOLEFIN	ROLLER ROLLER ROLLER DELRIN ROLLER	250 250 250 250 250 250	8-134-215GF 8-134-215G 8-134-215P 8-134-523 8-134-522	3 3 3 3	9 5/16	6 1/2

Threaded Stem

Capacity to 400 pounds each

FEATURES

- Design: heavy gauge cold rolled steel, formed for strength and heat treated.
- Dust Cap: protects swivel raceway bearings and improves performance.
- Finish: bright zinc plating to resist rust and corrosion.
- Swivel Construction: double ball bearing with hardened raceways.
- ✓ Axle: Wheel sizes 3", 4" and 5" use 3/8" dia axle.

 Wheel sizes 6" and 8" use 1/2" diameter axle.
 - ✓ King Pin: 1/2" steel rivet
- ✓ Fork Leg Spacing: 2"

CASTER OPTIONS

✓ VertiLoc® Brake: to



order, add "**VL**" to end of model number.

Swivel Grease Seal:



Includes zerk grease fitting in dust cap. To

order, add "**GS**" to end of model number.

Optional Stem Sizes: variety of stem sizes available – consult factory.



5-136-215GF STEM 1 (shown in photo)

MOUNTING OPTIONS

Standard Stem Sizes: to order, specify stem code number and add to end of caster model number (Example: 6-136-215G STEM 1).

Stem Code	Stem Sizes
STEM 1	1/2" diameter -13 x 3/4" long
STEM 2	1/2" diameter -13 x 1" long
STEM 3	1/2" diameter -13 x 1-1/2" long
STEM 4	1/2" diameter -20 x 3/4" long
STEM 5	1/2" diameter -20 x 2-1/4" long
STEM 6	5/8" diameter -11 x 1-1/4" long
STEM 7	5/8" diameter – 18 x 1-3/4" long
STEM 8	3/4" diameter – 10 x 1" long







Advantage TPR Flat



Phenolic



Polyolefin



PolyLoc Grey



PolyLoc Blue

Wheel Diameter (Inches)	Tread Width (Inches)	Wheel Type	Bearing	Capacity (Pounds)	Threaded Stem Model Number	Approximate Weight (Pounds)	Load Height (Inches)	Swivel Radius (Inches)
3	1 13/16	POLYOLEFIN	ROLLER	400	3-136-532	1-3/4	3 7/8	2 3/8
4	1 5/8	CUSHION / SOLID RUBBER CUSHION / SOLID RUBBER HARD / SOLID RUBBER HARD / SOLID RUBBER	PLAIN ROLLER PLAIN ROLLER	225 225 400 400	4-136-109 4-136-209 4-136-110 4-136-210	2-1/8 2-1/8 2-1/8 2-1/8	5 ³ /16	3 1/2
4	1 1/2	PHENOLIC PHENOLIC POLYOLEFIN POLYOLEFIN	PLAIN ROLLER PLAIN ROLLER	400 400 400 400	4-136-121 4-136-221 4-136-521 4-136-522	2-1/8 2-1/8 2-1/8 2-1/8	3 4/16	3 1/2
	1 5/8	CUSHION / SOLID RUBBER CUSHION / SOLID RUBBER HARD / SOLID RUBBER HARD / SOLID RUBBER	PLAIN ROLLER PLAIN ROLLER	260 260 400 400	5-136-109 5-136-209 5-136-110 5-136-210	2-3/4 2-3/4 2-1/2 2-1/2		
5	1 1/2	PHENOLIC PHENOLIC POLYOLEFIN POLYOLEFIN ADVANTAGE TPR / FLAT POLYLOC / GREY POLYLOC / BLUE	PLAIN ROLLER PLAIN ROLLER ROLLER ROLLER ROLLER	400 400 400 400 400 400 400	5-136-121 5-136-221 5-136-521 5-136-522 5-136-215GF 5-136-215G 5-136-215P	2-1/2 2-1/2 2-3/4 2-3/4 2-1/8 2-1/8 2-1/8	6 1/16	4
6	1 1/2	PHENOLIC PHENOLIC POLYOLEFIN POLYOLEFIN ADVANTAGE TPR / FLAT POLYLOC / GREY POLYLOC / BLUE	PLAIN ROLLER DELRIN ROLLER ROLLER ROLLER ROLLER	400 400 400 400 400 400 400	6-136-121 6-136-221 6-136-523 6-136-522 6-136-215GF 6-136-215G 6-136-215P	2-3/4 2-3/4 2-3/4 2-3/4 2-3/4 2-3/4	7 ⁵ /16	4 3/4
8	1 1/2	ADVANTAGE TPR / FLAT POLYLOC / GREY POLYLOC / BLUE POLYOLEFIN POLYOLEFIN	ROLLER ROLLER ROLLER DELRIN ROLLER	250 250 250 250 250 250	8-136-215GF 8-136-215G 8-136-215P 8-136-523 8-136-522	3 3 3 3 3	9 5/16	6 1/2

Pneumatic

Swivel & Rigid Top Plate Capacity to 470 pounds each

FEATURES

- ✓ Wheel: premium quality designed to eliminate lope and wobble while rolling.
- ✓ Finish: bright zinc, brass or chrome plating to resist rust and corrosion.
- ✓ Swivel Grease Seal: standard on polished brass models.
- ✓ Swivel Construction: double ball bearing.
- ✓ Axle: 1/2" diameter.
- ✓ King Pin: 5/8" steel rivet, hydraulically upset.
- ✓ Zerk Grease Fitting: swivel raceway.
- ✓ Fork Leg Spacing: 8" wheel 3". 10" wheel 4".

CASTER OPTIONS ✓ VertiLoc Brake: to order,

add "VL" to end of model number.



	Top Plate Size	Bolt Hole Spacing	Mounting Bolt Size
1	4" x 4-1/2"	2-5/8" x 3-5/8" or 3" x 3"	3/8"

Zinc Plated

Dian	neel neter hes)	Tread Width (Inches)	Wheel Type	Bearing	Capacity (Pounds)	Swivel Caster Model Number	Rigid Caster Model Number	Approximate Weight (Pounds)	Load Height (Inches)	Swivel Radius (Inches)
		2.80/4	BLACK PNEUMATIC RUBBER	BALL	310	8-W81-940	8-W82-940	8	9 1/2	6 1/8
•)	2.00/4	GREY PNEUMATIC RUBBER	BALL	310	8-W81-940G	8-W82-940G	8	9 1/2	6 1/8
1	0	4.10/4	BLACK PNEUMATIC RUBBER	BALL	470	10-W87-940	10-W88-940	9	13	7 5/8



8-W81-940-GSPB (shown in photo)

Polished Brass

Whee Diame (Inche		Wheel Type	Bearing	Capacity (Pounds)	Swivel Caster Model Number	Rigid Caster Model Number	Approximate Weight (Pounds)	Height	Swivel Radius (Inches)
8	2.80/4	BLACK PNEUMATIC RUBBER	BALL	310	8-W81-940-1GSPB	8-W82-940-1GSPB	8	9 1/2	6 1/8



8-W81-940-1PC (shown in photo)

Polished Chrome

Wheel Diameter (Inches)		Wheel Type	Bearing	Capacity (Pounds)	Swivel Caster Model Number	Rigid Caster Model Number	Approximate Weight (Pounds)	Load Height (Inches)	
8	2.80/4	BLACK PNEUMATIC RUBBER	BALL	310	8-W81-940-1PC	8-W82-940-1PC	8	9 1/2	6 1/8

Swivel & Rigid Top Plate

Capacity to 500 pounds each

FEATURES

- Finish: bright zinc plating to resist rust and corrosion.
- ✓ Design: fork legs formed from 3/16" thick steel.
- Swivel Construction: double ball bearing with hardened raceways.
- Axle: 1/2" diameter with zerk grease fitting.
- ✓ King Pin: 5/8" steel rivet, hydraulically upset.
- Zerk Grease Fitting: swivel raceway
- ✓ Fork Leg Spacing: 2".

CASTER OPTIONS

✓ VertiLoc® Brake: to order, ad



order, add "**VL**" to end of model number.

✓ Swivel Lock / Bolt-On:



Field installable 4-position swivel lock.

To order specify swivel lock number **3091-22**. See page 92 for details.

Swivel Grease Seal:



To order, add "GS" to end of model number.

MOUNTING

Top Plate Size	Bolt Hole Spacing	Mounting Bolt Size
4" x 4 -1/2"	2-5/8" x 3-5/8" to 3" x 3"	3/8"

6-61-215P

(shown in photo)

6-62-525

(shown in photo)



Cushion Rubber



Hard Rubber



Advantage TPR Flat



Moldon Rubber/ Aluminum Core



Moldon Polyurethane/ Aluminum Core



Phenolic



Polyolefin



PolyLoc Grey



PolyLoc Blue

Wheel Diameter (Inches)	Tread Width (Inches)	Wheel Type	Bearing	Capacity (Pounds)	Swivel Caster Model Number	Rigid Caster Model Number	Approximate Weight (Pounds)	Load Height (Inches)	Swivel Radius (Inches																																						
		CUSHION / SOLID RUBBER	SINTERED	225	4-61-109	4-62-109	4																																								
	1 5/8	CUSHION / SOLID RUBBER	ROLLER	225	4-61-209	4-62-209	4																																								
	1 4/6	HARD / SOLID RUBBER	SINTERED	350	4-61-110	4-62-110	4																																								
		HARD / SOLID RUBBER	ROLLER	350	4-61-210	4-62-210	4																																								
4		MOLDON RUBBER / ALUMINUM CORE	BALL	225	4-61-615	4-62-615	5	5 5/8	3 9/16																																						
7	1 1/2	MOLDON POLYURETHANE / ALUMINUM CORE	BALL	425	4-61-715	4-62-715	5	3 %	0 9/10																																						
	1 1/2	POLYOLEFIN	PLAIN	450	4-61-521	4-62-521	5																																								
		POLYOLEFIN	ROLLER	450	4-61-522	4-62-522	5																																								
		PHENOLIC	PLAIN	500	4-61-121	4-62-121	4																																								
		PHENOLIC	ROLLER	500	4-61-221	4-62-221	4																																								
		CUSHION / SOLID RUBBER	SINTERED	260	5-61-109	5-62-109	5		I																																						
		CUSHION / SOLID RUBBER	ROLLER	260	5-61-209	5-62-209	5																																								
	1 5/8	HARD / SOLID RUBBER	SINTERED	400	5-61-110	5-62-110	5																																								
		HARD / SOLID RUBBER	ROLLER	400	5-61-210	5-62-210	5																																								
		MOLDON RUBBER /				1	-																																								
		ALUMINUM CORE	BALL	250	5-61-615	5-62-615	6																																								
_			ROLLER	350	5-61-215GF	5-62-215GF	6	6 1/2																																							
5		POLYOLEFIN	PLAIN	450	5-61-521	5-62-521	5		4 5/16																																						
		POLYOLEFIN	ROLLER	450	5-61-522	5-62-522	5	0 ,_	' ' ' '																																						
	1 1/2	MOLDON POLYURETHANE / ALUMINUM CORE	BALL	450	5-61-715	5-62-715	6																																								
		POLYLOC / GREY	ROLLER	500	5-61-215G	5-62-215G	5		i	.		1	1			l	1	ı			l				1																						İ
		POLYLOC / BLUE	ROLLER	500	5-61-215P	5-62-215P	5																																								
		PHENOLIC	PLAIN	500	5-61-121	5-62-121	5																																								
		PHENOLIC	ROLLER	500	5-61-221	5-62-221	5																																								
							_																																								
		POLYLOC / GREY	ROLLER	300	6-61-215G	6-62-215G	6																																								
		MOLDON RUBBER / ALUMINUM CORE	BALL	350	6-61-615	6-62-615	7																																								
		ADVANTAGE TPR / FLAT	ROLLER	375	6-61-215GF	6-62-215GF	6																																								
_		POLYLOC / BLUE	ROLLER	500	6-61-215P	6-62-215P	6																																								
6	1 1/2	PHENOLIC	PLAIN	500	6-61-121	6-62-121	6	7 1/2	5 1/16																																						
		PHENOLIC	ROLLER	500	6-61-221	6-62-221	6																																								
		POLYOLEFIN	DELRIN	500	6-61-523	6-62-523	6																																								
		POLYOLEFIN	ROLLER	500	6-61-525	6-62-525	7																																								
		MOLDON POLYURETHANE / ALUMINUM CORE	BALL	500	6-61-715	6-62-715	7																																								
		ADVANTAGE TPR / FLAT	ROLLER	500	8-61-215GF	8-62-215GF	8																																								
		POLYLOC / GREY	ROLLER	500	8-61-215G	8-62-215G	8																																								
8	1 1/2	POLYLOC / BLUE	ROLLER	500	8-61-215P	8-62-215P	8	9 1/2	6 1/2																																						
U	1 '/2	POLYOLEFIN	DELRIN	500	8-61-523	8-62-523	8	3 1/2	0 ./2																																						
									l																																						

Swivel & Rigid Top Plate

Capacity to 1,250 pounds each

FEATURES

- Finish: bright zinc plating to resist rust and corrosion.
- ✓ Design: fork legs formed from 1/4" thick steel
- ✓ Swivel Construction: double ball bearing with hardened raceways.
- ✓ Axle: 1/2" diameter.
- ✓ King Pin: 5/8" steel rivet, hydraulically upset.
- Zerk Grease Fitting: swivel raceway.
- ✓ Fork Leg Spacing: 2-1/2"

CASTER OPTIONS

✓ PosiLoc® Brake: to order, add "PL" to end of



model number. Stainless steel components.



VertiLoc® Brake: to order, add "VL" to end of model number.



SideLock Brake: to order, add "SLB" to end of model number. Right

side brake optionally available consult factory.

CASTER OPTIONS

(Continued)



Swivel Lock / Bolt-On: Field installable 4-position swivel

lock. To order specify swivel lock number 3091-22. See page 92 for details.

Swivel Lock / Welded:



Factory installed only. Spring loaded plunger locks swivel in

4-positions at 90° intervals. To order add "SL4" to end of model number. See page 92 for details.

- ✓ Precision Ball Wheel Bearing: Sealed precision ball bearing available for most wheels--consult factory.
- **Swivel Grease Seal:**



To order, add "GS" to end of model number.

✓ Thread Guards: See page 94 for thread guard availability.

MOUNTING OPTIONS

Top Plate Sizes (swivel & rigid): to order, add Plate Mounting Code to end of model number.

(Example: 5-81-220GF **PLT 1**)

Mounting Code	Top Plate Size	Bolt Hole Spacing	Mounting Bolt Size
PLT 1	4" x 4-1/2"	2-5/8" x 3-5/8" to 3" x 3"	3/8"
PLT 2	5 x 5-1/2"	4-1/8" x 4-1/2" to 4" x 4"	3/8"
PLT 3	3-3/4" x 4-3/4"	3" x 3-7/8"	2 Holes 9/16", 2 Holes 25/64"
PLT 4	4-1/2" x 6-1/4"	2-7/16" x 4-15/16" to 3-3/8" x 5-1/4"	1/2"

6-82-720 PLT 1 (shown in photo)

6-81-760 PLT 1 (shown in photo)

WHEEL OPTIONS



Moldon Rubber/ Aluminum Core



Moldon Rubber/ Cast Iron Core



Advantage TPR Flat



Advantage TPR Round



Advantage Antimicrobial



High Modulus





PolyLoc



PolyLoc



Moldon Polyurethane/ Aluminum Core



Moldon Polyurethane/ Cast Iron Core



Phenolic

Polyolefin









Wheel Diameter (Inches)	Tread Width (Inches)	Wheel Type	Bearing	Capacity (Pounds)	Swivel Caster Model Number	Rigid Caster Model Number	Approximate Weight (Pounds)	Load Height (Inches)	Swivel Radius (Inches)	
		MOLDON RUBBER / ALUM. CORE	ROLLER	300	4-81-620	4-82-620	7-1/2			
		ADVANTAGE TPR / FLAT	ROLLER	350	4-81-220GF	4-82-220GF	6-1/2			
		ADVANTAGE HEALTH	ROLLER	350	4-81-220MF	4-82-220MF	6-1/2			
		MOLDON RUBBER / CAST IRON CORE	ROLLER	400	4-81-620Cl	4-82-620Cl	7			
		POLYOLEFIN POLYOLEFIN	PLAIN ROLLER	500 500	4-81-531 4-81-532	4-82-531 4-82-532	7 7-1/2			
		POLYLOC / GREY	ROLLER	600	4-81-220G	4-82-220G	6-1/2			
	_	MOLDON POLYURETHANE /								
4	2	ALUMINUM CORE	ROLLER	600	4-81-720	4-82-720	7-1/2	5 5/8	3 9/16	
		MOLDON POLYURETHANE /	ROLLER	700	4-81-720Cl	4-82-720Cl	7-1/2			
		CAST IRON CORE								
		CAST IRON	ROLLER	750	4-81-250	4-82-250	7-1/2			
		PHENOLIC PHENOLIC	PLAIN	800	4-81-122	4-82-122	6-1/2			
		SOLID ELASTOMER	ROLLER ROLLER	800 1,250	4-81-222 4-81-760	4-82-222 4-82-760	6-1/2 7-1/2			
		SOLID ELASTOMER	PREC. BALL	1,250	4-81-770	4-82-770	7-1/2			
		MOLDON RUBBER / ALUMINUM CORE ADVANTAGE TPR / FLAT	ROLLER ROLLER	350 375	5-81-620 5-81-220GF	5-82-620 5-82-220GF	8 7			
		ADVANTAGE HEALTH	ROLLER	375	5-81-220MF	5-82-220MF	7			
		MOLDON RUBBER / CAST IRON CORE	ROLLER	400	5-81-620Cl	5-82-620Cl	8			
		POLYOLEFIN	PLAIN	650	5-81-531	5-82-531	7-1/2			
		POLYOLEFIN	ROLLER	650	5-81-532	5-82-532	7-1/2			
		POLYLOC / GREY	ROLLER	700	5-81-220G	5-82-220G	7			
		POLYLOC / BLUE	ROLLER	700	5-81-220P	5-82-220P	7			
5	2	CAST IRON	ROLLER	800	5-81-250	5-82-250	8	6 1/2	4 5/16	
9	_	V-GROOVE	ROLLER	800	5-81-250V	5-82-250V	9	0 .72	7 9/10	
		MOLDON POLYURETHANE / ALUMINUM CORE	ROLLER	900	5-81-720	5-82-720	8			
		PHENOLIC	PLAIN	1.000	5-81-122	5-82-122	8			
		PHENOLIC	ROLLER	1,000	5-81-222	5-82-222	8			
		MOLDON POLYURETHANE / CAST		· ·			-			
		IRON CORE	ROLLER	1,050	5-81-720Cl	5-82-720Cl	8			
		SOLID ELASTOMER	ROLLER	1,250	5-81-760	5-82-760	8		İ	
		SOLID ELASTOMER	PREC. BALL	1,250	5-81-770	5-82-770	8			
		MOLDON RUBBER / ALUMINUM CORE	ROLLER	410	6-81-620	6-82-620	9			
		ADVANTAGE TPR / ROUND	BALL	450	6-81-220GDB	6-82-220GDB	8			
		ADVANTAGE TPR / ROUND	ROLLER	450	6-81-220GD	6-82-220GD	8			
		MOLDON RUBBER / CAST IRON CORE	ROLLER	450	6-81-620Cl	6-82-620Cl	9			
		ADVANTAGE TPR / FLAT	ROLLER	600	6-81-220GF	6-82-220GF	8			
		ADVANTAGE HEALTH POLYOLEFIN	ROLLER PLAIN	600	6-81-220MF	6-82-220MF	8			
		POLYOLEFIN	ROLLER	700 700	6-81-531 6-81-532	6-82-531 6-82-532	8			
		POLYLOC / GREY	ROLLER	800	6-81-220G	6-82-220G	8			
		POLYLOC / BLUE	ROLLER	800	6-81-220P	6-82-220P	8			
c	2	V-GROOVE	ROLLER	900	6-81-250V	6-82-250V	11	7 1/0	E 1/40	
6		MOLDON POLYURETHANE /	ROLLER	1,000	6-81-720	6-82-720	9	7 1/2	5 1/16	
		ALUMINUM CORE		· '			-			
		PHENOLIC	PLAIN	1,200	6-81-122	6-82-122	9			
		PHENOLIC CAST IRON	ROLLER ROLLER	1,200	6-81-222 6-81-250	6-82-222 6-82-250	9			
		MOLDON POLYURETHANE / CAST		1,200			-			
		IRON CORE	ROLLER	1,200	6-81-720Cl	6-82-720Cl	9			
		SOLID ELASTOMER	ROLLER	1,250	6-81-760	6-82-760	9			
ļ		SOLID ELASTOMER	PREC. BALL	1,250	6-81-770	6-82-770	9			
		TRITON	ROLLER	1,250	6-81-535T RB	6-82-535T RB	8			
	2 1/8	HIGH MODULUS RUBBER DONUT	BALL	350	6-81-600	6-82-600	6			
		ADVANTAGE TPR / ROUND	BALL	500	8-81-220GDB	8-82-220GDB	9			
		ADVANTAGE TPR / ROUND	ROLLER	500	8-81-220GD	8-82-220GD	9			
ļ		MOLDON RUBBER / ALUMINUM CORE	ROLLER	500	8-81-620	8-82-620	10			
		MOLDON RUBBER / CAST IRON CORE	ROLLER	500	8-81-620CI	8-82-620Cl	10			
		ADVANTAGE TPR / FLAT	ROLLER	675	8-81-220GF	8-82-220GF	9			
		ADVANTAGE HEALTH	ROLLER	675	8-81-220MF	8-82-220MF	9			
		POLYOLEFIN POLYOLEFIN	PLAIN ROLLER	900	8-81-531 8-81-532	8-82-531 8-82-532	9			
		POLYOLEFIN POLYLOC / GREY	ROLLER	1,000	8-81-220G	8-82-220G	9			
	2	POLYLOC / BLUE	ROLLER	1,000	8-81-220P	8-82-220P	9	0.47	0.17	
8	_	PHENOLIC	PLAIN	1,250	8-81-122	8-82-122	9	9 1/2	6 1/2	
		PHENOLIC	ROLLER	1,250	8-81-222	8-82-222	9			
		CAST IRON	ROLLER	1,250	8-81-250	8-82-250	10			
		MOLDON POLYURETHANE /	ROLLER	1,250	8-81-720	8-82-720	10			
		ALUMINUM CORE	HOLLEIT	1,200	5 51 720	5 52 720	.0			
		MOLDON POLYURETHANE / CAST	ROLLER	1,250	8-81-720Cl	8-82-720Cl	10			
I		IRON CORE			8-81-760	8-82-760	10			
		LSOLID ELASTOMER	I ROLLER	1 250						
		SOLID ELASTOMER SOLID ELASTOMER	ROLLER PREC. BALL	1,250 1,250	8-81-770	8-82-770	10			

^{*}Available in Grey (consult factory).

B13 Series

Swivel & Rigid Top Plate

Capacity to 1,400 pounds each

FEATURES

- Design: kingpinless style swivel raceway.
- ✓ Swivel Construction: 5/16" thick 1045 steel top plate; one row of 3/8" ball bearings mounted in a heat treated precision machined raceway.
- Finish: bright zinc plating to resist rust and corrosion.
- Axle: 1/2" diameter with lock nut.
- ✓ Fork Legs: 1/4" x 2" 1045 steel welded inside and out.
- Zerk Grease Fitting: swivel raceway and wheels with roller bearings.

CROSS SECTION



CASTER OPTIONS



Face Contact Brake: to order, add suffix "FCB".



Swivel Lock / Bolt-On: field installable 4-position swivel

lock-to order, add suffix "SL".

- ✓ Special Load Height: optional 10-1/8" on 8" diameter models.
- Shock Absorbing: corrosion resistant polyurethane spring protects cargo from shocks and vibrations.





MOUNTING PLATE

Top Plate Size	Bolt Hole Spacing	Mounting Bolt Size
Standard Plate		
4" x 4-1/2"	2-5/8" x 3-5/8" to 3" x 3"	3/8"
O. C. and Distance		0,0

Optional Plate consult factory.

4-1/2" x 6-1/4"	2-7/16" x 4-15/16" to 3-3/8" x 5-1/4"	3/8"
-----------------	------------------------------------------	------



Cast Iron



Ductile Iron



Phenolic



Polyurethane



Triton



Solid Elastomer 73D



Magnum Orange 73D(±5)



Magnum Grey 60D(±5)



Magnum Blue 95A(±5)



Magnum Red 80A(±5)



Magnum Black 70A(±5)

5

B13 Swivel and J23 Rigid Casters

Wheel Diameter (Inches)	Tread Width (Inches)	Wheel Type	Bearing	Capacity (Pounds)	Swivel Caster Model Number		Load Height (Inches)	Swivel Offset (Inches)
		CAST IRON	ROLLER	700	B413CIB	J423CIB		
		MAGNUM ORANGE 73D	PREC. BALL	900	B413UAP.73D	J423UAP.73D		
		MAGNUM GRAY 60D	PREC. BALL	800	B413UAP.60D	J423UAP.60D		
		MAGNUM BLUE 95A	PREC. BALL	700	B413UAP.95A	J423UAP.95A		
4	2	MAGNUM RED 80A	PREC. BALL	500	B413UAP.80A	J423UAP.80A	5- 5/8	1-3/16
-		MAGNUM BLACK 70A	PREC. BALL	400	B413UAP.70A	J413UAP.70A		
		PHENOLIC	ROLLER	800	B413ACB	J423ACB		
		POLYURETHANE ON CAST IRON	ROLLER	700	B413MPB	J423MPB		
		SOLID ELASTOMER 73D	PREC. BALL	1000	B413MEPB	J423MEPB		
		CAST IRON	ROLLER	900	B513CIB	J523CIB		
		DUCTILE IRON	ROLLER	1400	B513DFB	J523DFB		
5	2	PHENOLIC	ROLLER	1000	B513ACB	J523ACB	6-1/2	1-3/8
0	_	POLYURETHANE ON CAST IRON	ROLLER	1000	B513MPB	J523MPB	0 /2	' ''
		SOLID ELASTOMER 73D	PREC. BALL	1000	B513MEPB	J523MEPB		
		LOAGT IDON	L DOLLED	1000	DO4 DOID	LICOCOID		ı
		CAST IRON	ROLLER	1000	B613CIB	J623CIB		
		DUCTILE IRON	ROLLER	1400	B613DFB	J623DFB		
		MAGNUM ORANGE 73D	PREC. BALL	1000	B613UAP.73D	J623UAP.73D	,	
		MAGNUM GRAY 60D	PREC. BALL	1000	B613UAP.60D	J623UAP.60D		
_	_	MAGNUM BLUE 95A	PREC. BALL	750	B613UAP.95A	J623UAP.95A		4 0/
6	2	MAGNUM RED 80A	PREC. BALL	500	B613UAP.80A	J623UAP.80A	7-1/2	1-9/16
		MAGNUM BLACK 70A	PREC. BALL	410	B613UAP.70A	J623UAP.70A		
		PHENOLIC	ROLLER	1200	B613ACB	J623ACB		
		POLYURETHANE ON CAST IRON	ROLLER	1200	B613MPB	J623MPB		
		SOLID ELASTOMER 73D	PREC. BALL	1000	B613MEPB	J623MEPB		
		TRITON	ROLLER	1250	B613TRB	J623TRB		
		CAST IRON	ROLLER	1000	B813CIB	J823CIB		
		DUCTILE IRON	ROLLER	1400	B813DFB	J823DFB		
		MAGNUM ORANGE 73D	PREC. BALL	1200	B813UAP.73D	J823UAP.73D		
		MAGNUM GRAY 60D	PREC. BALL	1000	B813UAP.60D	J823UAP.60D		
	_	MAGNUM BLUE 95A	PREC. BALL	900	B813UAP.95A	J823UAP.95A	0.1/0.*	0.1/.
8	2	MAGNUM RED 80A	PREC. BALL	800	B813UAP.80A	J823UAP.80A	9-1/2*	2-1/4
		MAGNUM BLACK 70A	PREC. BALL	500	B813UAP.70A	J823UAP.70A		
İ		PHENOLIC	ROLLER	1400	B813ACB	J823ACB		
		POLYURETHANE ON CAST IRON	ROLLER	1200	B813MPB	J823MPB		
		SOLID ELASTOMER 73D	PREC. BALL	1000	B813MEPB	J823MEPB		

^{*} For optional 10-1/8" overall height, add suffix -10-1/8 to model number.



BSA13 Shock Absorbing Swivel and JSA23 Shock Absorbing Rigid Casters

Wheel Diameter (Inches)	Tread Width (Inches)	Wheel Type	Bearing	Capacity (Pounds)	Swivel Caster Model Number	Rigid Caster Model Number	Load Height (Inches)	Swivel Offset (Inches)
		CAST IRON	ROLLER	1000	BSA613CIB	JSA623CIB		
		DUCTILE IRON	ROLLER	1400	BSA613DFB	JSA623DFB		
		MAGNUM ORANGE 73D	PREC. BALL	1000	BSA613UAP.73D	JSA623UAP.73D		
		MAGNUM GRAY 60D	PREC. BALL	1000	BSA613UAP.60D	JSA623UAP.60D		
		MAGNUM BLUE 95A	PREC. BALL	750	BSA613UAP.95A	JSA623UAP.95A		
6	2	MAGNUM RED 80A	PREC. BALL	500	BSA613UAP.80A	JSA623UAP.80A	8	3-1/8
		MAGNUM BLACK 70A	PREC. BALL	410	BSA613UAP.70A	JSA623UAP.70A		
		PHENOLIC	ROLLER	1200	BSA613ACB	JSA623ACB		
		POLYURETHANE ON CAST IRON	ROLLER	1200	BSA613MPB	JSA623MPB		
		SOLID ELASTOMER 73D	PREC. BALL	1000	BSA613MEPB	JSA623MEPB		
		TRITON	ROLLER	1250	BSA613TRB	JSA623TRB		
		LOAGT IDON	DOLLED I	1000	DO A O 4 O O ID	IO A COCCUP		
		CAST IRON	ROLLER	1000	BSA813CIB	JSA823CIB		
		DUCTILE IRON	ROLLER	1400	BSA813DFB	JSA823DFB		
		MAGNUM ORANGE 73D	PREC. BALL	1200	BSA813UAP.73D	JSA823UAP.73D		
		MAGNUM GRAY 60D	PREC. BALL	1000	BSA813UAP.60D	JSA823UAP.60D		
8	2	MAGNUM BLUE 95A	PREC. BALL	900	BSA813UAP.95A	JSA823UAP.95A	10-1/8	3-1/4
0	_	MAGNUM RED 80A	PREC. BALL	800	BSA813UAP.80A	JSA823UAP.80A	10 70	0 74
		MAGNUM BLACK 70A	PREC. BALL	500	BSA813UAP.70A	JSA823UAP.70A		
		PHENOLIC	ROLLER	1400	BSA813ACB	JSA823ACB		
		POLYURETHANE ON CAST IRON	ROLLER	1200	BSA813MPB	JSA823MPB		
		SOLID ELASTOMER 73D	PREC. BALL	1000	BSA813MEPB	JSA823MEPB		

BH Series

Kingpinless Swivel & Rigid Top Plate

Capacity to 3,000 pounds each

FEATURES

- Design: kingpinless style swivel raceway.
- Swivel Construction: 5/16" thick 1045 steel top plate; one row of 1/2" ball bearings mounted in a heat treated precision machined raceway.
- Finish: zinc plating to resist rust and corrosion.
- Axle: 3/4" diameter with lock nut.
- ✓ Fork Legs: 5/16" x 2-1/2" 1045 steel welded inside and out.
- Zerk Grease Fitting: swivel raceway and wheels with roller bearings.

CASTER OPTIONS

✓ Face Contact Brake: to



order, add suffix"**FCB**".

Swivel Lock / Bolt-On: field installable



4-position swivel lock to order, add suffix "**SL**".

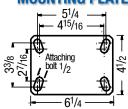
Alternate Wheel Bearings: consult factory.

CROSS SECTION





MOUNTING PLATE









Ductile Iron



Forged Steel



Moldon



Phenolic



Polyurethane



Polyurethane 82A

			Rubber					
Wheel Diameter (Inches)	Tread Width (Inches)	Wheel Type	Bearing	Capacity (Pounds)	Swivel Caster Model Number	Rigid Caster Model Number	Load Height (Inches)	Swivel Offset (Inches)
		CAST IRON	ROLLER	2,500	BH63CIB	W633CIB		
		DUCTILE IRON	ROLLER	3,000	BH63DFB	W633DFB		
6	3	FORGED STEEL	ROLLER	3,000	BH63DXB	W633DXB	7-1/2	1-3/8
O	ა	MOLDON RUBBER	ROLLER	680	BH63M0B	W633M0B	1-1/2	1-3/8
		PHENOLIC	ROLLER	2,000	BH63ACB	W633ACB		
		POLYURETHANE	ROLLER	2,200	BH63MPB	W633MPB		
	2 1/2	SOFT POYURETHANE (82A)	PREC. BALL	1,600	BH83SPPB25	W833SPPB25		
		CAST IRON	ROLLER	2,500	BH83CIB	W833CIB		
		DUCTILE IRON	ROLLER	3,000	BH83DFB	W833DFB		
		FORGED STEEL	ROLLER	3,000	BH83DXB	W833DXB	10 1/0	0 1/0
8	3	MOLDON RUBBER	ROLLER	2,500	BH83M0B	W833M0B	10-1/8	2-1/8
		PHENOLIC	ROLLER	2,500	BH83ACB	W833ACB		
		POLYURETHANE	ROLLER	2,500	BH83MPB	W833MPB		
		SOFT POYURETHANE (82A)	PREC. BALL	2,000	BH83SPPB	W833SPPB		<u> </u>
		CAST IRON	ROLLER	2,500	BH103CIB	W1033CIB		
		DUCTILE IRON	ROLLER	3,000	BH103DFB	W1033DFB		
40	0	FORGED STEEL	ROLLER	3,000	BH103DXB	W1033DXB	44 1/0	0 1/4
10	3	MOLDON RUBBER	ROLLER	1,000	BH103M0B	W1033M0B	11-1/2	2-1/4
		PHENOLIC	ROLLER	2,900	BH103ACB	W1033ACB		
		POLYURETHANE	ROLLER	3,000	BH103MPB	W1033MPB		
		CAST IRON	ROLLER	2,500	BH123CIB	W1233CIB		
		DUCTILE IRON	ROLLER	3,000	BH123DFB	W1233DFB		
12	3	MOLDON RUBBER	ROLLER	1,200	BH123M0B	W1233M0B	13-1/2	2-3/4
		PHENOLIC	ROLLER	3,000	BH123ACB	W1233ACB	, .	
		POLYURETHANE	ROLLER	3,000	BH123MPB	W1233MPB		

B27 Series

Kingpinless Swivel & Rigid Top Plate

Capacity to 5,000 pounds each

FEATURES

- Design: kingpinless style swivel raceway.
- Swivel Construction: 3/8" thick 1045 steel top plate; one row of 1/2" ball bearings mounted in a heat treated precision machined raceway.
- Finish: zinc plating to resist rust and corrosion.
- Axle: 3/4" diameter with lock nut.
- ✓ Fork Legs: 5/16" x 3" 1045 steel welded inside and out.
- Zerk Grease Fitting: swivel raceway and wheels with roller bearings.

CASTER OPTIONS

Face Contact Brake: to



order, add suffix "**FCB**".

Swivel Lock / Bolt-On: field installable



4-position swivel lock to order, add suffix "SL".

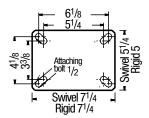
Alternate Wheel Bearings: consult factory.

CROSS SECTION





MOUNTING PLATE









Ductile Iron



Forged Steel



Moldon Rubber



Phenolic



Polyurethane



Polyurethane 82A

Wheel Diameter (Inches)	Tread Width (Inches)	Wheel Type	Bearing	Capacity (Pounds)	Swivel Caster Model Number	Rigid Caster Model Number	Load Height (Inches)	Swivel Offset (Inches)
		CAST IRON	ROLLER	2,500	B627CIB	637CIB		
		DUCTILE IRON	ROLLER	3,000	B627DFB	637DFB		
6	3	FORGED STEEL	ROLLER	5,000	B627DXB	637DXB	8	2-1/4
U		MOLDON RUBBER	ROLLER	680	B627M0B	637M0B	0	2-1/4
		PHENOLIC	ROLLER	2,000	B627ACB	637ACB		
		POLYURETHANE	ROLLER	2,200	B627MPB	637MPB		
		CAST IRON	ROLLER	2,500	B827CIB	837CIB		
		DUCTILE IRON	ROLLER	3,200	B827DFB	837DFB		
		FORGED STEEL	ROLLER	5,000	B827DXB	837DXB		
8	3	MOLDON RUBBER	ROLLER	900	B827M0B	837M0B	10-1/2	3
	_	PHENOLIC	ROLLER	2,000	B827ACB	837ACB		_
		POLYURETHANE	ROLLER	2,500	B827MPB	837MPB		
		SOFT POLYURETHANE (82A)	PREC. BALL	2,000	B827SPPB	837SPPB		<u> </u>
		CAST IRON	ROLLER	2,500	B1027CIB	1037CIB		
		DUCTILE IRON	ROLLER	3,500	B1027DFB	1037DFB		
	_	FORGED STEEL	ROLLER	5,000	B1027DXB	1037DIB		
10	3	MOLDON RUBBER	ROLLER	1,000	B1027M0B	1037M0B	12-1/2	3-3/8
		PHENOLIC	ROLLER	2,900	B1027ACB	1037ACB		
		POLYURETHANE	ROLLER	3,000	B1027MPB	1037MPB		
ì		CAST IRON	ROLLER	2,500	B1227CIB	1237CIB		
		DUCTILE IRON	ROLLER	3,800	B1227DFB	1237DFB		
12	3	MOLDON RUBBER	ROLLER	1,200	B1227M0B	1237M0B	15-1/2	4-1/4
12	0	PHENOLIC	ROLLER	3,500	B1227ACB	1237ACB	10 ./2	7 ./4
		POLYURETHANE	ROLLER	3,500	B1227MPB	1237MPB		

Stainless Steel Top Plate

Capacity to 325 pounds each

Polished grade 304 stainless steel designed to prevent rust and corrosion in the most demanding wet, damp and corrosive environments. Stainless steel is impervious to repeated washings, thereby reducing maintenance and providing longer caster life. All component metal parts including ball bearings, axle, nut, spanner bushing and dust cap are stainless steel.

FEATURES

- ✓ Finish: Stainless steel
- ✓ Dust Cap: all swivel models feature dust cap which protects swivel raceway bearings and improves performance.
- ✓ Swivel Construction: stainless steel grade 440 ball bearings with hardened double raceway construction. Bearings are magnetic.
- Axle: 3/8" diameter stainless steel axle with lock nut.
- ✓ King Pin: 1/2" stainless steel rivet, hydraulically upset.
- Grease Temperature Range: -45°F to +260°F

CASTER OPTIONS

✓ PosiLoc® Brake: stainless steel construction; to order, add "PL"



✓ VertiLoc® Brake: stainless steel construction; to order, add "VL" to end of model number.

to end of model

number.

Swivel Lock: Locks caster in



trailing position at 180° while wheel spins freely. To order specify "1PSL".

✓ Swivel Grease Seal: Includes zerk in the dust cap.



To order, add "GS" to end of model number.

- ✓ Thread Guards: See page 94 for thread quard availability.
- ✓ Optional Top Plate Sizes: variety of top plate sizes available consult factory.





5-S31-121 PLT 2 (shown in photo)

5-S30-213GD PLT 2 (shown in photo)

MOUNTING OPTIONS

Top Plate Sizes (swivel & rigid): to order, add Plate Mounting Code to end of model number (Example: 5-S30-314G PLT 2).

Mounting Code	Top Plate Size	Bolt Hole Spacing	Mounting Bolt Size
PLT 2	2-3/8" x 3-5/8"	1-3/4" x 3"	5/16"
PLT 3	3-1/8" x 4-1/8"	2-3/8" x 3-7/16"	5/16"
PLT 5	3-3/4" x 4-1/2"	2-5/8" x 3-5/8 " to 3" x 3"	3/8"







Advantage



Round or Flat



Advantage Heat Advantage Health



Welded Disc



Polyolefin



Phenolic



PolyLoc



Hi-Temp

TPR Round	TPR Fla	t Round of Flat Antim	icrobiai	Polyurethan	10		Grey	Resin	
Wheel Diameter (Inches)	Tread Width (Inches)	Wheel Type	Bearing	Capacity (Pounds)	Swivel Caster Model Number	Rigid Caster Model Number	Approximate Weight (Pounds)	Load Height (Inches)	Swivel Radius (Inches)
		ADVANTAGE TPR / ROUND	DELRIN	250	4-S30-314GD	4-S31-314GD	2-1/4		
		ADVANTAGE TPR / FLAT	DELRIN	300	4-S30-314GF	4-S31-314GF	2-1/4		
_	1 1/4	POLYOLEFIN	SS SLEEVE	300	4-S30-513	4-S31-513	2-1/4		
4	1 '/4	POLYLOC / GREY	DELRIN	300	4-S30-314G	4-S31-314G	2-1/4	E 1/40	2.1/0
		ADVANTAGE HEAT FLAT ¹	SS BALL	300	4-S30-213RTF	4-S31-213RTF	2-1/4	5 1/16	3 1/2
		ADVANTAGE HEALTH	SS BALL	300	4-S30-213MF	4-S31-213MF	2-1/4		
	1 1/2	PHENOLIC	SS SLEEVE	300	4-S30-121	4-S31-121	2-1/4		
	1 1/2	HI-TEMP RESIN	PLAIN	300	4-S30-521HT	4-S31-121HT	2-1/4		
		ADVANTAGE TPR / ROUND ²	SS BALL	250	5-S30-213GD	5-S31-213GD	2-3/4		
		POLYOLEFIN	SS SLEEVE	300	5-S30-513	5-S31-513	2-3/4		
	1 1/4	WELDED DISC / POLYURETHANE	SS SLEEVE	300	5-S30-113P	5-S31-113P	2-3/4		
		POLYLOC / GREY ²	SS BALL	300	5-S30-213G	5-S31-213G	2-3/4		
5		ADVANTAGE HEAT FLAT ¹	SS BALL	300	5-S30-213RTF	5-S31-213RTF	2-3/4	6 1/8	4
		ADVANTAGE HEALTH	SS BALL	300	5-S30-213MF	5-S31-213MF	2-3/4		
		ADVANTAGE TPR / FLAT	DELRIN	325	5-S30-213GF	5-S31-213GF	2-3/4		
	1 1/2	PHENOLIC	SS SLEEVE	300	5-S30-121	5-S31-121	2-3/4		
	1 '/2	HI-TEMP RESIN	PLAIN	325	5-S30-521NHT	5-S31-NHT	2-3/4		
		ADVANTAGE TPR / ROUND	DELRIN	300	6-S30-314GD	6-S31-314GD	3-1/4		
		POLYOLEFIN	SS SLEEVE	300	6-S30-521	6-S31-521	3-1/4		
	1 1/4	POLYLOC / GREY ¹	SS BALL	300	6-S30-213G	6-S31-213G	3-1/4	7 2/10	4.1/2
6		ADVANTAGE HEAT FLAT	SS BALL	325	6-S30-213RTF	6-S31-213RTF	3-1/4	7 3/16	4 1/2
		ADVANTAGE HEALTH	SS BALL	325	6-S30-213MF	6-S31-213MF	3-1/4		
	1 1/2	PHENOLIC	SS SLEEVE	300	6-S30-121	6-S31-121	3-1/4		

Stainless Steel Round Stem

Capacity to 325 pounds each

Polished grade 304 stainless steel designed to prevent rust and corrosion in the most demanding wet, damp and corrosive environments. Stainless steel is impervious to repeated washings, thereby reducing maintenance and providing longer caster life. All component metal parts including top plate or stems ball bearings, axle, nut, spanner bushing and dust cap are stainless steel.

FEATURES

- ✓ Finish: Stainless steel
- ✓ Dust Cap: all swivel models feature dust cap which protects swivel raceway bearings and improves performance.
- ✓ Swivel Construction: stainless steel grade 440 ball bearings with hardened double raceway construction. Bearings are magnetic.
- ✓ Axle: 3/8" diameter stainless steel axle with lock nut.
- ✓ King Pin: 1/2" stainless steel rivet, hydraulically upset.
- ✓ Grease Temperature Range: -45° F to $+260^{\circ}$ F

CASTER OPTIONS

PosiLoc® Brake: stainless steel



construction; to order, add "PL" to end of model number.

VertiLoc® Brake: stainless steel



construction; to order, add "VL" to end of model number.

✓ Swivel Grease Seal: Includes



zerk in the dust cap. To order, add "GS" to end of model number.

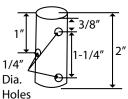
✓ Thread Guards: See page 94 for thread guard availability.



5-S32-113P (shown in photo)

MOUNTING

Standard Round Stem Size: 3/4" diameter x 2" long with three



drilled holes 1/4" diameter.

Top View













Advantage Heat Advantage Health



Welded Disc



Polyolefin







Hi-Temp Resin

TPR Round	TPR Fla	at Round or Flat Antim	iicrobial	Polyurethar	10		Gre	еу
Wheel Diameter (Inches)	Tread Width (Inches)	Wheel Type	Bearing	Capacity (Pounds)	Round Stem Model Number	Approximate Weight (Pounds)	Load Height (Inches)	Swivel Radius (Inches)
		ADVANTAGE TPR / ROUND	DELRIN	250	4-S32-314GD	2-1/4		
		ADVANTAGE TPR / FLAT	DELRIN	300	4-S32-314GF	2-1/4		
	1 1/4	POLYOLEFIN	SS SLEEVE	300	4-S32-513	2-1/4		
4	1 1/4	POLYLOC / GREY	DELRIN	300	4-S32-314G	2-1/4	1 15/40	0.1/0
		ADVANTAGE HEAT FLAT ¹	SS BALL	300	4-S32-213RTF	2-1/4	4 15/16	3 1/2
		ADVANTAGE HEALTH	SS BALL	300	4-S32-213MF	2-1/4		
	1 1/0	PHENOLIC	SS SLEEVE	300	4-S32-121	2-1/4		
	1 1/2	HI-TEMP RESIN	PLAIN	300	4-S32-521HT	2-1/4		
	1 1/4	ADVANTAGE TPR / ROUND ²	SS BALL	250	5-S32-213GD	2-3/4		
		POLYOLEFIN	SS SLEEVE		5-S32-513	2-3/4		
		WELDED DISC / POLYURETHANE			5-S32-113P	2-3/4	6	
		POLYLOC / GREY ²	SS BALL	300	5-S32-213G	2-3/4		
5		ADVANTAGE HEAT FLAT ¹	SS BALL	300	5-S32-213RTF	2-3/4		4
		ADVANTAGE HEALTH	SS BALL	300	5-S32-213MF	2-3/4	•	·
		ADVANTAGE TPR / FLAT	DELRIN	325	5-S32-314GF	2-3/4		
	4 1/2	PHENOLIC	SS SLEEVE		5-S32-121	2-3/4		
	1 1/2	HI-TEMP RESIN	PLAIN	325	5-S32-521NHT	2-3/4		
		ADVANTAGE TPR / ROUND	DELRIN	300	6-S32-314GD	3-1/4		
		POLYOLEFIN	SS SLEEVE		6-S32-521	3-1/4		
	1 1/4	POLYLOC / GREY ¹	SS BALL	300	6-S32-213G	3-1/4	- 4 /	
6	. , .	ADVANTAGE HEAT FLAT	SS BALL	325	6-S32-213RTF	3-1/4	7 1/16	4 1/2
		ADVANTAGE HEALTH	SS BALL	325	6-S32-213MF	3-1/4		
	1 1/2	PHENOLIC	SS SLEEVE	300	6-S32-121	3-1/4		

Stainless Steel Spring Ring Stem

Capacity to 325 pounds each

Polished grade 304 stainless steel designed to prevent rust and corrosion in the most demanding wet, damp and corrosive environments. Stainless steel is impervious to repeated washings, thereby reducing maintenance and providing longer caster life. All component metal parts including ball bearings, axle, nut, spanner bushing and dust cap are stainless steel.

FEATURES

- ✓ Finish: Stainless steel
- ✓ Dust Cap: all swivel models feature dust cap which protects swivel raceway bearings and improves performance.
- Swivel Construction: stainless steel grade 440 ball bearings with hardened double raceway construction. Bearings are magnetic.
- ✓ Axle: 3/8" diameter stainless steel axle with lock nut.
- ✓ King Pin: 1/2" stainless steel rivet, hydraulically upset.
- ✓ Grease Temperature Range: $-45^{\circ}F$ to $+260^{\circ}F$

CASTER OPTIONS

✓ PosiLoc® Brake: stainless steel



construction: to order, add "PL" to end of model number.

VertiLoc® Brake: stainless steel



construction; to order, add "VL" to end of model number.

✓ Swivel Grease Seal: Includes



zerk in the dust cap. To order, add "GS" to end of model number.

- ✓ Thread Guards: See page 94 for thread guard availability.
- Optional Stem Sizes: variety of stem sizes available - consult factory



5-S34-214G (shown in photo)

MOUNTING

Standard Spring Ring Stem Size: .845" diameter x 2-3/16" long

WHEEL OPTIONS























Advantage Heat Advantage Health Round or Flat

Antimicrobial

Welded Disc Polyurethane

Polyolefin

Phenolic

PolyLoc

Hi-Temp Resin

TPR Rou			nicrobial	Polyurethan		THOUGH	Gr	
Wheel Diamete (Inches	er Width	Wheel Type	Bearing	Capacity (Pounds)	Spring Ring Stem Model Number	Approximate Weight (Pounds)	Load Height (Inches)	Swivel Radius (Inches)
		ADVANTAGE TPR / ROUND	DELRIN	250	4-S34-314GD	2-1/4		
		ADVANTAGE TPR / FLAT	DELRIN	300	4-S34-314GF	2-1/4		
	1 1/4	POLYOLEFIN	SS SLEEVE	300	4-S34-513	2-1/4		
4	1 '/4	POLYLOC / GREY	DELRIN	300	4-S34-314G	2-1/4	4 15/40	0.1/0
		ADVANTAGE HEAT FLAT ¹	SS BALL	300	4-S34-213RTF	2-1/4	4 15/16	3 1/2
		ADVANTAGE HEALTH	SS BALL	300	4-S34-213MF	2-1/4		
	1 1/2	PHENOLIC	SS SLEEVE	300	4-S34-121	2-1/4		
	1 '/2	HI-TEMP RESIN	PLAIN	300	4-S34-521HT	2-1/4		
		ADVANTAGE TPR / ROUND ²	SS BALL	250	5-S34-213GD	2-3/4		
		POLYOLEFIN	SS SLEEVE	300	5-S34-513	2-3/4		
		WELDED DISC / POLYURETHANE		300	5-S34-113P	2-3/4		
	1 1/4	POLYLOC / GREY ²	SS BALL	300	5-S34-213G	2-3/4		
5	' ' '	ADVANTAGE HEAT FLAT ¹	SS BALL	300	5-S34-213RTF	2-3/4	6	4
	İ	ADVANTAGE HEALTH	SS BALL	300	5-S34-213MF	2-3/4		•
		ADVANTAGE TPR / FLAT	DELRIN	325	5-S34-314GF	2-3/4		
	1 1/2	PHENOLIC	SS SLEEVE	300	5-S34-121	2-3/4		
	1 '/2	HI-TEMP RESIN	PLAIN	325	5-S34-521NHT	2-3/4		
		ADVANTAGE TPR / ROUND	DELRIN	300	6-S34-314GD	3-1/4		
		POLYOLEFIN	SS SLEEVE	300	6-S34-521	3-1/4		
_	1 1/4	POLYLOC / GREY ¹	SS BALL	300	6-S34-213G	3-1/4	7.47	447
6	' ' '	ADVANTAGE HEAT FLAT	SS BALL	325	6-S34-213RTF	3-1/4	7 1/16	4 1/2
		ADVANTAGE HEALTH	SS BALL	325	6-S34-213MF	3-1/4		
	1 1/2	PHENOLIC	SS SLEEVE	300	6-S34-121	3-1/4		

Stainless Steel Threaded Stem

Capacity to 325 pounds each

Polished grade 304 stainless steel designed to prevent rust and corrosion in the most demanding wet, damp and corrosive environments. Stainless steel is impervious to repeated washings, thereby reducing maintenance and providing longer caster life. All component metal parts including ball bearings. axle, nut, spanner bushing and dust cap are stainless steel.

FEATURES

- ✓ Finish: Stainless steel
- ✓ Dust Cap: all swivel models feature dust cap which protects swivel raceway bearings and improves performance.
- Swivel Construction: stainless steel grade 440 ball bearings with hardened double raceway construction. Bearings are magnetic.
- ✓ Axle: 3/8" diameter stainless steel axle with lock nut.
- ✓ King Pin: 1/2" stainless steel rivet, hydraulically upset.
- ✓ Grease Temperature Range: $-45^{\circ}F$ to $+260^{\circ}F$

CASTER OPTIONS

✓ PosiLoc® Brake: stainless steel



construction: to order, add "PL" to end of model number.

VertiLoc® Brake: stainless steel



construction; to order, add "VL" to end of model number.

✓ Swivel Grease Seal: Includes



zerk in the dust cap. To order, add "GS" to end of model number.

- ✓ Thread Guards: See page 94 for thread guard availability.
- Optional Stem Sizes: variety of stem sizes available - consult factory



MOUNTING

Standard Threaded Stem Size: 1/2" diameter - 13 x 1-1/2" long.

Other stems available. Consult factory.











Round or Flat



Advantage Heat Advantage Health Antimicrobial



Welded Disc Polyurethane



Polyolefin





PolyLoc



Hi-Temp Resin

TEN HOURING TENT HALL THOUSING OF THAT THE THIRD OF THAT				roiyuretiia	IIC		arey	
Wheel Diameter (Inches)	Tread Width (Inches)	Wheel Type	Bearing	Capacity (Pounds)	Threaded Stem Model Number	Approximate Weight (Pounds)	Load Height (Inches)	Swivel Radius (Inches)
		ADVANTAGE TPR / ROUND	DELRIN	250	4-S36-314GD	2-1/4		
		ADVANTAGE TPR / FLAT	DELRIN	300	4-S36-314GF	2-1/4		
4	1 1/4	POLYOLEFIN	SS SLEEVE	300	4-S36-513	2-1/4		
		POLYLOC / GREY	DELRIN	300	4-S36-314G	2-1/4	4 1E/.a	0.1/0
		ADVANTAGE HEAT FLAT ¹	SS BALL	300	4-S36-213RTF	2-1/4	4 15/16	3 1/2
		ADVANTAGE HEALTH	SS BALL	300	4-S36-213MF	2-1/4		
	1 1/2	PHENOLIC	SS SLEEVE	300	4-S36-121	2-1/4		
	1 1/2	HI-TEMP RESIN	PLAIN	300	4-S36-521HT	2-1/4		
	1 1/4	ADVANTAGE TPR / ROUND ²	SS BALL	250	5-S36-213GD	2-3/4		
		POLYOLEFIN	SS SLEEVE	300	5-S36-513	2-3/4		
		WELDED DISC / POLYURETHANE	SS SLEEVE		5-S36-113P	2-3/4	6	
		POLYLOC / GREY ²	SS BALL	300	5-S36-213G	2-3/4		
5		ADVANTAGE HEAT FLAT ¹	SS BALL	300	5-S36-213RTF	2-3/4		4
		ADVANTAGE HEALTH	SS BALL	300	5-S36-213MF	2-3/4	·	
		ADVANTAGE TPR / FLAT	DELRIN	325	5-S36-314GF	2-3/4		
	1 1/2	PHENOLIC	SS SLEEVE	300	5-S36-121	2-3/4		
	1 1/2	HI-TEMP RESIN	PLAIN	325	5-S36-521NHT	2-3/4		
		ADVANTAGE TPR / ROUND	DELRIN	300	6-S36-314GD	3-1/4		
		POLYOLEFIN	SS SLEEVE	300	6-S36-521	3-1/4		
_	1 1/4	POLYLOC / GREY ¹	SS BALL	300	6-S36-213G	3-1/4	7 1 /	4 1/-
6		ADVANTAGE HEAT FLAT	SS BALL	325	6-S36-213RTF	3-1/4	7 1/16	4 1/2
		ADVANTAGE HEALTH	SS BALL	325	6-S36-213MF	3-1/4		
	1 1/2	PHENOLIC	SS SLEEVE	300	6-S36-121	3-1/4		

Stainless Steel Expanding Adapter

Capacity to 325 pounds each

Polished grade 304 stainless steel designed to prevent rust and corrosion in the most demanding wet, damp and corrosive environments. Stainless steel is impervious to repeated washings, thereby reducing maintenance and providing longer caster life. All component metal parts including ball bearings. axle, nut, spanner bushing and dust cap are stainless steel.

FEATURES

- Finish: Stainless steel
- ✓ Dust Cap: all swivel models feature dust cap which protects swivel raceway bearings and improves performance.
- ✓ Swivel Construction: stainless steel grade 440 ball bearings with hardened double raceway construction. Bearings are magnetic.
- ✓ Axle: 3/8" diameter stainless steel axle with lock nut.
- ✓ King Pin: 1/2" stainless steel, hydraulically upset.
- ✓ Grease Temperature **Range:** -45°F to +260°F

CASTER OPTIONS

✓ PosiLoc® Brake: stainless



steel construction; to order, add "PL" to end of model number.

VertiLoc® Brake: stainless



steel construction; to order, add "VL" to end of model number.

Swivel Grease Seal: Includes



zerk in the dust cap. To order, add "GS" to end of model number.

- ✓ Thread Guards: See page 94 for thread guard availability.
- Optional Stem Sizes: variety of stem sizes available - consult factory



Rubber bushing expands inside of tubing as 3/4" nut beneath lower raceway is turned with wrench. Plastic bushing on bottom of stem provides stability for stem inside of tubing for tight, permanent fit.

See chart at right for adapter sizes and matching tube sizes. To order, add adapter number to end of model number (example: 5-S40-214GD 19A).

Threaded stem size (less adapter): 1/2" diameter x 2- 3/4" long.

Adapter Number	Tubing I.D. (inches)
9	3/4"
11*	7/8"
13	1"
15	1-1/8"
17 B	1-3/16"
19 C	1-3/8"
19 A*	1-1/2"
21	1-7/8"

5-S40-214GD 19A

(shown in photo)

* Features stainless steel stem, washer and knurled nut. All other adapters feature zinc plated washer and knurled nut.







Advantage TPR Flat



Round or Flat



Advantage Heat Advantage Health Antimicrobial



Welded Disc Polyurethane



Polyolefin





PolyLoc



Hi-Temp Resin

IFN NOUIIU	I F N F Id	at Hound of Flat 7 main	iioiobiai	ruiyuieiiiai	ie		GI	Ә у
Wheel Diameter (Inches)	Tread Width (Inches)	Wheel Type	Bearing	Bearing Capacity (Pounds) Expanding Adapte Stem Model Number		Approximate Weight (Pounds)	Load Height (Inches)	Swivel Radius (Inches)
		ADVANTAGE TPR / ROUND	DELRIN	250	4-S40-314GD	2-1/4		
		ADVANTAGE TPR / FLAT	DELRIN	300	4-S40-314GF	2-1/4		
	1 1/4	POLYOLEFIN	SS SLEEVE	300	4-S40-513	2-1/4		
4		POLYLOC / GREY	DELRIN	300	4-S40-314G	2-1/4	4.457	041
·		ADVANTAGE HEAT FLAT ¹	SS BALL	300	4-S40-213RTF	2-1/4	4 15/16	3 1/2
		ADVANTAGE HEALTH	SS BALL	300	4-S40-213MF	2-1/4		
		PHENOLIC	SS SLEEVE	300	4-S40-121	2-1/4		
	1 1/2	HI-TEMP RESIN	PLAIN	300	4-S40-521HT	2-1/4		
		ADVANTAGE TPR / ROUND ²	SS BALL	250	5-S40-213GD	2-3/4		4
		POLYOLEFIN	SS SLEEVE	300	5-S40-513	2-3/4		
	1 1/4	WELDED DISC / POLYURETHANE	SS SLEEVE	300	5-S40-113P	2-3/4	6	
		POLYLOC / GREY ²	SS BALL	300	5-S40-213G	2-3/4		
5		ADVANTAGE HEAT FLAT ¹	SS BALL	300	5-S40-213RTF	2-3/4		
		ADVANTAGE HEALTH	SS BALL	300	5-S40-213MF	2-3/4	_	
		ADVANTAGE TPR / FLAT	DELRIN	325	5-S40-314GF	2-3/4		
	1 1/0	PHENOLIC	SS SLEEVE	300	5-S40-121	2-3/4		
	1 1/2	HI-TEMP RESIN	PLAIN	325	5-S40-521NHT	2-3/4		
		ADVANTAGE TPR / ROUND	DELRIN	300	6-S40-314GD	3-1/4		
		POLYOLEFIN	SS SLEEVE		6-S40-521	3-1/4		
6	1 1/4	POLYLOC / GREY ¹	SS BALL	300	6-S40-213G	3-1/4	7 1/40	11/0
6		ADVANTAGE HEAT FLAT	SS BALL	325	6-S40-213RTF	3-1/4	7 1/16	4 1/2
		ADVANTAGE HEALTH	SS BALL	325	6-S40-213MF	3-1/4		
	1 1/2	PHENOLIC	SS SLEEVE	300	6-S40-121	3-1/4		

Stainless Steel Top Plate

Capacity to 1,250 pounds each

Polished grade 304 stainless steel designed to prevent rust and corrosion in the most demanding wet, damp and corrosive environments. Stainless steel is impervious to repeated washings, thereby reducing maintenance and providing longer caster life. All component metal parts including ball bearings, axle, nut, and spanner bushing are stainless steel.

FEATURES

- ✓ Finish: Stainless steel
- ✓ Design: Stainless steel top plate and fork legs, case hardened for strength.
- Swivel Construction: stainless steel grade 440 ball bearings with hardened double raceway construction. Bearings are magnetic.
- ✓ Axle: 1/2" diameter stainless steel bolt with lock nut with zerk in raceway.
- ✓ King Pin: 5/8" stainless steel rivet, hydraulically upset.
- ✓ Fork Leg Spacing: 2-1/2"
- Grease Temperature Range: -45°F to +260°F

CASTER OPTIONS

✓ VertiLoc® Brake: stainless



steel construction; to order, add "VL" to end of model number.

✓ Swivel Lock / Bolt-On: Field



installable 4- position stainless steel swivel lock.

To order specify swivel lock number 3091-17. See page 92 for details.

Stainless Steel Roller Bearing: to order, add "SRB" to end of model number (Example: 6-S81-320GF SRB).



Swivel Grease Seal: To order, add "GS" to end of model number.

✓ Thread Guards: See page 94 for thread guard availability.



6-S82-531 (shown in photo)

6-S81-320GF

MOUNTING

Top Plate Size	Bolt Hole Spacing	Mounting Bolt Size
4" x 4 -1/2"	2-5/8" x 3-5/8" to 3" x 3"	3/8"





















Solid Elastomer





Advantage Health Antimicrobial

Polyu. Alum Core

Moldon

Polyolefin

Triton

Phenolic







PolyLoc Blue



Wheel Diameter (Inches)	Tread Width (Inches)	Wheel Type	Bearing	Capacity (Pounds)	Swivel Caster Model Number	niyiu Gastei	Approximate Weight (Pounds)	Load Height (Inches)	Swivel Radius (Inches)
		ADVANTAGE TPR / FLAT	DELRIN	375	5-S81-320GF	5-S82-320GF	5-1/2		
		ADVANTAGE HEALTH	ROLLER	375	5-S81-220MF	5-S82-220MF	5-1/2		
		POLYOLEFIN	PLAIN	650	5-S81-531	5-S82-531	5-1/2		
5	2	POLYLOC / BLUE	DELRIN	700	5-S81-320P	5-S82-320P	5-1/2	6 1/2	4 5/16
		MOLDON POLYURETHANE / ALUM. CORE							
		SOLID ELASTOMER	DELRIN	1,000	5-S81-761	5-S82-761	5-1/2		
		PHENOLIC	PLAIN	1,000	5-S81-122	5-S82-122	5-1/2		
		ADVANTAGE TPR / ROUND	DELRIN	450	6-S81-320GD	6-S82-320GD	6-1/2		
		ADVANTAGE TPR / FLAT	DELRIN	600	6-S81-320GF	6-S82-320GF	6-1/2		
		ADVANTAGE HEALTH	ROLLER	375	6-S81-220MF	6-S82-220MF	6-1/2	7-1/2	5-1/16
6	2	POLYOLEFIN	PLAIN	700	6-S81-531	6-S82-531	6-1/2		
O		POLYLOC / BLUE	DELRIN	800	6-S81-320P	6-S82-320P	6-1/2	7-1/2	3-1/10
		MOLDON POLYURETHANE / ALUM. CORE	DELRIN	900	6-S81-721	6-S82-721	6-1/2		
		SOLID ELASTOMER	DELRIN	1,100	6-S81-761	6-S82-761	6-1/2		
		PHENOLIC	PLAIN	1,200	6-S81-122	6-S82-122	6-1/2		
		TRITON	ROLLER	1,250	6-S81-535T RB	6-S82-535T RB	6-1/2		
		ADVANTAGE TPR / ROUND	DELRIN	450	8-S81-320GD	8-S82-320GD	8		
		ADVANTAGE TPR / FLAT	DELRIN	675	8-S81-320GF	8-S82-320GF	8		
		ADVANTAGE HEALTH	DELRIN	675	8-S81-220MF	8-S82-220MF	8		
8	2	POLYOLEFIN	PLAIN	900	8-S81-531	8-S82-531	8	9-1/2	6-1/2
0		POLYLOC / BLUE	DELRIN	1,000	8-S81-320P	8-S82-320P	8	9-1/2	0-1/2
		SOLID ELASTOMER	DELRIN	,	8-S81-761	8-S82-761	8		
		MOLDON POLYURETHANE / ALUM. CORE	DELRIN	1,200	8-S81-721	8-S82-721	8		
		PHENOLIC	PLAIN	1,250	8-S81-122	8-S82-122	8		

50HN Series

Infinity™ Thermoplastic Casters Swivel • Total Lock • Swivel Lock

Capacity to 300 pounds each

FEATURES

- Ideally suited for medical, high-tech and institutional equipment.
- Sleek, advanced design combines corrosion and chemical resistance with silent operation.
- Molded from engineered, reinforced thermoplastics for trouble-free performance even in wash-down applications.
- Precision ball bearing swivel raceway for smooth, effortless swivel action
- ✓ Non-marking wheel design.
- Steel top plates and mounting stems are zinc plated to resist rust.
- Axle: 3/8" diameter riveted.

CASTER OPTIONS

- Stainless steel: stainless steel top plate and mounting stems, swivel ball bearings and kingpin available – consult factory.
- Total lock: simultaneously locks swivel and wheel in any position.
- Swivel lock: swivel locks in trailing position at 180° while wheel spins freely.
- Plastic Thread Guards: to order, add "TG" to end of model number.
- Axle Caps: to order, add "A" to end of model number.
- Optional Top Plate & Stem Sizes: variety of top plate sizes available – consult factory.





5-50HN-314GD TG A PLT2 (shown in photo)

TOP PLATE MOUNTING OPTIONS

Top Plate Sizes (swivel & rigid): to order, add Plate Mounting Code to end of model number. (Example: 5-50HN-314GD TG A **PLT2**)

Mounting Code	Top Plate Size	Bolt Hole Spacing	Mounting Bolt Size		
PLT 2	2-3/8" x 3-5/8"	1-3/4" x 3"	5/16"		
PLT 3	3-1/8" x 4-1/8"	2-3/8" x 3-7/16"	5/16"		
PLT 5	3-3/4" x 4-1/2"	2-5/8" x 3-5/8 " to 3" x 3"	3/8"		
PLT 7	3-1/2" x 3-1/2"	2-5/8" x 2-5/8 "	9/32"		



5-50HN-314GD PLT 2



5-50HN-314GD TL PLT 2
(shown in photo)

Top Plate Free Swivel • Total Lock • Swivel Lock

Wheel Diameter (Inches)		Wheel Type	Bearing	Capacity (Pounds)	Free Swivel Model Number	Total Lock Model Number	Swivel Lock Model Number	Approximate Weight (Pounds)	Load Height (Inches)	Swivel Radius (Inches)
5	1 1/4	Advantage TPR / Round	Ball	250	5-50HN-213GD	5-50HN-213GD TL	5-50HN-213GD SL1	2-3/4	6 1/4	4 1/4

SPRING RING STEM MOUNTING OPTIONS

Spring Ring Stem Sizes: to order, specify stem code number and add to end of caster model number.

Stem Code	Spring Ring Stem Sizes
STEM 1	.845" diameter round x 2-3/16" long
STEM 2	.865" diameter round x 2-3/16" long
STEM 3	.860" diameter SQUARE x 2-3/16" long



5-54HN-314GD STEM 1 (shown in photo)



5-54HN-314GD TL STEM 1 (shown in photo)

Spring Ring Stem

Free Swivel • Total Lock • Swivel Lock

 neel neter hes)	Tread Width (Inches)	Wheel Type	Bearing	Capacity (Pounds)	Free Swivel Model Number	Total Lock Model Number	Swivel Lock Model Number	Approximate Weight (Pounds)	Load Height (Inches)	Swivel Radius (Inches)
5	1 1/4	Advantage TPR / Round	Ball	250	5-54HN-213GD	5-54HN-213GD TL	5-54HN-213GD SL1	2-3/4	6 1/4	4 1/4

THREADED STEM MOUNTING OPTIONS

Threaded Stem Sizes: to order, specify stem code number and add to end of caster model number. (Example: 5-56HN-314GD **STEM 1**).

Stem Code	Threaded Stem Sizes
STEM 1	1/2" diameter -13 x 3/4" long
STEM 2	1/2" diameter -13 x 1" long
STEM 3	1/2" diameter –13 x 1-1/2" long
STEM 5	1/2" diameter -20 x 2-1/4" long
STEM 6	5/8" diameter -11 x 1-1/4" long
STEM 7	5/8" diameter - 18 x 1-3/4" long
STEM 8	3/4" diameter – 10 x 1" long



5-56HN-314GD STEM 1 (shown in photo)



5-56HN-314GD TL STEM 1
(shown in photo)

Free Swivel • Total Lock • Swivel Lock

Threaded Stem

	Wheel Diameter (Inches)	Tread Width (Inches)	Wheel Type	Bearing	Capacity (Pounds)	Free Swivel Model Number	Total Lock Model Number	Swivel Lock Model Number	Approximate Weight (Pounds)	Height	Swivel Radius (Inches)
1	5	1 1/4	Advantage TPR / Round	Ball	250	5-56NH-213GD	5-56HN-213GD TL	5-56HN-213GD SL1	2-3/4	6 1/4	4 1/4



Central Locking Casters

Capacity to 265 lbs each

FEATURES

- ✓ Finish: zinc-chromatized or ABS shield.
- ✓ Design: press steel yoke with precision ball bearing swivel head.
- Central Locking Compatible: various locking functions of casters are activated by a single press of a hex cam lever.
- ✓ Thread Guards: plastic.
- Environmentally Friendly: non-toxic recyclable parts and ROHS compliant.



- ✓ Total Lock/Directional Lock/ Free Swivel: choose brake function based on pedal activation; (1) locks wheel and swivel simultaneously, (2) locks swivel only, or (3) free swivel.
- ✓ Total Lock/Free Swivel: choose brake function based on pedal activation; (1) locks wheel and swivel simultaneously, or (2) free swivel.
- ✓ Directional Lock/Free Swivel: choose brake function based on pedal activation; (1) locks swivel only, or (2) free swivel.
- ✓ Free Swivel: free steering model.
- ✓ Conductive Wheels: consult factory.





MOUNTING OPTIONS

Mtg. Code		Stem Length			Lock Hex Size	Cam Position
R99	28mm	98.5mm	19mm	M8x1.25	11.2mm	2x45°
R9	28mm	45mm	19mm	M8x1.25	N/A	N/A
R66	32mm	50mm	7mm	M6x1	11.2mm	2x30°
R69	32mm	50mm	7mm	M6x1	N/A	N/A

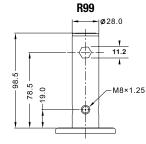
R9 and R69 are free swivel only - no locking cam.

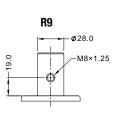


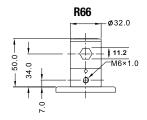
Zinc-chromatized Models

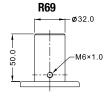
Wheel Diameter (mm)	Tread Width (mm)	Wheel Type	Wheel Bearing	Capacity (lbs)	Free Swivel Model Number	Total Lock/ Directional Lock/ Free Swivel Model	Total Lock/ Free Swivel Model Number	Directional Lock/ Free Swivel Model Number	Load Height (mm)	Swivel Offset (mm)
125	32	TPR TPU	PRECISION BALL PRECISION BALL		Y521R9/W503U Y521R9/W501U	Y520R99/W503U Y520R99/W501U	Y522R99/W503U Y522R99/W501U	Y520DR99/W503U Y520DR99/W501U	164.0	39.0
150	32	TPR TPU	PRECISION BALL PRECISION BALL		Y621R9/W603U Y621R9/W600U	Y620R99/W603U Y620R99/W600U	Y622R99/W603U Y622R99/W600U	Y620DR99/W603U Y620DR99/W600U	192.5	50.0
200	32	TPR	PRECISION BALL	265	Y821R9/W803U	Y820R99/W803U	Y822R99/W803U	Y820DR99/W803U	240.0	57.5











ABS Shield Models

Wheel Diameter (mm)	Tread Width (mm)	Wheel Type	Wheel Bearing	Capacity (lbs)	Free Swivel Model Number	Total Lock/ Directional Lock/ Free Swivel Model	Total Lock/ Free Swivel Model Number	Directional Lock/ Free Swivel Model Number	Load Height (mm)	Swivel Offset (mm)
100	32	TPR	PRECISION BALL	176	Y491R9/W403U	Y490R99/W403U	Y492R99/W403U	Y490DR99/W403U	143.0	30.0
125	32	TPR	PRECISION BALL	220	Y591R9/W503U	Y590R99/W503U	Y592R99/W503U	Y590DR99/W503U	165.0	39.0
150	32	TPR	PRECISION BALL	265	Y691R9/W603U	Y690R99/W603U	Y692R99/W603U	Y690DR99/W603U	189.0	40.0
200	32	TPR	PRECISION BALL	265	Y891R9/W803U	Y890R99/W803U	Y892R99/W803U	Y890DR99/W803U	237.0	52.0



Bi-Brake Casters

Capacity to 330 lbs each

FEATURES

- Finish: zinc-chromatized swivel yoke with ABS shield.
- Design: press steel yoke.
- Swivel Construction: double ball raceway for 125mm diameter models. Precision ball bearing swivel head for 150mm and 200mm models.
- Patented Braking System: two separate locking pedals for wheel and swivel for complete control. Pressing red pedal locks wheel and swivel simultaneously. Pressing green pedal locks swivel. Pressing off pedal disengages all functions.
- Environmentally Friendly: non-toxic recyclable parts and ROHS compliant.

CASTER OPTIONS

- Bright Chrome Finish: consult factory.
- ABS Shield Custom Colors: consult factory.
- Rigid Models: consult factory.



TS150BR16/W630U



STB200R16/RB-CR

ROUND STEM MOUNTING OPTIONS

Mtg. Code	Stem Dia.	Stem Length	Hole to Base	Mounting Hole
R8	22mm	45mm	19mm	M8x1.25
R9	28mm	45mm	19mm	M8x1.25
R16	25.6mm	45mm	19mm	M8x1.25

To order optional stem sizes change stem code.

(Example: TS150BR9/W529U).



Wheel Diameter (mm)	Tread Width (mm)	Wheel Type	Wheel Bearing	Capacity (lbs)	Round Stem Bi-Brake Model Number	Free Swivel Model Number	Load Height (mm)	Swivel Radius (mm)
125	32	TPR ELASTIC RUBBER* TPU	PRECISION BALL PRECISION BALL PRECISION BALL	220 220 220	TS125BR16/W502U TS125BR16/W529U TS125BR16/W501U	TS125R16/W502U TS125R16/W529U TS125R16/W501U	161.0	78.0
150	40	TPR ELASTIC RUBBER*	PRECISION BALL PRECISION BALL	330 330	TS150BR16/W630U TS150BR16/W640U	TS150R16/W630U TS150R16/W640U	196.5	92.0
200	40	ELASTIC RUBBER*	PRECISION BALL	330	TS200BR16/W840U	TS200R16/W840U	250.0	98.0

^{*}Aluminum alloy hub.

PLATE MOUNTING OPTIONS

P1 and P2 plates are available for 125mm models. P6 and P8 plates are available for 150mm and 200mm models. To order optional plate sizes change code.

(Example: TS125BP2/W502U).

Mounting Code	Top Plate Size	Spacing					
P1	95mm x 70mm	75mm x 45mm / 72mm x 52mm	9mm				
P2	77mm x 67mm	61.5mm x 52mm / 56mm x 45mm	8.5mm				
P6	114mm x 101.6mm	93mm x 67mm	9mm				
P8	100.3mm x 100mm	80mm x 80mm	10.5mm				



Wheel Diameter (mm)	Tread Width (mm)	Wheel Type	Wheel Bearing	Capacity (lbs)	Swivel Top Plate Bi-Brake Model Number	Free Swivel Model Number	Load Height (mm)	Swivel Radius (mm)
125	32	TPR ELASTIC RUBBER*	PRECISION BALL	220 220	TS125BP1/W502U TS125BP1/W529U	TS125P1/W502U TS125P1/W529U	161.0	78.0
123	32	TPU	PRECISION BALL	220	TS125BP1/W501U	TS125P1/W501U	101.0	70.0
150	40	TPR	PRECISION BALL	330	TS150BP6/W630U	TS150P6/W630U	196.5	00.0
150	40	ELASTIC RUBBER*	PRECISION BALL	330	TS150BP6/W640U	TS150P6/W640U	190.5	92.0
200	40	ELASTIC RUBBER*	PRECISION BALL	330	TS200BP6/W840U	TS200P6/W840U	250.0	98.0

^{*}Aluminum alloy hub.

TT Series

Twin Wheel Casters

Capacity to 220 lbs each

FEATURES

- ✓ Finish: glass fiber reinforced Nylon 6 body and brake pedals.
- Design: chromium steel precision ball bearing swivel head and wheel axles.
- ✓ Wheel: non-marking 85±5 Shore A TPU wheel treads.
- ✓ Thread Guards: plastic.
- Environmentally Friendly: non-toxic recyclable parts and ROHS compliant.

CASTER OPTIONS

- Total Lock: locks wheel and swivel simultaneously.
- Directional Lock: locks swivel only for easy rolling in straight line.
- ✓ Free Swivel: free steering model.
- ✓ Optional Colors: consult factory.



Directional Lock TT125D1P1/G



Grev TT Casters

Wheel Diameter (mm)	Wheel Type	Wheel Bearing	Capacity (lbs)	Free Swivel Model Number	Total Lock Model Number	Directional Lock Model Number	Load Height (mm)	Swivel Offset (mm)
100	TPU	PRECISION BALL	176	TT100P1/G	TT100BP1/G	TT100D1P1/G	123.0	30.0
125	TPU	PRECISION BALL	220	TT125P1/G	TT125BP1/G	TT125D1P1/G	148.0	39.0



White TT Casters

Wheel Diameter (mm)	Wheel Type	Wheel Bearing	Capacity (lbs)	Free Swivel Model Number	Total Lock Model Number	Directional Lock Model Number	Load Height (mm)	Swivel Offset (mm)
100	TPU	PRECISION BALL	176	TT100P1/W	TT100BP1/W	TT100D1P1/W	123.0	30.0
125	TPU	PRECISION BALL	220	TT125P1/W	TT125BP1/W	TT125D1P1/W	148.0	39.0

Swivel Top Plates P1 and P3



Standard plate **P1**. To order optional plate sizes change code.

(Example: TT100D1P1/G).

Mtg Code	Plate Size	Bolt Hole Spacing	Mounting Hole
		75mm x 55mm or 72mm x 42mm	9mm
P2	77mm x 67mm	61.5mm x 52mm or 56mm x 45mm	8.5mm

Round Stem



Change **P1** to R mounting code: (Example: TT100**R8**/G)

Mtg. Code		Stem Length		Mounting Hole
	22mm	45mm	19mm	M8x1.25
R63	18mm	28mm	19mm	M8x1.25

Threaded Stem T2, T4 or T5



Change **P1** to T mounting code: (Example: TT100B**T2**/G)

Mounting Code	Stem Diameter	Stem Length
T2	1/2-13UNC	1"
T4	M12 P1.75	25mm
T5	M16 P2.0	25mm

Wheel Selection



5-105 (shown in photo)

Cushion or Hard / Solid Rubber

Cushion or hard rubber tread. Conductive models available. Capacity up to 400 lbs. each. See page 74-75.



5-452 (shown in photo)

Cushion / Solid Rubber with Decorative Side Plates

Cushion Rubber tread with decorative metal side plates. Grey wheels available. Capacity up to 220 lbs. each. See page 75.



5-113 & 5-113P (shown in photo)

Welded Disc / Rubber & Polyurethane

Neoprene rubber or blue polyurethane tread compressed between two steel discs welded together. Capacity up to 250 lbs. each. See page 76.



5-213GF & 5-213GD (shown in photo)

Advantage™ TPR

Flat grey special modulus TPR tread bonded to polyolefin wheel core. Capacity up to 325 lbs. each. See page 77.



6-220GF & 6-220GD (shown in photo)

Advantage HD™ TPR

Flat grey special modulus TPR tread bonded to polyolefin wheel core. Capacity up to 675 lbs. each. See page 78.



5-213RTF & 5-213RTR

(shown in photo)

Advantage™ Heat

Flat red modulus TPR tread bonded to polyolefin wheel core. Capacity up to 675 lbs. each. See page 79.



5-213MF

(shown in photo)

Advantage™ Health Antimicrobial

Flat light blue modulus TPR tread bonded to polyolefin wheel core. Capacity up to 675 lbs. each. See page 79.



(shown in photo)

(-----

Moldon Rubber / Aluminum Core

Cushion rubber tread vulcanized to a die-cast aluminum core. Capacity up to 500 lbs. each. See page 80.



(shown in photo)

Moldon Rubber / Cast Iron Core

Heavy duty rubber tread bonded to cast iron wheel core. Capacity up to 500 lbs. each. See page 80.



(shown in photo)

High Modulus Rubber

Round tread modulus black rubber compound bonded to aluminum core. Grey tread available. Capacity up to 550 lbs. each. See page 81.



(shown in photo)

Full Pneumatic

Air filled tire for maximum cushion ride and floor protection. Capacity up to 470 lbs. each. See page 81.



(shown in photo)

Polyolefin

Light weight yet durable hard tread solid polyolefin construction. Capacity up to 900 lbs. each. See page 82.



5-521 NHT (shown in photo)

Hi-Temp Resin

Exclusive blended resin compound is designed to withstand the extreme high-temperatures required by certain industries and applications. Capacity up to 600 lbs. each. See page 83.



6-532T (shown in photo)

Triton

Enhanced polypropylene material has non-absorbent characteristics which enable longer life cycle. Capacity up to 1,500 lbs each. See page 83.



UAP.06/20.1/2 95A

(shown in photo)



Premium ergonomic polyurethane crowned tread with sealed precision ball bearings for optimal rollability. Capacity up to 1,000 lbs each. See page 84.



5-213G (shown in photo)

PolyLoc™/ Grey Polyurethane

Grey or blue polyurethane tread mechanically locked to polyolefin wheel core. Capacity up to 350 lbs. each. See page 85.



6-220G (shown in photo)

PolyLoc™/ Polyurethane

Flat grey or blue polyurethane tread mechanically locked to polyolefin wheel core. Capacity up to 1,000 lbs. each. See page 86.



6-720 (shown in photo)

Moldon Polyurethane / Aluminum Core

Blue polyurethane tread vulcanized to a die-cast aluminum core. Capacity up to 1,200 lbs. each. See page 87.



6-720Cl (shown in photo)

Moldon Polyurethane / Cast Iron Core

Heavy duty polyurethane tread bonded to cast iron wheel core. Capacity up to 1,500 lbs. each. See page 87.



6-760 (shown in photo)

Solid Elastomer

Offers best rollability under heavy loads. Capacity up to 1,250 lbs. each. See page 88.



6-222 (shown in photo)

Phenolic

Hard tread wheels made of compression molded phenolic resin filled with macerated fabric. High temperature models available. Capacity up to 1,400 lbs. each. See page 89.



(shown in photo)

Cast Iron

High capacity premium cast iron. Capacity up to 1,500 lbs. each. See page 90.



Ductile Iron

Ductile wheels feature higher capacities compared to standard cast iron wheels. Capacity up to 3,800 lbs. each. See page 90.



(shown in photo)

V-Groove

Cast iron wheels V-grooved for use on inverted angle iron track. Capacity up to 1,000 lbs. each. See page 90.





FEATURES

Cushion rubber is non-marking and permanently bonded to a hard rubber wheel core. This economical wheel is recommended for light to medium duty loads where noise reduction, floor protection and durability are required.

✓ Standard Color / Finish: Black

✓ Optional Color / Finish: Grey-consult factory

✓ Neoprene: Consult factory

✓ Tread Hardness: 75 (± 5) Shore A Scale

✓ Temperature Range: -30° F to + 160° F

Grey Cushion Rubber Wheels

All black rubber wheels shown in chart above are optionally available in grey. Please consult factory for minimum order quantities and delivery information.



Black Rubber Wheels

	IUDDOI I	THOOLO					1
Wheel Diameter (Inches)	Tread Width (Inches)	Bearing	Capacity (Pounds)	Model Number	Bearing Bore (Inches)	Hub Length (Inches)	Approximate Weight (Pounds)
1 5/8	13/16	DELRIN	75	1-101	1/4	15/16	1/16
2	13/16	DELRIN	75	2-101	1/4	15/16	1/16
2 1/2	13/ ₁₆ 1 ¹ / ₄	DELRIN DELRIN	80 140	2-1/2 -101 2-1/2 -105	1/4 1/2	15/16 1-1/2	1/8 3/8
3	13/ ₁₆ 15/ ₁₆ 15/ ₁₆ 1 1/ ₄ 1 1/ ₄	DELRIN DELRIN BALL DELRIN BALL	75 125 125 150 150	3 -101 3 -103 3 -132 3 -105 3 -152	1/4 5/16 5/16 1/2 1/2	15/16 1-1/4 1-1/4 1-1/2 1-1/2	1/4 5/16 5/16 9/16 9/16
3 1/2	1 1/4	DELRIN	160	3-1/2 -105	1/2	1-1/2	3/4
4	15/16 1 1/4 1 5/8 1 5/8	DELRIN DELRIN SINTERED ROLLER	125 170 225 225	4-103 4-105 4-109 4-209	5/16 1/2 5/8 5/8	1-1/4 1-1/2 1-15/16 1-15/16	9/16 7/8 1-1/4 1-1/4
5	15/16 1 1/4 1 1/4 1 5/8 1 5/8 1 5/8	DELRIN DELRIN BALL SINTERED ROLLER DELRIN	125 200 200 260 260 260	5-103 5-105 5-152 5-109 5-209 5-309	5/16 1/2 1/2 5/8 5/8 5/8	1-1/4 1-1/2 1-1/2 1-15/16 1-15/16 2-1/16	1 1-1/4 1-1/4 1-3/4 1-3/4 1-3/4
6	1 9/32 1 1/4	DELRIN BALL	220 220	6-105 6-152	1/2 1/2	1-1/2 1-1/2	1-3/4 1-3/4

5-105G (shown in photo)



FEATURES

Conductive wheels are designed to dissipate static build-up in rolling carts in the computer, electronics and medical industries. Jarvis conductive wheels feature a cushion ride combined with tested durability in a wide variety of operating conditions.

✓ Standard Color / Finish: Black

✓ Tread Hardness: 75 (± 5) Shore A Scale
✓ Temperature Range: -30° F to + 160° F

Conductive Black Rubber Wheels

Wheel Diameter (Inches)	Tread Width (Inches)	Bearing	Capacity (Pounds)	Model Number	Bearing Bore (Inches)	Hub Length (Inches)	Approximate Weight (Pounds)
2	13/16	SINTERED	75	2-101C	1/4	15/16	1/16
2 1/2	13/16	SINTERED	80	2-1/2 -101C	1/4	15/16	1/8
3	13/16	SINTERED	75	3 -101C	1/4	15/16	1/4
5	1 1/4	SINTERED	200	5-105C	1/2	1-1/2	1-1/4
6	1 9/32	SINTERED	220	6-105C	1/2	1-1/2	1-3/4

Cushion / Solid Rubber Wheels

With Decorative Side Plates

Capacity up to 220 lbs. each



FEATURES

These cushion rubber wheels feature metal decorative side plates that make most any cart or mobile equipment more attractive.

- Standard Color / Finish: Black or Grey
- ✓ **Tread Hardness:** 75 (± 5) Shore A Scale
- ✓ Temperature Range: -30° F to + 160° F







Black / Flat Tread

	Wheel Diameter (Inches)	Tread Width (Inches)	Bearing	Capacity (Pounds)	Model Number	Bearing Bore (Inches)	Hub Length (Inches)	Approximate Weight (Pounds)
Ĺ	3 1/2	1 1/4	BALL	160	3-1/2 -452	1/2	1-1/2	3/4
I	4	1 1/8	BALL	165	4-452	1/2	1-1/2	7/8
ľ	5	1 1/8	BALL	200	5-452	1/2	1-1/2	1-1/4
ı	9	1 1/8	BALL	200	5-452C *	1/2	1-1/2	1-1/4

Grey / Flat Tread

4	1 1/8	BALL	165	4-452G	1/2	1-1/2	7/8
5	1 1/8	BALL	200	5-452G	1/2	1-1/2	1-1/4

Black / Round Tread

4	15/16	DELRIN	125	4-433	5/16	1-1/4	9/16
5	15/16 1 1/4	DELRIN BALL	125 200	5-433 5-500	5/16 1/2	1-1/4 1-1/2	1 1-1/4
6	1 1/4	BALL	220	6-500	1/2	1-1/2	1-3/4

Grey / Round Tread

3	15/16	DELRIN	125	3-433G	5/16	1-1/4	5/16
5	1 1/4	BALL	200	5-500G	1/2	1-1/2	1-1/4
6	1 1/4	BALL	220	6-500G	1/2	1-1/2	1-3/4

^{*}Conductive Wheel.

Hard / Solid Rubber Wheels Capacity up to 400 lbs. each



FEATURES

Hard rubber tread wheels feature one-piece molded construction. These wheels have a higher load capacity than cushion rubber wheels and will not flat-spot while sitting under load (compression set). They are non-marking and offer proven performance under a wide variety of institutional and industrial uses.

✓ Standard Color / Finish: Black

✓ Tread Hardness: 75 (± 5) Shore D Scale

✓ Temperature Range: -30° F to + 160° F

Wheel Diameter (Inches)	Tread Width (Inches)	Bearing	Capacity (Pounds)	Model Number	Bearing Bore (Inches)	Hub Length (Inches)	Approximate Weight (Pounds)
1 5/8	13/16	DELRIN	100	1-102	1/4	15/16	1/16
2	13/16	DELRIN	100	2-102	1/4	15/16	1/16
2 1/2	13/16	DELRIN	100	2-1/2 -102	1/4	15/16	1/8
	1 1/4	DELRIN	210	2-1/2 -106	1/2	1-1/2	3/8
3	13/16	DELRIN	100	3 -102	1/4	15/16	1/4
	15/16	DELRIN	150	3 -104	5/16	1-1/4	5/16
	15/16	BALL	150	3 -142	5/16	1-1/4	5/16
	1 1/4	DELRIN	220	3 -106	1/2	1-1/2	9/16
	1 1/4	BALL	220	3 -162	1/2	1-1/2	9/16
3 1/2	1 1/4	DELRIN	230	3-1/2 -106	1/2	1-1/2	3/4
	1 1/4	BALL	230	3-1/2 -462 *	1/2	1-1/2	3/4
4	15/ ₁₆	DELRIN	150	4-104	5/16	1-1/4	9/16
	1 1/ ₄	DELRIN	250	4-106	1/2	1-1/2	7/8
	1 5/ ₈	SINTERED	300	4-110	5/8	1-15/16	1-1/4
	1 5/ ₈	ROLLER	300	4-210	5/8	1-15/16	1-1/4
5	15/16 1 1/8 1 1/8 1 1/4 1 1/4 1 5/8 1 5/8 1 5/8	DELRIN BALL BALL DELRIN BALL SINTERED ROLLER DELRIN	150 280 280 280 280 280 400 400	5-104 5-462* 5-462* 5-106 5-162 5-110 5-210 5-310	5/16 1/2 1/2 1/2 1/2 5/8 5/8 5/8	1-1/4 1-1/2 1-1/2 1-1/2 1-1/2 1-15/16 1-15/16 2-1/16	1 1-1/4 1-1/4 1-1/4 1-1/4 1-3/4 1-3/4 1-3/4
6	1 ⁹ /32	DELRIN	300	6-106	1/2	1-1/2	1-3/4
	1 ¹ /4	BALL	300	6-162	1/2	1-1/2	1-3/4

^{*}Wheel has Decorative Side Plates

Welded Disc Rubber Wheels

Capacity up to 250 lbs. each



5-113 (shown in photo)



(shown in photo)

Jarvis welded disc rubber wheels offer designers an attractive alternative for foodservice equipment, medical products, point-of-purchase displays and other institutional applications. These wheels feature a black or grey neoprene rubber tread permanently compressed between two steel discs which are welded together. For improved appearance, the center wheel discs

Wheel Diameter (Inches)	Tread Width (Inches)	Bearing	Capacity (Pounds)	Model Number	Bearing Bore (Inches)	Hub Length (Inches)	Approximate Weight (Pounds)		
Black Tread Models									
3 1/2	1 1/4	BALL	200	3-1/2-113	3/8	1-5/8	1		
4	1 1/4	BALL	200	4-113	3/8	1-5/8	1-1/8		
5	1 1/4	BALL	200	5-113	3/8	1-5/8	1-1/2		
6	1 1/4	BALL	250	6-113	3/4	1-1/2	2-3/8		
Grey Tro	ead Mod	dels							
3 1/2	1 1/4	BALL	200	3-1/2-113G	3/8	1-5/8	1		
4	1 1/4	BALL	200	4-113G	3/8	1-5/8	1-1/8		
5	1 1/4	BALL	200	5-113G	3/8	1-5/8	1-1/2		
6	1 1/4	BALL	250	6-113G	3/4	1-1/2	2-3/8		

are plated with a durable bright nickel plating. Welded disc rubber wheels are quiet rolling and offer excellent floor protection.

- ✓ Standard Color / Finish: Black or grey tread on bright nickel plated wheel core
- ✓ Tread Hardness: 75 (± 5) Shore A Scale
- ✓ Temperature Range: -40° F to + 160° F

Stainless Steel Wheel Discs

To order, add "SS" to suffix of model number (Example: 5-113GSS).

Width

Diameter

Welded Disc Polyurethane Wheels

Capacity up to 300 lbs. each



1		
oto)		

5-113P (shown in photo)

3 1/2	1 1/4	BALL	250	3-1/2-113P	3/8	1-5/8	
4	1 1/4	BALL	275	4-113P	3/8	1-5/8	
5	1 1/4	BALL	300	5-113P	3/8	1-5/8	
6	1 1/4	BALL	300	6-113P	3/4	1-1/2	

Capacity

(Pounds

Bearing

Bore

Length

Model Number

Approximate

Weight

(Pounds)

1 - 1/81-1/2

2

FEATURES

Welded Disc Polyurethane wheels feature a dark blue polyurethane tire molded to fit permanently between two bright nickel plated steel discs which are welded together. They provide greater load capacity than similar style rubber tread models and are able to withstand impacts while offering maximum floor protection. Polyurethane tread wheels are known for their long service life and durability in a wide range of applications from institutional equipment to retail applications.

Standard Color / Finish: Blue tread on bright nickel plated wheel core

Bearing

- ✓ Tread Hardness: 95 (± 5) Shore A Scale
- ✓ Temperature Range: -40° F to + 180° F

Stainless Steel Wheel Discs

To order, add "SS" to suffix of model number (Example: 5-113PSS).

Advantage™ TPR / Round Tread Wheels

Capacity up to 300 lbs. each



Wheel Diameter (Inches)	Tread Width (Inches)	Bearing	Capacity (Pounds)	Model Number	Bearing Bore (Inches)	Hub Length (Inches)	Approximate Weight (Pounds)
3 1/2	1 1/4	BALL	225	3-1/2-213GD	3/8	1-5/8	1/2
3 1/2	I 1/4	DELRIN	225	3-1/2-314GD	1/2	1-1/2	1/2
	1 1/4	BALL	250	4-213GD	3/8	1-5/8	5/8
4	1 1/4	DELRIN	250	4-314GD	1/2	1-1/2	5/8
5	1 1/4	BALL	250	5-213GD	3/8	1-5/8	3/4
่อ	1 1/4	DELRIN	250	5-314GD	1/2	1-1/2	3/4
		DALL		0.04000	0.40	1 5 (0	1 4
6	1 1/4	BALL	300	6-213GD	3/8	1-5/8	1
J	ı '/4	DELRIN	300	6-314GD	1/2	1-1/2	1

FEATURES

Advantage wheels feature a grey, special modulus TPR (Thermoplastic Rubber) round tread permanently bonded to a rugged polyolefin wheel core. These attractive crowned tread wheels offer superior rolling and maneuvering ease with high performance levels that exceed other tread materials. Thanks to their cushion ride, they are ideally suited for a wide variety of foodservice, healthcare and institutional applications. All Advantage wheels are non-marking which reduces unsightly marking and scuffing of floors. They are a good choice for use in wet or damp environments.

- Standard Color / Finish: Dark grey tread on light grey wheel core
- ✓ Tread Hardness: 65 (± 5) Shore A Scale
 ✓ Temperature Range: -40° F to + 180° F

CONDUCTIVE OPTION

Above wheel models optionally available with conductive non-marking grey tread. Consult factory.

Advantage™ **TPR** / Flat Tread Wheels

Capacity up to 325 lbs. each



Wheel Diameter (Inches)	Tread Width (Inches)	Bearing	Capacity (Pounds)	Model Number	Bearing Bore (Inches)	Hub Length (Inches)	Approximate Weight (Pounds)
3 1/2	1 1/4	BALL DELRIN	225 225	3-1/2-213GF 3-1/2-314GF	3/8 1/2	1-5/8 1-1/2	1/2 1/2
4	1 1/4	BALL DELRIN	300 300	4-213GF 4-314GF	3/8 1/2	1-5/8 1-1/2	5/8 5/8
5	1 1/4	BALL DELRIN	325 325	5-213GF 5-314GF	3/8 1/2	1-5/8 1-1/2	3/4 3/4

FEATURES

Flat tread Advantage wheels offer the same outstanding performance characteristics with the added bonus of greater load capacity. They carry heavier loads while maintaining their nonmarking and easy rolling abilities. A flat, grey special modulus TPR (Thermoplastic Rubber) tread is permanently bonded to a solid polyolefin wheel core. This unique tread is formulated to resist "chunking" and rejects floor debris. Advantage flat tread models are well suited for institutional uses as well as warehouse, industrial and wet environments.

- Standard Color / Finish: Dark grey tread on light grey wheel core
- ✓ Tread Hardness: 65 (± 5) Shore A Scale
 ✓ Temperature Range: -40° F to + 180° F

CONDUCTIVE OPTION

Above wheel models optionally available with conductive non-marking grey tread. Consult factory.

Advantage™ TPR HD Round Tread Wheels

Capacity up to 500 lbs. each



Wheel Diameter (Inches)	Tread Width (Inches)	Bearing	Capacity (Pounds)	Model Number	Bearing Bore (Inches)	Hub Length (Inches)	Approximate Weight (Pounds)
6	2	BALL ROLLER DELRIN	450 450 450	6-220GDB 6-220GD 6-320GD	3/4 3/4 3/4	2-3/8 2-3/8 2-3/8	1-3/4 1-3/4 1-3/4
8	2	BALL ROLLER DELRIN	500 500 500	8-220GDB 8-220GD 8-320GD	3/4 3/4 3/4	2-3/8 2-3/8 2-3/8	2-1/2 2-1/2 2-1/2

FEATURES

For added capacity and maneuverability, Advantage HD round tread wheels offer greater capacity with non-marking floor protection and a resistance to harsh environments and frequent wash cycles. The unique Advantage crowned tread composition offers lower coefficient of friction for effortless starts and swiveling ease.

Each Jarvis Advantage wheel features a special grey modulus TPR (Thermoplastic Rubber) tread permanently bonded to a rugged polyolefin wheel core. This combination of materials equals a cushion ride over rough or uneven floors.

- Standard Color / Finish: Dark grey tread on light grey wheel core
- ✓ Tread Hardness: 65 (± 5) Shore A Scale
 ✓ Temperature Range: -40° F to + 180° F

CONDUCTIVE OPTION

Above wheel models optionally available with conductive non-marking grey tread. Consult factory.

Advantage™ TPR HD Flat Tread Wheels

Capacity up to 675 lbs. each



Λ	ш	

Advantage HD flat tread wheels protect your cargo from shock loading and harsh impacts. Like all Jarvis Advantage wheels, these flat tread models feature a special grey modulus TPR (Thermoplastic Rubber) tread permanently bonded to a solid polyolefin wheel core. They feature a specially blended tread compound that rejects floor debris and metal shavings while providing rolling and swiveling ease. Each Advantage wheel

Wheel Diameter (Inches)	Tread Width (Inches)	Bearing	Capacity (Pounds)	Model Number	Bearing Bore (Inches)	Hub Length (Inches)	Approximate Weight (Pounds)
4	2	ROLLER	350	4-220GF	3/4	2-3/8	1-3/8
4		DELRIN	350	4-320GF	3/4	2-3/8	1-3/8
				I			
	1 1/2	ROLLER	350	5-215GF	3/4	2	1-3/8
5	1 '/2	DELRIN	350	5-315GF	3/4	2	1-3/8
J	2	ROLLER	375	5-220GF	3/4	2-3/8	1-1/2
		DELRIN	375	5-320GF	3/4	2-3/8	1-1/2
	1 1/2	ROLLER	375	6-215GF	3/4	2	1-5/8
6	1 1/2	DELRIN	375	6-315GF	3/4	2	1-5/8
U	2	ROLLER	600	6-220GF	3/4	2-3/8	1-3/4
	2	DELRIN	600	6-320GF	3/4	2-3/8	1-3/4
		ROLLER	500	8-215GF	3/4	2	2-1/4
	1 1/2	BALL	500	8-215GFB	3/4	2-1/4	2-1/4
8		DELRIN	500	8-315GF	3/4	2	2-1/4
	2	ROLLER	675	8-220GF	3/4	2-3/8	2-1/2
		DELRIN	675	8-320GF	3/4	2-3/8	2-1/2

is designed to withstand harsh environments such as water, oil and grease, solvents, chemicals and harsh cleaning compounds.

- Standard Color / Finish: Dark grey tread on light grey wheel core
- ✓ Tread Hardness: 65 (± 5) Shore A Scale
- ✓ Temperature Range: -40° F to + 180° F

CONDUCTIVE OPTION

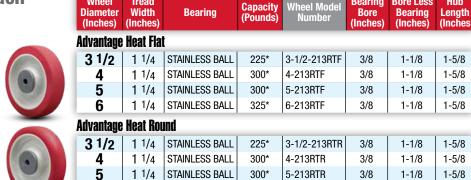
Above wheel models optionally available with conductive non-marking grey tread. Consult factory.

Advantage™ Heat Wheels

Capacity up to 325 lbs. each



- Unique soft tread wheel handles the heat for autoclave applications
- Wheels roll guiet and offer a smoother ride compared to traditional high temperature
- Recommended for use in hospitals, laboratories and cleanrooms
- Corrosion resistant thermoplastics make wheel perfect for washdown and steam clean applications
- Resilient tread material rejects floor debris compared to many dirt magnet wheels on the market



STAINLESS BALL

Choice of ball, stainless ball, precision ball and delrin bearings available

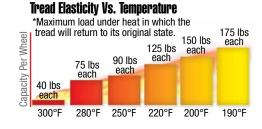
1 1/4

✓ Tread Hardness: 65 (± 5) Shore A Scale

Wheel

Tread

Temperature Range: see Tread Elasticity vs Temperature chart at right



3/8

6-213RTR

325*

Bearing

Bore Less

1-1/8

Hub

1-5/8

1-5/8

1-5/8

1-5/8

1-5/8

1-5/8

1-5/8

1-5/8



2" tread width Advantage Heat Coming Soon

Advantage™ Health Wheels

Capacity up to 675 lbs. each



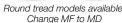
- New antimicrobial wheel is designed to suppress the growth of microbes including bacteria, mold and fungi
- Recommended for use in hospitals. laboratories, food service industry and cleanrooms
- Additive in wheel is approved for use in the medical and food service industry, with the additive being certified by the FDA, EPA and NSF
- Choice of ball, stainless ball, precision ball and delrin bearings available
- ✓ Tread Hardness: 65 (± 5) Shore A Scale
- ✓ Temperature Range: -40°F to 180°F

	Diameter (Inches)	Width (Inches)	Bearing	(Pounds)	Wheel Model Number	Bore (Inches)	Bearing (Inches)	Length (Inches
	Advantage	Health						
	3 1/2	1 1/4	STAINLESS BALL	225	3-1/2-213MF	3/8	1-1/8	1-5/8
	4	1 1/4	STAINLESS BALL	300	4-213MF	3/8	1-1/8	1-5/8
	5	1 1/4	STAINLESS BALL	300	5-213MF	3/8	1-1/8	1-5/8
	6	1 1/4	STAINLESS BALL	325	6-213MF	3/8	1-1/8	1-5/8
	Advantage	HD Heal	th					
	4	2	ROLLER	350	4-220MF	3/4	2-3/8	1-3/16
	5	2	ROLLER	375	5-220MF	3/4	2-3/8	1-3/16
(0)	6	2	ROLLER	600	6-220MF	3/4	2-3/8	1-3/16

675

ROLLER







8-220MF

Petri dish show the difference in bacterial growth over a seven day incubation period. The additive lasts the life of the wheel for continuous suppression of microbe growth.

2-3/8

1-3/16

3/4

Moldon Rubber Aluminum Core Wheels

Capacity up to 500 lbs. each



FEATURES

Moldon Rubber wheels feature a cushion rubber tread permanently vulcanized to a die-cast aluminum wheel core. These wheels are a good choice when a light weight wheel is needed with good load capacity and shock absorbing capability. They offer maximum floor protection and quiet operation on a variety of floor surfaces.

- ✓ Standard Color / Finish: Black tread on die-cast aluminum wheel core
- ✓ Tread Hardness: 75 (± 5) Shore A Scale
- ✓ Temperature Range: -40° F to + 160° F

Wheel Diameter (Inches)	Tread Width (Inches)	Bearing	Capacity (Pounds)	Model Number	Bearing Bore (Inches)	Bore Less Bearing (Inches)	Hub Length (Inches)	Approximate Weight (Pounds)
4	1 1/2	BALL	200	4-615B	1/2, 5/8, 3/4	1-3/8	1-3/4	1-3/8
	2	ROLLER	300	4-620	3/4	1-3/16	2-3/8	1-1/2
	1 1/2	BALL	250	5-615B	1/2, 5/8, 3/4	1-3/8	1-3/4	1-3/4
5	2	BALL	350	5-620B	1/2, 5/8, 3/4	1-3/8	2-1/4	2
		ROLLER	350	5-620	3/4	1-5/8	2-3/8	2
	1 1/2	BALL	300	6-615B	1/2, 5/8, 3/4	1-3/8	1-3/4	2-1/2
6	2	BALL	410	6-620B	1/2, 5/8, 3/4	1-3/8	2-1/4	2-1/2
		ROLLER	410	6-620	3/4	1-5/8	2-3/8	2-1/2
		BALL	450	8-615B2	1/2, 5/8, 3/4	1-3/8	2	3
	1 5/8	BALL	450	8-615B	1/2, 5/8, 3/4	1-3/8	2-1/4	3
8		BALL	450	8-615B0	1/2, 5/8, 3/4	1-3/8	1-3/4 OFFSET	3
	2	BALL	500	8-620B	1/2, 5/8, 3/4	1-3/8	2-1/4	3-1/2
		ROLLER	500	8-620	3/4	1-3/16	2-3/8	3-1/2
10	1 5/8	BALL	500	10-615B0	1/2, 5/8, 3/4	1-3/8	1-5/8 OFFSET	7

Moldon Rubber Cast Iron Core Wheels

Capacity up to 500 lbs. each



Wheel Diameter (Inches)	Tread Width (Inches)	Bearing	Capacity (Pounds)	Model Number	Bearing Bore (Inches)	Bore Less Bearing (Inches)	Hub Length (Inches)	Approximate Weight (Pounds)
4	2	ROLLER	400	4-620Cl	3/4	1-3/16	2-3/8	4-1/2
5	2	ROLLER	400	5-620Cl	3/4	1-3/16	2-3/8	5
6	2	ROLLER	450	6-620Cl	3/4	1-3/16	2-3/8	2-1/2
8	2	ROLLER	500	8-620CI	3/4	1-3/16	2-3/8	8-1/2

FEATURES

For heavy duty industrial applications, Moldon Rubber wheels are an all-purpose industry standard. They are recommended for heavy loads where high strength and maximum shock absorption are important. These models are an economical choice for tough, abusive conditions. Special bore and

keyway sizes are available. Please consult factory.

- Standard Color / Finish: Black rubber on black spoke wheel core
- ✓ Tread Hardness: 75 (± 5) Shore A Scale
- ✓ Temperature Range: -40° F to + 160° F

High Modulus Rubber Wheels

Capacity up to 550 lbs. each





Wheel Diameter (Inches)	Tread Width (Inches)	Bearing	Capacity (Pounds)	Model Number	Bearing Bore (Inches)	Hub Length (Inches)	Approximate Weight (Pounds)
Black F	Rubber						
6	2 1/8	Ball	350	6-600	5/8	2-1/4	3
8	2 1/4	Ball	450	8-600	5/8	2-1/4	4-1/2
10	2 1/4	Ball Ball	550 550	10-600 10-600HD	5/8 1	2-1/4 2-1/2	6 7
Grey R	ubber						
6	2 1/8	Ball	350	6-600G	5/8	2-1/4	3

8-600G

10-600G

FEATURES

High Modulus Donut wheels offer extreme resiliency and mobility. These attractive soft tread wheels deliver a quiet, cushion ride even on rough or uneven floor surfaces. The crowned "donut" tread design offers swiveling ease and

rollability with minimum friction. Special blended modulus rubber compound is permanently bonded to a solid aluminum core which results in a strong but light weight wheel.

8

10

2 1/4

2 1/4

Ball

Ball

450

550

✓ Standard Color / Finish: black or grey rubber on aluminum wheel core

5/8

5/8

2-1/4

2-1/4

4-1/2

6

- ✓ Tread Hardness: 65 (± 5) Shore A Scale
- ✓ Temperature Range: -40° F to + 160° F

Full-Pneumatic Wheels


Capacity up to 470 lbs. each



(shown in photo)

Wheel Diameter (Inches)	Tread Width (Inches)	Bearing	Capacity (Pounds)	Model Number	Bearing Bore (Inches)	Hub Length (Inches)	Inflation Pressure (PSI)
Black Tre	ead / Zinc	Hub					
8	2.80 /4	Ball	310	8-940	1/2	3	50
10	4.10 / 4	Ball	470	10-940	1/2	4	50







Bla	ack T	read / Polish	ned Bras	S				
	8	2.80 /4	Ball	310	8-940BLKBRASS	1/2	3	50

FEATURES

Pneumatic wheels are similar to automotive tires and provide the ultimate in cushion ride and shock absorption. They are well suited for moving fragile loads quietly over a variety of floor surfaces, both inside and out. Pneumatic tires have inner

Jarvis pneumatic wheels are premium quality and are designed to eliminate lope and wobble while rolling.

Standard Color / Finish: black rubber tire on steel wheel discs

Acorn Industrial Production and Industrial Production of Prussia, PA 19406 | P: 800-523-5474 | F: 800-782-6780 | E-Mail acorn@acornindprod.com

TPR / Polyolefin

Capacity up to 125 lbs. each



FEATURES

Cushion thermoplastic rubber (TPR) tread bonded to a light-weight yet extremely durable polyolefin wheel core. An economical wheel designed for moving light loads with non-marking floor

Wheel Diameter (Inches)	Tread Width (Inches)	Bearing	Capacity (Pounds)	Model Number	Bearing Bore (Inches)	Hub Length (Inches)	Approximate Weight (Pounds)
3	15/16	Plain	125	3-201G	5/16	1-1/4	5/16
4	15/16	Plain	125	4-201G	5/16	1-1/4	9/16
5	15/16	Plain	125	5-201G	5/16	1-1/4	1

protection. Ideally suited for point-of-purchase displays, audio-visual carts, janitorial equipment and light assembly stands. Plain bearing is standard.

- Standard Color / Finish: Grey tread on black polyolefin wheel core.
- ✓ Tread Hardness: 75 (± 5) Shore A Scale
 ✓ Temperature Range: -40° F to + 180°

Polyolefin Wheels

Capacity up to 900 lbs. each



FEATURES

Polyolefin wheels are a lightweight, economical, hard tread wheel that withstands hard impacts and abusive conditions. These injection molded thermoplastic models are well suited to a wide variety of institutional and industrial applications.

Despite their light weight, their impact strength is superior to hard rubber wheels. Polyolefin wheels are impervious to water, oils, grease, solvents, acids and many chemicals.

- ✓ Standard Color / Finish: black
- ✓ Tread Hardness: 65 (± 5) Shore D Scale
- ✓ Temperature Range: -20° F to + 180° F

Wheel Diameter (Inches)	Tread Width (Inches)	Bearing	Capacity (Pounds)	Model Number	Bearing Bore (Inches)	Hub Length (Inches)	Approximate Weight (Pounds)
2	13/16	PLAIN	100	2-501	1/4	7/8	1/8
	13/16	PLAIN	100	2-1/2-501	1/4	7/8	3/16
	1 1/8	PLAIN	180	2-1/2-511	5/16	1-1/4	1/4
2 1/2	1 1/4	PLAIN	200	2-1/2-513	1/2	1-1/2	3/8
2 1/2	1 3/8	BALL	350	2-1/2-522	1/2	1-1/2	1/2
	1 13/16	PLAIN ROLLER	400 400	2-1/2-531 2-1/2-532	5/8 3/4	1-15/16 1-15/16	5/8 5/8
	13/16	PLAIN	150	3-501	1/4	7/8	1/8
	1 1/8	PLAIN	200	3-511	5/16	1-1/4	1/4
3	1 1/4	PLAIN	250	3-521	1/2	1-1/2	1/2
	1 13/16	PLAIN ROLLER	500 500	3-531 3-532	5/8 3/4	1-15/16 1-15/16	5/8 5/8
3 1/2	1 1/4	PLAIN	250	3-1/2 - 513	1/2	1-1/2	7/8
	1	PLAIN	150	4-511	5/16	1-1/4	1/2
	1 1/4	PLAIN	275	4-513	1/2	1-1/2	1
4	1 1/2	PLAIN	375	4-521	3/4	1-5/8	3/4
•	1 1/2	ROLLER	375	4-522	3/4	1-5/8	3/4
	2	PLAIN ROLLER	500 500	4-531 4-532	3/4 3/4	2-3/16 2-3/8	3/4 3/4
	1	PLAIN	150	5-511	5/16	1-1/4	5/8
	1 1/4	PLAIN	300	5-513	3/8	1-1/2	1
_	1 '/4	BALL	300	5-514	3/8	1-1/2	1
5	1 1/2	PLAIN	450	5-521	3/4	1-5/8	1
		ROLLER PLAIN	450 650	5-522 5-531	3/4	1-5/8 2-3/16	1-1/8
	2	ROLLER	650	5-532	3/4	2-3/8	1-1/8
	1 3/8	PLAIN	450	6-521	1/2	1-1/2	3/4
	1 1/2	DELRIN	500	6-523	3/4	2	1
6	1 1/2	ROLLER	500	6-522	3/4	1-7/8	1
	2	PLAIN ROLLER	700 700	6-531 6-532	3/4 3/4	2-3/16 2-3/8	1-1/4 1-1/4
	1 1/2	ROLLER	600	9 522	2/4		1
8	1 1/2	PLAIN	900 900	8-522 8-531	3/4	2-3/16	1-1/2
U	2	ROLLER	900	8-532	3/4	2-3/16	1-1/2



Capacity up to 600 lbs. each



Wheel Diameter (Inches)	Tread Width (Inches)	Bearing	Capacity (Pounds)	Model Number	Bearing Bore (Inches)	Hub Length (Inches)	Approximate Weight (Pounds)
3 1/2	1 1/4	PLAIN	600	3-1/2-521 HTN	1/2	1-3/4	1/2
4	1 1/2	PLAIN	375	4-521 HT	1/2	1-5/8	3/4
5	1 1/2	PLAIN	450	5-521 NHT	1/2	1-5/8	1

FEATURES

Exclusive blended resin compound is designed to withstand the extreme high-temperatures required by certain industries and applications. These easy rolling wheels will not absorb moisture and offer high load ratings and long service life. In addition, they are resistant to most solvents, salts,

alkalines, cooking oils, cleaning chemicals, steam cleaning and water immersion.

They are ideally suited for high temperature applications such as bakeries, food processing plants and industrial parts heating operations. ✓ **Standard Color / Finish:** Brown (3¹/2" model) Black (4" and 5" models)

✓ **Tread Hardness:** 75 (± 5) Shore D Scale

✓ Temperature Range: (Continuous) -20° F to + 475° F (Intermittent) -20° F to + 575° F

Triton Wheels

Capacity up to 1,500 lbs. each



Wheel Diameter (Inches)	Tread Width (Inches)	Bearing	Capacity (Pounds)	Wheel Model Number	Bearing Bore (Inches)	Bore Less Bearing (Inches)	Hub Length (Inches)
6	2	SEALED ROLLER	1,500	6-535T RB	1/2	1-3/16	2-3/8
6	2	LESS ROLLER	1,500	6-535T	LESS BEARING	1-3/16	2-3/8

FEATURES

- Higher load capacities than Phenolic wheels
- Enhanced polypropylene material has nonabsorbent characteristics which enable longer life cycle
- Manufactured with non-hazardous substances
- Quieter than Phenolic wheels
- Resists damage from hard impacts and shocks
- Competitively priced!

Magnum™ Wheels

Capacity up to 1,200 lbs. each



Orange 73D (±5) Durometer

Wheel Dia. Inches)	Tread Width (Inches)		Capacity (Pounds)	Model Number	Bearing Bore (Inches)	Length	Approx. Weight (Pounds)
4	2	Prec. Ball	900	UAP.04/20.1/2 73D	1/2	2-7/16	1-1/4
6	2	Prec. Ball	1,000	UAP.06/20.1/2 73D	1/2	2-7/16	3
8	2	Prec. Ball	1,200	UAP.08/20.1/2 73D	1/2	2-7/16	5-1/4

FEATURES

Jarvis Caster's new Magnum polyurethane wheels are designed to meet today's most stringent ergonomic needs. These premium polyurethane wheels are standard with crowned treads, sealed precision ball bearings and top hat reducing bushings for optimum rollability. Magnum wheels will perform well in both manual and power-towed material handling applications. They are available in five different tread durometers (hardness) and color coded for easy identification.

The polyurethane treads are both mechanically and chemically bonded to diecast aluminum wheel centers (chemically for 4" diameter models). This dual bonding process prevents tread separation, which is the most common reason for polyurethane tread failure. Jarvis Caster's Magnum polyurethane wheels will provide longer life, higher capacity, superior rollability and are more energy efficient than conventional rubber-tired wheels.

Magnum Polyurethane Wheels Feature:

- Superior rollability
- · Excellent floor protection
- · Resistance to most chemicals and oils
- Non-marking
- Temperature range: -40° to +180°F
- · Color coded hardness system

Grey 60D (±5) Durometer

6	Wheel Dia. (Inches)	Tread Width (Inches)	Bearing	Capacity (Pounds)	Model Number	Bearing Bore (Inches)	Length	Approx. Weight (Pounds)
(0)	4	2	Prec. Ball	800	UAP.04/20.1/2 60D	1/2	2-7/16	1-1/4
	6	2	Prec. Ball	1,000	UAP.06/20.1/2 60D	1/2	2-7/16	3
	8	2	Prec. Ball	1,000	UAP.08/20.1/2 60D	1/2	2-7/16	5-1/4

Blue 95A (±5) Durometer

	Wheel Dia. (Inches)	Tread Width (Inches)	Bearing	Capacity (Pounds)	Model Number	Bearing Bore (Inches)	Hub Length (Inches)	Approx. Weight (Pounds)
(0)	4	2	Prec. Ball	700	UAP.04/20.1/2 95A	1/2	2-7/16	1-1/4
	6	2	Prec. Ball	750	UAP.06/20.1/2 95A	1/2	2-7/16	3
	8	2	Prec. Ball	900	UAP.08/20.1/2 95A	1/2	2-7/16	5-1/4

Red 80A (±5) Durometer

Wheel Dia. (Inches)	Tread Width (Inches)	Bearing	Capacity (Pounds)	Model Number	Bearing Bore (Inches)	Hub Length (Inches)	Approx. Weight (Pounds)
4	2	Prec. Ball	500	UAP.04/20.1/2 80A	1/2	2-7/16	1-1/4
6	2	Prec. Ball	500	UAP.06/20.1/2 80A	1/2	2-7/16	3
8	2	Prec. Ball	800	UAP.08/20.1/2 80A	1/2	2-7/16	5-1/4

Black 70A (±5) Durometer

(6)	Wheel Dia. (Inches)	Tread Width (Inches)	Bearing	Capacity (Pounds)	Model Number	Bearing Bore (Inches)	Lenath	Approx. Weight (Pounds)
$(\bigcirc))$	4	2	Prec. Ball	400	UAP.04/20.1/2 70A	1/2	2-7/16	1-1/4
	6	2	Prec. Ball	410	UAP.06/20.1/2 70A	1/2	2-7/16	3
	8	2	Prec. Ball	500	UAP.08/20.1/2 70A	1/2	2-7/16	5-1/4

PolyLoc™ / Blue Polyurethane Wheels

Capacity up to 350 lbs. each



Wheel Diameter (Inches)	Tread Width (Inches)	Bearing	Capacity (Pounds)	Model Number	Bearing Bore (Inches)	Hub Length (Inches)	Approximate Weight (Pounds)
3 1/2	1 1/4	Ball	250	3-1/2-213P	3/8	1-5/8	1/2
4	1	Ball	150	4-212P	5/16	1-1/4	1/2
4	1 1/4	Ball	275	4-213P	3/8	1-5/8	3/4
5	1	Ball	160	5-212P	5/16	1-1/4	3/4
9	1 1/4	Ball	300	5-213P	3/8	1-5/8	1-1/8
6	1 1/4	Ball	350	6-213P	3/8	1-5/8	1-1/4

For those looking for a brighter, more eyeappealing wheel, Jarvis PolyLoc blue tread wheels are a natural choice. These models feature a durable dark blue polyurethane crowned tread mechanically locked to a solid polyolefin wheel core. Tread is molded in, around and through a ribbed wheel core to prevent tread separation when exposed to conditions of water and solvents. These models are equipped with single row precision ball bearings for rolling ease. Built in hub caps are color coordinated to match the wheel tread for a very attractive, yet functional and durable wheel.

Standard Color / Finish: Dark blue tread on light grey wheel core

✓ Tread Hardness: 95 (± 5) Shore A Scale
✓ Temperature Range: -30° F to + 180° F

PolyLoc™ / Grey Polyurethane Wheels

Capacity up to 350 lbs. each



FEATURES

PolyLoc wheels feature a durable grey polyurethane tread mechanically locked to a solid polyolefin wheel core. Tread is molded in, around and through a ribbed wheel core to prevent tread separation (de-bonding) when exposed to conditions of water and solvents.

PolyLoc wheels are virtually indestructible and offer a long service life. These models are equipped with single row precision ball bearings for rolling ease. Built in hub caps are color coordinated to match the wheel tread for a very attractive, yet functional wheel.

	Wheel Diameter (Inches)	Tread Width (Inches)	Bearing	Capacity (Pounds)	Model Number	Bearing Bore (Inches)	Hub Length (Inches)	Approximate Weight (Pounds)
	3 1/2	1 1/4	Ball	250	3-1/2-213G	3/8	1-5/8	1/2
	J 1/2	1 1/4	Delrin	250	3-1/2-314G	1/2	1-1/2	1/2
7			Dalvin	150	4.0110	F/4C	1 1/4	1/0
		1	Delrin	150	4-211G	5/16	1-1/4	1/2
	4	'	Ball	150	4-212G	5/16	1-1/4	1/2
		1 1/4	Ball	275	4-213G	3/8	1-5/8	3/4
			Delrin	275	4-314G	1/2	1-1/2	3/4
		1	Delrin	160	5-211G	5/16	1-1/4	3/4
	5	'	Ball	160	5-212G	5/16	1-1/4	3/4
	o [4 1/4	Ball	300	5-213G	3/8	1-5/8	1-1/8
		1 1/4	Delrin	300	5-314G	1/2	1-1/2	1-1/8
r			Ball	350	6-213G	3/8	1-5/8	1-1/4
	6	1 1/4	Delrin	350	6-314G	1/2	1-1/2	1-1/4

Standard Color / Finish: Dark grey tread on light grey wheel core

✓ Tread Hardness: 95 (± 5) Shore A Scale

✓ Temperature Range: -30° F to + 180° F

PolyLoc™ / Blue Polyurethane Wheels Capacity up to 1,000 lbs. each



Attractive blue polyurethane is mechanically locked to grey polyolefin wheel core for lasting performance in demanding applications. The tread will not separate or de-bond under extreme water or liquid conditions, and it offers excellent abrasion resistance. Sealed roller bearings are designed to keep water and contaminants out and lubrication in for long service life.

✓ Standard Color / Finish: Dark blue tread on light grey wheel core

✓ Tread Hardness: 95 (± 5) Shore A Scale ✓ Temperature Range: -30° F to + 180° F

Wheel Diameter (Inches)	Tread Width (Inches)	Bearing	Capacity (Pounds)	Model Number	Bearing Bore (Inches)	Hub Length (Inches)	Approximate Weight (Pounds)
4	2	Roller	600	4-220P	3/4	2-3/8	1
	1 1/2	Roller	500	5-215P	3/4	2	1-1/4
5	2	Roller Delrin	750 750	5-220P 5-320P	3/4 3/4	2-3/8 2-3/8	1-1/2 1-1/2
	1 1/2	Roller	600	6-215P	3/4	2	1-3/4
6	2	Roller Delrin	900 900	6-220P 6-320P	3/4 3/4	2-3/8 2-3/8	2-3/4 2-3/4
	1 1/2	Roller	800	8-215P	3/4	2	2-1/4
8	2	Roller Delrin	1,000 1,000	8-220P 8-320P	3/4 3/4	2-3/8 2-3/8	2-3/4 2-3/4

PolyLoc™ / Grey Polyurethane Wheels

Capacity up to 1,000 lbs. each



FEATURES

Designed for a variety of institutional and industrial uses, this PolyLoc wheel features a grey polyurethane tread mechanically locked to a polyolefin wheel core. The thick, heavy duty wheel hub makes this model ideal for applications where shock and heavy loading are factors.

✓ Standard Color / Finish: Dark grey tread on light grey wheel core

✓ Tread Hardness: 95 (± 5) Shore A Scale ✓ Temperature Range: -30° F to + 180° F

Wheel Diameter (Inches)	Tread Width (Inches)	Bearing	Capacity (Pounds)	Model Number	Bearing Bore (Inches)	Hub Length (Inches)	Approximate Weight (Pounds)
4	2	Roller	600	4-220G	3/4	2-3/8	1-1/4
4	۷	Delrin	600	4-320G	3/4	2-3/8	1-1/4
	1 1/2	Roller	500	5-215G	3/4	2	1-1/4
5	1 1/2	Delrin	500	5-315G	3/4	2	1-1/4
ו ט	2	Roller	700	5-220G	3/4	2-3/8	1-1/2
		Delrin	700	5-320G	3/4	2-3/8	1-1/2
		Roller	600	6-215G	3/4	2	1-3/4
6	1 1/2	Delrin	600	6-315G	3/4	2	1-3/4
0 [2	Roller	800	6-220G	3/4	2-3/8	1-3/4
	2	Delrin	800	6-320G	3/4	2-3/8	1-3/4
		Roller	800	8-215G	3/4	2	2-1/4
	1 1/2	Ball	800	8-215BG	3/4	2-1/4	2-1/4
8	. ,_	Delrin	800	8-315G	3/4	2	2-1/4
	2	Roller	1,000	8-220G	3/4	2-3/8	2-3/4
	2	Delrin	1,000	8-320G	3/4	2-3/8	2-3/4

Moldon Polyurethane Aluminum Core Wheels

Capacity up to 1,200 lbs. each



FEATURES

Moldon Polyurethane wheels feature a blue polyurethane tread permanently vulcanized to a die-cast aluminum wheel core. Polyurethane typically outlasts rubber treads five-to-one while resisting most oils, acids and other chemicals.

Their aluminum wheel core allows for a light weight wheel without loss of load capacity. They provide maximum floor protection while under heavy loads and will not take a compression set (flat spot) when left standing for long periods of time.

91	Gauli										
	Wheel Diameter (Inches)	Tread Width (Inches)	Bearing	Capacity (Pounds)	Model Number	Bearing Bore (Inches)	Bore Less Bearing (Inches)	Hub Length (Inches)	Approximate Weight (Pounds)		
ľ	4	1 1/2	BALL	425	4-715B	1/2, 5/8, 3/4	1-3/8	1-3/4	1-1/2		
L		2	ROLLER	600	4-720	3/4	1-3/16	2-3/8	2-3/8		
ſ		1 1/2	BALL	600	5-715B	1/2, 5/8, 3/4	1-3/8	1-3/4	1-3/4		
ı	5		ROLLER	600 900	5-715 5-720	5/8 3/4	1-3/16	1-5/8 2-3/8	1-3/4 2-3/8		
ı	อ	2	ROLLER BALL	900	5-720B	1/2, 5/8, 3/4	1-3/16 1-3/8	2-3/6	2-3/8		
L			DELRIN	900	5-721	3/4	1-3/16	2-3/8	2-3/8		
ſ		1 1/2	BALL	800	6-715B	1/2, 5/8, 3/4	1-3/8	1-3/4	2		
ı	6	•	BALL	1,000	6-720B	1/2, 5/8, 3/4	1-3/8	2-1/4	2-5/8		
L		2	ROLLER DELRIN	1,000 1,000	6-720 6-721	3/4 3/4	1-3/16 1-3/16	2-3/8 2-3/8	2-5/8 2-5/8		
ľ		1 5/8	BALL	900	8-715B	1/2, 5/8,	1-3/8	2-1/4	3		
	8	2	BALL	1,200	8-720B	1/2, 5/8, 3/4	1-3/8	2-1/4	4-1/4		
			ROLLER DELRIN	1,200 1,200	8-720 8-721	3/4 3/4	1-3/16 1-3/16	2-5/8 2-5/8	4-1/4 4-1/4		

✓ Standard Color / Finish: Blue tread on die-cast aluminum wheel core

✓ Tread Hardness: 55 (± 5) Shore D Scale

✓ Temperature Range: -40° F to + 160° F

Moldon Polyurethane Cast Iron Core Wheels

Capacity up to 1,500 lbs. each



Wheel Diameter (Inches)	Tread Width (Inches)	Bearing	Capacity (Pounds)	Model Number	Bearing Bore (Inches)	Bore Less Bearing (Inches)	Hub Length (Inches)	Approximate Weight (Pounds)
4	2	ROLLER	700	4-720Cl	3/4	1-3/16	2-3/8	4-1/2
5	2	ROLLER	1,050	5-720Cl	3/4	1-3/16	2-3/8	5
6	2	ROLLER	1,200	6-720Cl	3/4	1-3/16	2-3/8	5-3/4
8	2	ROLLER	1,500	8-720Cl	3/4	1-3/16	2-3/8	8-1/2

FEATURES

Moldon polyurethane tread wheels offer the high load capacity of steel wheels combined with added floor protection and shock absorbing capability. These wheels are designed for heavy duty service under punishing shock load and side thrust applications.

Like rubber tread wheels, they protect floors and are quiet in operation. They provide maximum floor protection while under

heavy loads and will not take a compression set (flat spot) when left standing for long periods of time. Special bore and keyway sizes are available. Please consult factory.

- Standard Color / Finish: Blue polyurethane on silver wheel core
- \checkmark Tread Hardness: 55 (± 5) Shore D Scale

✓ Temperature Range: -30° F to + 180° F

Solid Elastomer Wheels

Capacity up to 1,250 lbs. each



FEATURES

Solid Elastomer wheels are the best choice for moving heavy loads with ease. They are the ergonomic solution to many heavy duty applications and outperform any conventional caster wheel on the market.

Solid Elastomer wheels are recommended for tow-line applications and are popular in automotive environments. They also offer a superior resistance to chipping, flat spotting, cracking and most chemicals, acids and water.

✓ Standard Color / Finish: Grey

✓ Tread Hardness: 80 (± 5) Shore D Scale
✓ Temperature Range: -40° F to + 230°

Wheel Diameter (Inches)	Tread Width (Inches)	Bearing	Capacity (Pounds)	Model Number	Bearing Bore (Inches)	Hub Length (Inches)	Approximate Weight (Pounds)
3	1 3/8	Precision Ball	300	3-750	1/2	1-9/16	1/2
3	1 9/0	Precision Ball	300	3-755	3/8	1-9/16	1/2
	1 3/8	Precision Ball	500	4-755	3/8	1-9/16	3/4
4		Delrin	1,250	4-761	3/4	2-3/8	1-1/2
4	2	Roller	1,250	4-760	3/4	2-3/8	1-1/2
		Precision Ball	1,250	4-770	1/2	2-7/16	1-1/2
		Flanged Ball	700	5-750	1/2	1-9/16	1
	1 3/8	Precision Ball	700	5-755	3/8	1-9/16	1
5	2	Delrin	1,250	5-761	3/4	2-3/8	2
•		Roller	1,250	5-760	3/4	2-3/8	2
		Precision Ball	1,250	5-770	1/2	2-7/16	2
		Dalain	1 050	6-761	0/4	0.0/0	2-1/4
_		Delrin Roller	1,250 1,250	6-760	3/4 3/4	2-3/8 2-3/8	2-1/4
6	2	Precision Ball	1,250	6-770	1/2	2-7/16	2-1/4
		Delrin	1,250	8-761	3/4	2-3/8	3-1/2
_	_	Roller	1,250	8-760	3/4	2-3/8	3-1/2
8	2	Precision Ball	1,250	8-770	1/2	2-7/16	3-1/2

Phenolic Wheels

Capacity up to 1,400 lbs. each



FEATURES

Phenolic wheels are an industry-standard performer with proven service over many decades. These economical wheels are well suited to a wide variety of industrial and commercial uses. Phenolic wheels are constructed of compression molded phenolic resin filled with macerated canvas.

They are a hard tread wheel with high load capacity and are resistant to most oils and other chemicals. Phenolic wheels roll easier and more quietly than steel or cast iron, providing greater floor protection.

Wheel Diameter (Inches)	Tread Width (Inches)	Bearing	Capacity (Pounds)	Model Number	Bearing Bore (Inches)	Bore Less Bearing (Inches)	Hub Length (Inches)	Approximate Weight (Pounds)
3	1 1/2	PLAIN ROLLER	600 600	3-121 3-221	1/2 3/4	1/2 1-3/16	1-5/8 1-5/8	1/2 1/2
3 1/4	1 13/16	ROLLER	700	3-222 3-1/4-222	9/16 3/4	1-1/8	1-15/16 2-3/8	1-1/4
4	1 1/2	PLAIN ROLLER	600 600	4-121 4-221	1/2 3/4	1/2 1-3/16	1-5/8 1-5/8	1
_	2	PLAIN ROLLER	800 800	4-122 4-222	3/4 3/4	3/4 1-3/16	2-3/16 2-3/8	1-1/2 1-1/2
5	1 1/2	PLAIN ROLLER	600 600	5-121 5-221	1/2 3/4	1/2 1-3/16	1-5/8 1-5/8	1-1/2 1-1/2
.	2	PLAIN ROLLER	1,000 1,000	5-122 5-222	3/4 3/4	3/4 1-3/16	2-3/16 2-3/8	1-3/4 1-3/4
6	1 1/2	PLAIN ROLLER	800 800	6-121 6-221	1/2 3/4	1/2 1-3/16	1-5/8 1-5/8	1-1/2 1-1/2
6	2	PLAIN ROLLER	1,200 1,200	6-122 6-222	3/4 3/4	3/4 1-3/16	2-3/16 2-3/8	2-1/2 2-1/2
8	2	PLAIN ROLLER	1,400 1,400	8-122 8-222	3/4 3/4	3/4 1-3/16	2-3/16 2-3/8	4

✓ Standard Color / Finish: black

✓ Tread Hardness: 90 (± 5) Shore D Scale

Rockwell 102E

✓ Temperature Range: -45° F to + 250° F

Hi-Temp Phenolic

Capacity up to 1,400 lbs. each



FEATURES

With a maximum operating temperature range of +525° F (intermittent service), these durable wheels are designed to perform in conditions that will destroy ordinary caster wheels. Their high load capacity enables them to move heavy loads under extreme heat conditions. All Jarvis high-temp Phenolic wheels are equipped with stainless steel roller bearings with stainless steel raceways for maximum service life and rolling ease.

Wheel Diameter (Inches)	Tread Width (Inches)	Bearing	Capacity (Pounds)	Model Number	Bearing Bore (Inches)	Bore Less Bearing (Inches)	Hub Length (Inches)	Approximate Weight (Pounds)
	1 1/2	PLAIN	600	4-121HT	1/2	-	1-5/8	1/2
4	2	STAINLESS STEEL ROLLER	800	4-222HT	3/4	1-3/16	2-3/8	2
	1 1/2	PLAIN	600	5-121HT	1/2	-	1-5/8	1/2
5	2	STAINLESS STEEL ROLLER	1,000	5-222HT	3/4	1-3/16	2-3/8	2-1/2
6	2	STAINLESS STEEL ROLLER	1,200	6-222HT	3/4	1-3/16	2-3/8	3
8	2	STAINLESS STEEL ROLLER	1,400	8-222HT	3/4	1-3/16	2-3/8	3-1/2

- ✓ Standard Color / Finish: brown
- ✓ **Tread Hardness:** 90 (± 5) Shore D Scale Rockwell 102E
- ✓ Temperature Range:
 - -45° F to + 475° F (Continuous operation)
 - -45° F to + 525° F (Intermittent service) Consult factory.

Cast Iron Wheels

Capacity up to 1,500 lbs. each



FEATURES

Cast Iron wheels are recommended for heavy loads or for applications where floor protection and noise reduction are not important. These wheels have exceptionally long wear life and are fully machined for concentricity. Cast iron wheels are ideal for warehousing, manufacturing and general material handling. In addition, they can be used in temperature extremes

✓ Standard Color / Finish: Silver

✓ Temperature Range: -45° F to + 250° F

Wheel Diameter (Inches)	Tread Width (Inches)	Bearing	Capacity (Pounds)	Model Number	Bearing Bore (Inches)	Bore Less Bearing (Inches)	Hub Length (Inches)	Approximate Weight (Pounds)
2	1	PLAIN	150	2-120	1/4		1-1/8	3/4
2 1/2	15/16	PLAIN	200	2-1/2-120	5/16		1-3/8	1
3	1 1/4	PLAIN	250	3-120	1/2		1-1/2	1-1/4
3 1/2	1 1/4	PLAIN	300	3-1/2-120	1/2		1-1/2	1-3/4
	1 1/4	PLAIN	400	4-120	1/2		1-1/2	2
4	1 ¹ / ₂	PLAIN ROLLER ROLLER	550 550 750	4-130 4-230 4-250	5/8 3/4 3/4	1-3/16 1-3/16	1-15/16 1-15/16 2-3/8	2-1/4 2-1/4 3-1/2
		HOLLLIN	7 30	4-230	3/4	1-3/10	2-3/0	3-1/2
	1 1/4	PLAIN	500	5-120	1/2		1-1/2	2-12
5	1 1/2	ROLLER	650	5-230	3/4	1-3/16	1-15/16	3-1/2
	2	ROLLER	800	5-250	3/4	1-3/16	2-3/8	4-1/2
6	1 1/2	ROLLER	600	6-230	3/4	1-3/16	1-3/4	4
U	2	ROLLER	1,200	6-250	3/4	1-3/16	2-3/8	6-1/2
8	2	ROLLER	1,500	8-250	3/4	1-3/16	2-3/8	8-1/2

Ductile Iron Wheels

Capacity up to 3,800 lbs. each



FEATURES

Similar to cast iron wheels, but designed to have greater capacity. Ductile iron 60-45-15.

Wheel Diameter (Inches)	Tread Width (Inches)	Bearing	Capacity (Pounds)	Model Number	Bearing Size (Inches)	Bore Less Bearing (Inches)	Hub Length (Inches)
5 1/4	2	ROLLER	1,200	DR-5125/20-	3/4, 1	1-7/16	2-1/4
6	2	ROLLER	1,700	DR-06/20-	3/4, 1	1-7/16	2-1/4
0	2 1/2	ROLLER	2,500	DR-06/25-	1,1-1/4	1-15/16	2-3/4
8	2 1/2	ROLLER	2,900	DR-08/25-	1,1-1/4	1-15/16	2-3/4
0	3	ROLLER	3,200	DR-08/30-	1,1-1/4	1-15/16	3-1/4
10	2 1/2	ROLLER	3,000	DR-10/25-	1,1-1/4	1-15/16	2-3/4
10	3	ROLLER	3,500	DR-10/30-	1,1-1/4	1-15/16	3-1/4
12	2 1/2	ROLLER	3,300	DR-12/25-	1,1-1/4	1-15/16	2-3/4
12	3	ROLLER	3,800	DR-12/30-	1,1-1/4	1-15/16	3-1/4

For complete part number add bearing size at end of model number (example for 3/4" bore: DR-06/20-3/4).

- ✓ Standard Color / Finish: Silver
- ✓ Temperature Range: -45° F to + 250° F

V-Groove Wheels

Capacity up to 1,000 lbs. each



FEATURES
V-Groove whe
inverted angle ir
protect floore on

Wheel Diameter (Inches)	Tread Width (Inches)	Bearing	Capacity (Pounds)	Model Number	Bearing Bore (Inches)	Bore Less Bearing (Inches)	Hub Length (Inches)	Approximate Weight (Pounds)
4	2	ROLLER	800	4-250V	3/4	1-3/16	2-3/16	4
5	2	ROLLER	800	5-250V	3/4	1-3/16	2-3/16	5
6	2	ROLLER	1,000	6-250V	3/4	1-3/16	2-3/16	8

eels are designed for use on ron tracks to control direction, protect floors and provide ease of movement in production lines or assembly areas. These wheels are machine finished across wheel

- ✓ Standard Color / Finish: Silver
- ✓ Temperature Range: -45° F to + 250° F

(shown in photo)

6-250V

(shown in photo) face and "V" groove.

Acorn Industrial Products Co | 520 Hertzog Blvd | King of Prussia, PA 19406 | P: 800-523-5474 | F: 800-782-6780 | E-Mail acorn@acornindprod.com



A popular side-operated brake that employs cam action to lock brake pad across entire surface of wheel tread. Brake locks wheel only, and the swivel radius of the caster is not affected by this brake design. All steel construction provides positive, reliable braking under a variety of operating conditions and wheel tread types.

To order as factory installed swivel caster option, add "VL" to end of caster model number. To field install

brake, see	brake, see Brake Kit Number chart below. factory.										
01	Brake Kit Number										
Caster Wheel Diameter	13-28 Series Zinc	135-285 Series Nickel	W13-W28 Series Zinc	30-40 Series Zinc	305-405 Series Nickel	S30-S40 Series Stainless					
3"	E 53	E 30	E 63	E 63	E 69						
3-1/2"				E 64	E 62						
4"	E 54	E 31	E68	E 68	E 61	SS E 64					
5"	E 55	E 32	E67	E 67	E 77	SS E 65					
6"				E 66	E 6	SS E 66					

VertiLoc Brake Kit includes brake axle & nut, brake pedal and shoe lever



PosiLoc® Brake

A simple, effective toe-activated wheel brake that provides excellent braking action on a variety of wheel types and tread surfaces. Brake locks wheel only. Thermoplastic black brake pedal offers easy engagement and disengagement of brake. Stainless steel construction.

To order as factory installed swivel caster option, add "PL" to end of caster model number.

Note: Melting point of brake pedal is +421° F.

To field install brake, see Brake Kit Number chart above.

Kit Number				
W13-W28 Series Zinc	30-40 Series Zinc			
3005-27	3005-27			
	3005-37			
3005-47	3005-47			
3005-57	3005-57			
	3005-67			
	W13-W28 Series Zinc 3005-27 3005-47			

Brake kit includes brake housing and pedal as one unit. Existing caster axle & nut will work with this design.



Taupe and red brake pedals optionally available, consult factory.



VertiLoc HD® Brake

Vinyl brake

contact

Consult

available.

This brake features the same basic design as the VertiLoc brake shown above except that this model is designed for use on heavier duty casters and wheels. It also employs a cam action to lock brake pad across entire surface of wheel tread. Brake locks wheel only, and the swivel radius of the caster is not affected by this brake design. All steel construction provides positive, reliable braking under a variety of operating conditions and wheel tread types.

To order as factory installed swivel caster option, add "VL" to end of caster model number. To field install brake, see Brake Kit Number chart below.



Vinyl brake contact available. Consult factory.

Oceton	Brake Kit Number								
Caster Wheel Dia.	130-136 Series Zinc		81 Series Zinc	81KPL Series Zinc					
3"	E 46								
4"	E 50	E 90	E 84	E 84					
5"	E 51	E 89	E 85	E 85					
6"	E 99	E 94	E 86	E 86					
8"	E 79*	E 95	E 88	E 88					

81 Series Stainless Steel Brake Kits							
Caster Wheel Dia.	Wheel Brake Brake						
4"	SSE 84	SSE 84VY					
5"	SSE 85	SSE 85VY					
6"	SSE 86	SSE 86VY					
8"	SSE 88	SSE 88VY					



PosiLoc HD® Brake

A heavy duty version of the PosiLoc brake shown above specially designed for larger casters and heavier loads. A simple, effective toe-activated wheel brake that provides excellent braking action on a variety of wheel types and tread surfaces. Brake locks wheel only. Thermoplastic black brake pedal offers easy engagement and disengagement of brake.

To order as factory installed swivel caster option, add "PL" to end of caster model number.

Note: Melting point of brake pedal is +421° F

To field install brake, see Brake Kit Number chart above.

Ocata	Brake Kit Number					
Caster Wheel Dia.	81	81SB Series Zinc				
4"	TI 481 PLB	TI 481 PLB				
5"	TI 581 PLB	TI 581 PLB				
6"	TI 681 PLB	TI 681 PLB				
8"	TI 881 PLB	TI 881 PLB				

Brake kit includes brake housing and pedal as one unit. Existing caster axle & nut will fit this desian.

Brakes



SideLock Brake

Cam activated brake exerts pressure on side of wheel hub for solid braking power. Large wing-shaped foot pedal is easily accessed, and brake can be locked from either end of the pedal for operator ease. A proven industrial brake design that locks wheel only.

To order as factory installed swivel caster option,

Caster Wheel Dia.	Kit. No. 81 Series Zinc			
4"	000 E81 HD			
5"	000 F81 HD			
6"	000 E81 HD			
8"	000 E81 HD			

add "SLB" to end of caster model number.

To field install brake, see kit numbers above.



Hex Head Brake

Threaded bolt activates pressure directly to the side of the wheel when turned by wrench. Locking action is positive and secure for those applications where equipment must remain stationary for long periods of time. This style brake is commonly used on Jarvis low profile Business Machine casters. To order add "HHBRK" to end of caster model.



Thumb Screw Brake

Threaded bolt activates pressure directly to the side of the wheel when turned by thumb pressure. Locking action is positive and secure for those applications where equipment must remain stationary for long periods of time. This style brake is commonly used on Jarvis low profile Business Machine casters. To order add "TSBRK" to end of caster model.

Swivel Locks



Swivel Lock (Welded)

Available on: 30 Series top plate casters (zinc, nickel plated & stainless steel)

1-Position swivel lock that is factory installed only. Hand operated plunger locks caster swivel in trailing position at 180° while wheel spins freely. Spring-loaded plunger mechanism is welded to top plate and features a clip that automatically locks in top of fork base when activated.

To order as factory installed swivel caster option, add "1PSL" to end of caster model number.

Swivel Lock (Welded)

Available on: Jarvis 81 Series casters.

Designed for heavier loads and industrial applications, these 4-position swivel locks are welded to the bottom of the top plate and can convert swivel casters into rigid casters.

The spring loaded plunger is hand operated and fits into notches cut in 90° intervals in the swivel raceway. Plunger locks out of way when not in use for free swiveling action. Factory installed only.

To order as factory installed swivel lock, add "SL4" to end of caster model number.



Swivel Lock (Bolt-On)

Available on: 71, 81 and S81 Series casters

4-Position, bolt-on swivel lock is installed as the caster is mounted on the equipment. A spring-loaded, hand-operated plunger is engaged to fit into slots on the swivel raceway at 90° intervals while wheel spins freely.

To disengage, simply pull out on the plunger pull ring and twist and lock so that it will not contact the swivel raceway.

The caster fork base must be equipped with notches for this swivel lock to function.

vel lock part number

To order, specify swivel lock part number "3091-22". For stainless steel swivel lock order part number "3091-17".

Accessories / Parts

Swivel Grease Seals

Swivel seals are designed to keep dirt and moisture out of the swivel raceway and lubricant in for easier swiveling and longer caster life.

They are recommended for equipment exposed to frequent washings or sterilization cycles in hospitals, food processing plants and bakeries. To order as factory installed swivel caster option, add "GS" to end of caster model number.





Adjustable Equipment Legs

With almost a century of providing to the food service industry, it only makes sense that Jarvis is able to utilize its global resources in advanced manufacturing technologies to develop additional solutions for our customers. Welded mounting plates available in two sizes

- Integral hex foot
- Available in multiple finishes
- Adjustments up to 1" in length
- Engineered solutions for custom applications
- Available in 4", 6" and 8" heights



Construction:

- 16 gauge steel tubing
- 0.D. Tubing: 1-5/8" Hex Foot: 1-1/8"
- Load Capacity: 2000 lb static load

Length (Inches)	Leg Model Number	Overall Extended Height (Inches)	Top Plate Dimensions (Inches)	Bolt Hole Spacing (Inches)	Mounting Bolt Size (Inches)
4	LEG4-22	5	2-3/8 x 3-5/8	1-3/4 x 3	5/16
4	LEG4-72	5	3-1/2 x 3-1/2	2-5/8 x 2-5/8	9/32
6	LEG6-22	7	2-3/8 x 3-5/8	1-3/4 x 3	5/16
6	LEG6-72	7	3-1/2 x 3-1/2	2-5/8 x 2-5/8	9/32

Floor Locks

Floor locks are designed to lock mobile equipment in a desired location. Often used on platform trucks, laundry carts and postal equipment, this unique locking system locks equipment in place with a simple press of the foot. Another press of the foot releases the lock for complete mobility.

Floor locks are recommended for use on level surfaces only. Non-slip rubber brake pad on bottom of floor lock holds securely on a variety of floor surfaces.

Wheel Diameter (Inches)	Caster Series	Caster Series Overall Extended Height		Model Number
4"	61, 81	5-3/4"	4-3/4"	FL4
5"	61, 81	6-5/8"	5-5/8"	FL5
6"	61, 81	7-5/8"	6-5/8"	FL6
8"	61, 81	9-5/8"	8-5/8"	FL8



Jarvis floor locks feature a 4" x 4-1/2" top plate with slotted mounting holes for 2-5/8" x 3-5/8" or 3" x 3". Mounting bolt size: 3/8".

Axles

All Jarvis Axles are Grade 2.

Series	Description	Specifications	Part Number					
13 - 28	PLAIN AXLE	5/16" DIAMETER X 1-7/16" LONG	902-02					
SERIES	BRAKE AXLE	5/16" DIAMETER X 1-11/16" LONG	957-02					
30 - 40	PLAIN AXLE	3/8" DIAMETER X 2-1/8" LONG	927-02					
SERIES /	ZERK AXLE	3/8" DIAMETER X 2-1/8" LONG	928-12					
SWIVELS	PLAIN BRAKE AXLE	3/8" DIAMETER X 2-1/4" LONG	964-02					
	ZERK BRAKE AXLE	3/8" DIAMETER X 2-1/4" LONG	965-12					
31 SERIES	PLAIN AXLE	3/8" DIAMETER X 2-1/4" LONG	932-22					
/ RIGIDS	ZERK AXLE	3/8" DIAMETER X 2-1/4" LONG	932-12					
130	PLAIN AXLE	3/8" DIAMETER X 2-5/8" LONG	966-02					
SERIES	ZERK AXLE	3/8" DIAMETER X 2-5/8" LONG	966-12					
(3",4", 5"	PLAIN BRAKE AXLE	3/8" DIAMETER X 2-7/8" LONG	961-02					
WHEEL DIA.)	ZERK BRAKE AXLE	3/8" DIAMETER X 2-7/8" LONG	961-12					
130	PLAIN AXLE	1/2" DIAMETER X 2-3/4" LONG	942-22					
SERIES	ZERK AXLE	1/2" DIAMETER X 2-3/4" LONG	942-12					
(6" & 8"	PLAIN BRAKE AXLE	1/2" DIAMETER X 3" LONG	982-42					
WHEEL DIA.)	ZERK BRAKE AXLE	1/2" DIAMETER X 3" LONG	982-52					
	PLAIN AXLE	1/2" DIAMETER X 2-3/4" LONG	942-22					
61-62	ZERK AXLE	1/2" DIAMETER X 2-3/4" LONG	942-12					
SERIES	PLAIN BRAKE AXLE	1/2" DIAMETER X 3" LONG	982-42					
	ZERK BRAKE AXLE	1/2" DIAMETER X 3" LONG	982-52					
81-82 SERIES	PLAIN AXLE	1/2" DIAMETER X 3-3/8" LONG	941-22					
81SB SERIES	ZERK AXLE	1/2" DIAMETER X 3-3/8" LONG	941-12					
W81,W82,	PLAIN AXLE	1/2" DIAMETER X 4" LONG	980-22					
W87,W88, PNEUMATIC CASTERS	ZERK AXLE	1/2" DIAMETER X 4" LONG	980-22					
S30 - 40	ZERK AXLE	3/8" DIAMETER X 2.170 LONG	928-37					
SERIES	BRAKE ZERK AXLE	3/8" DIAMETER X 2.22 LONG	940-17					
S81 - 82 SERIES	ZERK AXLE	1/2" DIAMETER X 3-3/8" LONG	941-17					

Spanner Bushings

Series	Specifications	Part Number
13 - 28 SERIES	3/8" OD X 5/16" ID X 1.300" LONG	4405-01
S30 - S40 SERIES	1/2" OD X 3/8" ID X 1.600" LONG	4425-17
(STAINLESS STEEL)	1/2" OD X 3/8" ID X 1.687" LONG	4428-17
	1/2" OD X 3/8" ID X 1.600" LONG	4425-17
	1/2" OD X 3/8" ID X 1.575" LONG	4426-12
W13-W28 SERIES	1/2" OD X 3/8" ID X 1.600" LONG	4434-01
30-40 SERIES	1/2" OD X 3/8" ID X 1.610" LONG	4425-02
	1/2" OD X 3/8" ID X 1.687" LONG	4428-01
	9/16" OD X 3/8" ID X 2" LONG	4478-01
	5/8" OD X 3/8" ID X 1.687" LONG	4479-01
	1/2" OD X 3/8" ID X 2" LONG	4433-11
130-136 SERIES	5/8" OD X 3/8 ID X 2.031" LONG	4487-01
	3/4" OD X 3/8" ID X 2" LONG	4465-01
	9/16" OD X 3/8" ID X 2" LONG (3" WHEEL DIAMETER ONLY)	4478-01
61- 62 SERIES	3/4" OD X 3/8" ID X 2" LONG	4465-01
	3/4" OD X 1/2" ID X 2.031" LONG	4441-01
	3/4" OD X 1/2" ID X 2.120" LONG	4423-01
S81 - 82 SERIES	3/4" OD X 1/2" ID X 2.260" LONG	4494-17
	3/4" OD X 1/2" ID X 2.437" LONG	4498-17
(STAINLESS STEEL)	5/8" OD X 1/2" ID X 2.437" LONG	4448-17
	5/8" OD X 1/2" ID X 2.280" LONG	4467-01
81 - 82 SERIES	5/8" OD X 1/2" ID X 2.437" LONG	4431-01
01 - 02 SLNILS	3/4" OD X 1/2" ID X 2.260" LONG	4460-01
	3/4" OD X 1/2" ID X 2.437" LONG	4458-01

Thread Guards

Thread guards are designed to protect wheel bearings from thread and other floor debris that can bind wheels thereby creating flat spots. They provide longer caster life and less maintenance of wheels. They are available as on option on many Jarvis models. See thread guard chart below for specific thread guard — wheel availability.



Plastic thread guard 1140-20 (shown in photo)

Wheel	11/151	Wheel Size:	Thread Guard Part	Thread Guard
Wheel Model	Wheel Description	Diameter x Tread		Finish/
Model	Description	Width	Diameter	Material
2-1/2-105		2-1/2" x 1-1/4"	1132-02 (3/8" ID)	Zinc
3-105		3" x 1-1/4"	1132-02 (3/8" ID)	Zinc
4-105	Cuahian	4" x 1-1/4"	1132-02 (3/8" ID)	Zinc
5-452	Cushion	5" x 1-1/8"	1164-06 (3/8" ID)	Nickel
5-452	Tread / Solid	5" x 1-1/8"	1164-BR (3/8" ID)	Brass
5-152	Rubber	5" x 1-1/4"	1148-12 (3/8"ID)	Zinc
6-105		6" x 9/32"	1162-02 (3/8" ID)	Zinc
6-105		6" x 9/32"	1160-02 (3/8" ID)	Zinc
3-103		3" x 15/16"	1121-16 (5/16" ID)	Nickel
4-103		4" x 15/16"	1121-16 (5/16" ID)	
4-452		4" x 1-1/8"	1163-06 (3/8" ID)	Nickel
5-103	Cushion	5" x 15/16"	1121-16 (5/16" ID)	Nickel
5-109	Tread / Solid	5" x 1-5/8"	1148-02 (7/16" ID)	
5-105	Rubber	5" x 1-1/4"	1135-35 (3/8" ID)	Copper Nickel
5-105		5" x 1-1/4"	1135-06 (3/8" ID)	Nickel
5-105		5" x 1-1/4"	1135-02 (3/8" ID)	Zinc
	Hard Tread /		,	
5-110	Solid Rubber	5" x 1-5/8"	1148-02 (7/16" ID)	Zinc
3-1/2-513		3-1/2"x 1-1/4"	1170-02 (3/8" ID)	Zinc
4-513	Dolyolofin	4" x 1-1/4"	1170-02 (3/8" ID)	Zinc
5-513	Polyolefin	5" x 1-1/4"	1170-02 (3/8" ID)	Zinc
5-532		5" x 2"	1135-12 (1/2" ID)	Zinc
3-1/2-13G		3-1/2" x 1-1/4"	1143-02 (3/8" ID)	Zinc
4-213G *		4" x 1-1/4"	1148-12 (3/8"ID)	Zinc
4-314G		4" x 1-1/4"	1148-12 (3/8"ID)	Zinc
5-213G *	PolyLoc / Grey /	5" x 1-1/4"	1139-20 (3/8" ID)	Spacer Combo /Plas- tic Grey
5-213G *	Round Tread	5" x 1-1/4"	1141-50 (5/16" ID)	tic Red
5-213G *		5" x 1-1/4"	1140-PC (3/8" ID)	Black Powder Coat
5-215G		5" x 1-1/2"	1135-06 (3/8" ID)	Nickel
5-215G		5" x 1-1/2"	1135-02 (3/8" ID)	Zinc
6-215G	PolyLoc /	6" x 1-1/2"	1153-17 (1/2" ID)	Stainless Steel
6-220G	Grey /	6" x 2"	1153-17 (1/2" ID)	Stainless Steel
6-215G	Flat Tread	6" x 1-1/2"	1153-02 (1/2" ID)	Zinc
6-220G		6" x 2"	1153-02 (1/2" ID)	Zinc
6-220G		6" x 2"	1153-00 (1/2" ID)	Plastic
6-320G		6" x 2"	1153-00 (1/2" ID)	Plastic
4-213P *		4" x 1-1/4"	1148-12 (3/8"ID)	Zinc
5-213P *	PolyLoc /	5" x 1-1/4"	1139-20 (3/8" ID)	Spacer Combo /Plas- tic Grey
5-213P *	Blue / Round Tread	5" x 1-1/4"	1141-50 (5/16" ID)	Spacer Combo /Plas- tic Red
5-213P *		5" x 1-1/4"	1140-PC (3/8" ID)	Black Powder Coat

Wheel	Wheel	Wheel Size:	Thread Guard Part	
Model	Description	Diameter x Tread Width	Number & Inside Diameter	Finish/ Material
5-215P		5" x 1-1/2"	1135-06 (3/8" ID)	Nickel
5-215P		5" x 1-1/2"	1135-00 (3/8" ID)	Zinc
			` ,	Stainless
6-215P	PolyLoc /	6" x 1-1/2"	1153-17 (1/2" ID)	Steel
6-220P	Blue / Flat Tread	6" x 2"	1153-17 (1/2" ID)	Stainless Steel
6-215P		6" x 1-1/2"	1153-02 (1/2" ID)	Zinc
6-220P		6" x 2"	1153-02 (1/2" ID)	Zinc
6-220P		6" x 2"	1153-00 (1/2" ID)	Black Plastic
5-213GD *		5" x 1-1/4"	1140-20 (3/8" ID)	Plastic / Grey
5-213GD *		5" x 1-1/4"	1140-02 (3/8" ID)	Zinc
5-213GD *	Advantage /	5" x 1-1/4"	1140-06 (3/8" ID)	Nickel
5-314GD	Round Tread	5" x 1-1/4"	1140-20 (3/8" ID)	Plastic / Grey
6-213GD *	nound nead	6" x 1-1/4"	1160-02 (3/8" ID)	Zinc
6-314GD		6" x 1-1/4"	1160-02 (3/8" ID)	Zinc
6-220GD		6" x 2"	1153-00 (1/2" ID)	Black Plastic
5-213GF		5" x 1-1/4"	1140-20 (3/8" ID)	Plastic / Grey
5-213GF		5" x 1-1/4"	1140-06 (3/8" ID)	Nickel
5-314GF	Advantage /	5" x 1-1/4"	1140-20 (3/8" ID)	Plastic / Grey
5-314GF	Flat Tread	5" x 1-1/4"	1140-02 (3/8" ID)	Zinc
6-220GF		6" x 2"	1153-00 (1/2" ID)	Black Plastic
6-320GF		6" x 2"	1153-00 (1/2" ID)	Black Plastic
4-121		4" x 1-1/2"	1148-12 (3/8"ID)	Zinc
4-221		4" x 1-1/2"	1148-12 (3/8"ID)	Zinc
5-122		5" x 2"	1135-12 (1/2" ID)	Zinc
6-222	Phenolic	6" x 2"	1153-17 (1/2" ID)	Stainless Steel
6-222		6" x 2"	1153-02 (1/2" ID)	Zinc
6-222		6" x 2"	1153-BL (1/2" ID)	Black Powder Coat
4-755	Colid Floo	4" x 1-3/8"	1148-32 (3/8" ID)	Yellow Chro- mate
4-760	Solid Elas- tomer	4" x 2"	1148-22 (1/2" ID)	Zinc
5-770		5" x 2"	1153-E7 (1/2" ID)	Electro Polished
4-120	Cast Iron	4" x 1-1/4"	1135-02 (3/8" ID)	Zinc
5-113		5" x 1-1/4"	1141-19 (3/8" ID)	Black Polane
5-113	Welded Disc	5" x 1-1/4"	1141-15 (3/8" ID)	Grey Polane
5-113	/ Rubber	5" x 1-1/4"	1141-06 (3/8" ID)	Nickel
6-113	Tread	6" x 1-1/4"	1157-19 (3/8" ID)	Black Polane
6-113		6" x 1-1/4"	1157-15 (3/8" ID)	Grey Polane

* All 213 model wheels come standard with plastic thread guards covering the hub area. The thread guard shown in the chart above mount over this small thread guard.

(Continues next column)

4714-01 (Black)





End Bumper B-1

Grey or black end bumper generally used on the ends of tubular handles on carts and platform trucks. Designed to help protect equipment as well as walls and door facings. Bumper Dimensions: 3-1/4" diameter with steel insert for 5/16" mounting bolt.

Tubing Bumper B-3-1/2

Designed to fit over 1" OD round or square tubing on carts and a variety of rolling equipment. Please specify round or square tubing when ordering. Specify **B-3-1/2 R** for round ID and **B-3-1/2 S** for square ID.

Rolling Bumper B-5

5" diameter rolling bumper; tapered grey rubber bonded to zinc plated insert with removable center bushings to fit stem diameters from 3/8" to 1-1/8". Specify bumper **B-5**.



Corner Bumper B-8

Grey or black corner bumper for mounting on the corners of equipment, carts or any flat surfaces. Absorbs shock to protect equipment and walls, doors and furniture. Bumper Dimensions: 7/8" thick x 1" high x 2-5/8" long from inside corner on each side.



Corner Bumper B-10

A heavy duty bumper with reinforced, rounded corner to protect equipment from shocks and bumps. Steel inserts inside bumper assures permanent mounting to equipment. Ends are tapered and rounded for added design appeal. Bumper Dimensions:

1" thick x 1-1/16" high x 3-1/16" long from inside corner on each side. Mounting holes are 13/64" diameter.



Corner Bumper B-12

A common bumper used to protect a wide variety of mobile equipment and the surrounding environment from bumps and scrapes. This bumper is equipped with steel inserts and can be mounted on any flat surface. The ends of the bumper legs may be cut at notched area to make square ends. Bumper features steel inserts. Bumper Dimensions: 7/8" thick x 1" high x 3-1/8" long from inside corner on each side. **Grey bumper with no steel insert, order model number 4724-30.**

Tubing Adapters

Plastic adapters accepts 7/16" diameter spring ring stem. Metal adapter accepts 7/16" diameter straight stem.



Tubing OD (Inches)	Plastic Round	Plastic Square	Metal
3/4-16 ga.	1085	1086	-
7/8-16 ga.	1087	1088	-
1-16 ga.	1089	1090	1070
1-18 ga.	1084	1091	1071
1-1/2-18 ga.	-	1082	-

Rubber Expanding Adapters

for Series 27, W27, 40, S40 and 60MG casters



	ID of			Adapter	Kit Parts	
Adapter Number	Round or Square Tube (Inches)	Tube Size Range (Inches)	Rubber Bushing	Top Knurled Nut	Plastic Bushing	Base Washer
9	3/4	0.720-0.851	1644-00	1421-02	1429-02	1709-02
11*	7/8	0.852-0.927	1645-00	1435-02	1432-02	1709-02
13	1	0.928-1.029	1646-00	1435-02	1432-02	1709-02
15	1-1/8	1.030-1.140	1647-00	1436-02	1431-02	1709-02
17B	1-3/16	1.178-1.303	1651-00	1441-02	1430-02	1709-02
19C*	1-3/8	1.360-1.425	1648-00	1438-02	1433-02	1709-02
19A	1-1/2	1.426-1.589	1649-00	1437-02	1434-02	1709-02
21	1-7/8	1.790-1.850	1650-00	1422-02	1440-02	1473-02

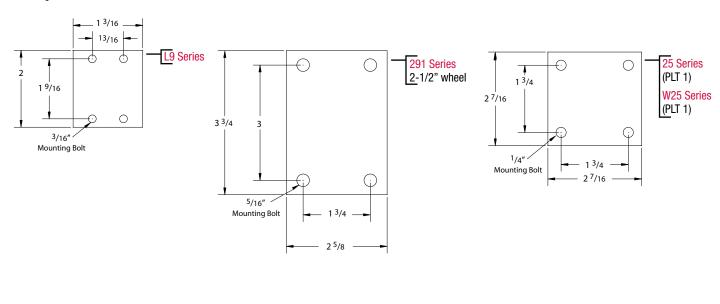
*Stainless Steel knurled nut and base washer.

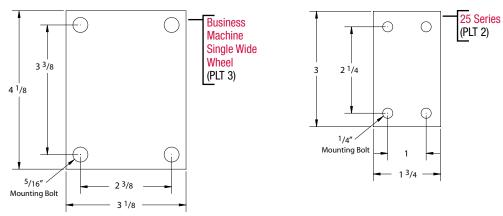
Stem Dimensions

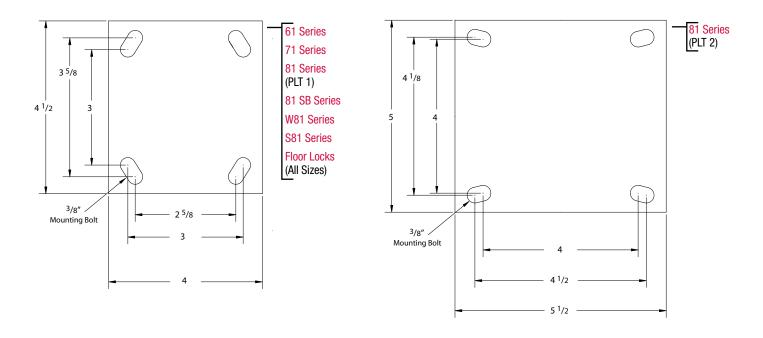
Drawing	Caster Series	Stem Size	Drawing	Caster Series	Stem Size	Drawing	Caster Series	Stem Size
Thre	eaded S	tems	Spr	ing Rin	g Stems	Pipe ⁻	Thread	Stem
	L4 (Stem 1)	5/16" dia. – 18 x 3/4" long	月	L3 Bus. Mach. Dual / Single Wheel	7/16" dia. x 1-3/8" long		17 (Stem 2) 38 (Stem 2)	3/4" Pipe Thread (1" actual stem dia.)
	L4 (Stem 2)	3/8" dia. – 16 x 1" long	Щ	14 (Stem 1) W14 (Stem 1)			38 (Stem 3)	1" Pipe Thread (1-1/4" actual stem dia.)
	L4 (Stem 3) 13 (Stem 1) W13 (Stem 1)	3/8" dia. – 16 x 1-1/2" long		Business Machine Single Wide Wheel	7/8" dia. x 2-3/16"		38 (Stem 4)	1-1/4" dia. (1-1/2" actual stem dia.)
	Bus. Mach. Single Wheel 13 (Stem 4) W13 (Stem 4)	1/2" – 13 x 1-1/2" long		14 (Stem 2) W14 (Stem 2)	7/16" dia. x 1-15/16" long	Poun	d Sten	
	13 (Stem 2) W13 (Stem 2)	7/16 dia. – 14 x 1-1/2" long		34 (Stem 1) 134 (Stem 1)	3/4" dia. x 2-3/16" long		L2	For metal sockets 7/16" dia. x 1-29/32" long
	13 (Stem 5) W13 (Stem 5)	1/2" dia. – 13 x 2-3/4" long		34 (Stem 2) 134 (Stem 2)	13/16" dia. x 2-3/16" long		54MG (Stem 1)	.845" dia. round x 2-3/16"
	36 (Stem 1) 56MG (Stem 1) 56HN (Stem 1) 136 (Stem 1) 13 (Stem 3)	1/2" dia. –13 x 3/4" long		34 (Stem 3) 54MG (Stem 1) 54HN (Stem 1) 134 (Stem 3	.845" dia. x 2-3/16" long		54MG (Stem 2)	.865" dia. round x 2-3/16"
	W13 (Stem 3) 36 (Stem 2) 56 (Stem 1) 56MG (Stem 2) 56HN (Stem 3) 136 (Stem 2)	1/2" dia. –13 x 1" long		34 (Stem 4) 54MG (Stem 2) 54HN (Stem 2) 134 (Stem 4) S34 (Stem 4)	.865" dia. x 2-3/16" long		54 (Stem 3)	1" dia. round x 2-3/16"
	36 (Stem 3) 56 (Stem 3) 56MG (Stem 3) 56HN (Stem 3) 136 (Stem 3) S36 (Stem 3)	1/2" dia. – 13 x 1-1/2" long		34 (Stem 5) 134 (Stem 5)	1" dia. x 2-3/16" long			
	36 (Stem 4) 56MG (Stem 4) 136 (Stem 4)	1/2" dia. – 20 x 3/4" long						
	36 (Stem 5) 56MG (Stem 5) 56HN (Stem 5) 136 (Stem 5)	1/2" dia. – 20 x 2-1/4" long		34 134 (Stem 6) 54 MG (Stem 3) 54 HN (Stem 3)	.860" Square x 2-3/16" long			
	36 (Stem 6) 56MG (Stem 6)		Oct	agon S	tem			
	56HN (Stem 6) 136 (Stem 6)	5/8" dia. – 11 x 1-1/4" long	Θ	19 W19				
	36 (Stem 7) 56MG (Stem 7) 56HN (Stem 7) 136 (Stem 7)	5/8" dia. – 18 x 1-3/4" long	0	32	3/4" dia. by 2" long			
	36 (Stem 8) 56MG (Stem 8) 56HN (Stem 8) 136 (Stem 8)	3/4" dia. – 10 x 1" long	Lade	der Ste	5/16" dia. – 18 x 4-3/4"			
	56 (Stem 3)	3/4" dia. – 10 x 1-3/4" long		L5	long with 5/8" thread length at top of stem; bottom stem flange is 9/16" dia. x 1-13/16" long			



Drawings are 40% scale reduction.



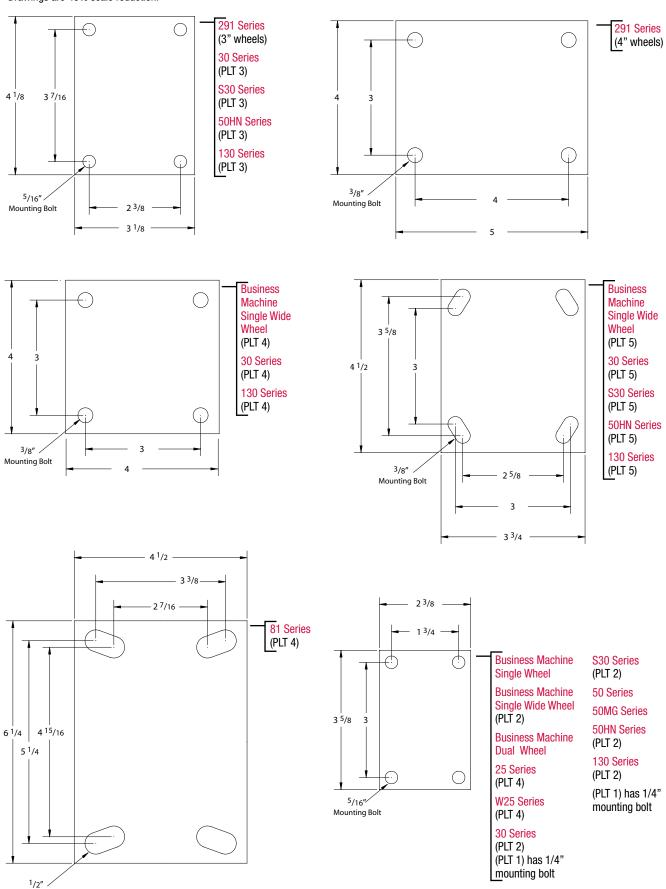




Top Plate Dimensions

Drawings are 40% scale reduction.

Mounting Bolt





Drawings are 40% scale reduction.

