
Our strength: more ideas...

Lifting and transport equipment



JUNG 2012/13



We always offer the perfect solution for your transport problem!

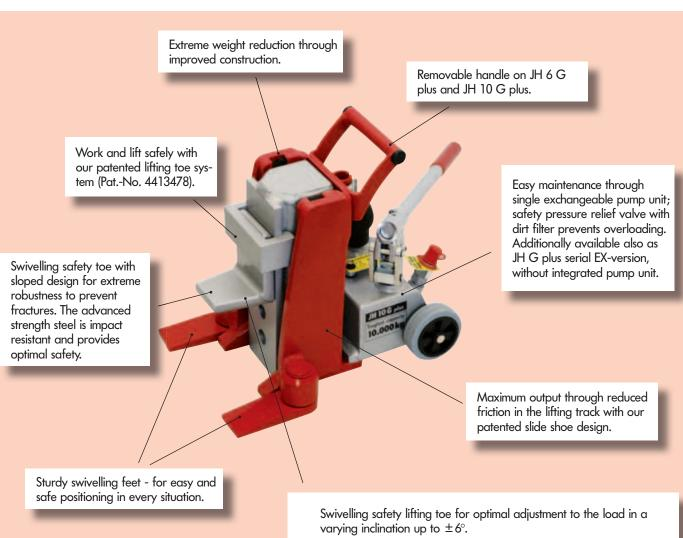
List of content

Hydraulic jacks up to 30 metric tons – Series JH-G plus	4-7
Hydraulic jack sets up to 20 metric tons – Series JHS	8-9
Hydraulic jacks up to 50 metric tons – Series JH-P	10
Electric hydraulic pumps JPE	11
Hydraulic handpump JP and air hydraulic pump JPL	12
Accessories and hydraulic hoses JS	13
Trolley information and overview	14
Revolving transport trolleys for loads up to 15 metric tons – Series JKB	15-17
Transport trolleys for loads up to 24 metric tons – Series K	18-19
Transport trolleys for loads up to 28 metric tons – Series K professional	20-21
Transport trolleys for loads up to 48 metric tons – Series S	22
Self-powered trolley JLA 15/30 G – for transport weights up to 30 metric tons	23
Transport trolleys for loads up to 60 metric tons – Series G	24-25
Tandem transport trolleys for loads up to 14 metric tons – Series K	26
Tandem transport trolleys for loads up to 30 metric tons – Series G	27
Transport trolleys for loads for loads up to 160 metric tons – Series H	28-29
Twistlock / "Weld-on Cone"	30
Accessories	31
High strength durable castors for any application	32-33
Optional galvanized equipment and custom solutions	34-35
Contact address for sales and service	36

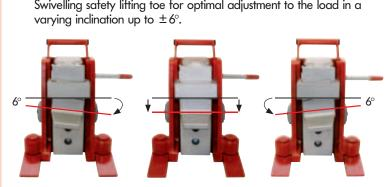
The new lightweight jack

Professional solutions for professionals



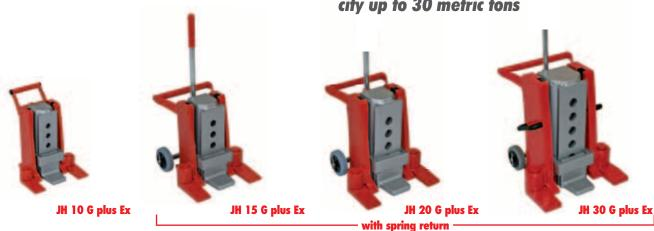


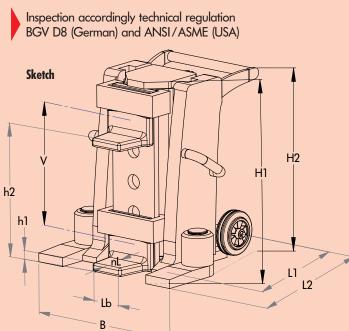
Inspection accordingly technical regulation BGV D 8 (German) and ANSI/ASME (USA)



Jack Series JH-G plus Ex


without integrated pump unit, load capacity up to 30 metric tons





Advantages in detail

- Because of spring return (see picture 1) with JH 15 G plus up to JH 30 G plus you will need no force for reset the slide assembly.
- Reduced friction through slide shoes that are mobile in their seats. Under application a larger contact surface guarantees better force distribution. The resulting advantages are less friction, more power and reduced wear of the lifting track than with conventional jacks (see pict. 2).
- Reduced maintenance costs through easy to change slide shoes and exchangeable pump unit.
- Extremely lightweight with high performance through the use of high-quality material and innovative design changes.
- Continual adjustment to the load through swivelling safety toe. Secure stableness in every situation even in lifted position (see picture 3).



Туре	Sketch		JH 10 G plus Ex	JH 15 G plus Ex	JH 20 G plus Ex	JH 30 G plus Ex
Full load capacity*		kg/lbs	10 000 / 22 000	15 000 / 33 000	20 000 / 44 000	30 000 / 66 000
Stroke		mm/in	150 / 6.0"	175 / 7.0"	190 / 7.5"	200 / 8.0"
Minimum lift toe height	h 1	mm/in	15 / 0.6"	20 / 0.8"	20 / 0.8"	20 / 0.8"
Maximum lift toe height	h 2	mm/in	180 / 7.1"	205 / 8.2"	225 / 8.9"	305 / 12.2"
Lift toe adjustment	٧	mm/in	5 x 41 / 1.6"	5 x 46 / 1.8"	5 x 51 / 2"	5 x 71 / 2.8"
Top plate height	H1	mm/in	275 / 10.8"	310 / 12.4"	340 / 13.4"	420 / 16.8"
Toe width front	Lb	mm/in	60 / 2.4"	80 / 3.2"	80 / 3.1"	80 / 3.2"
Toe depth	nL	mm/in	55 / 2.2"	66 / 2.6"	66 / 2.6"	66 / 2.6"
Length feet in front	L2	mm/in	270 / 10.8"	310 / 12.2"	310 / 12.2"	350 / 14.0"
Length feet on side	L1	mm/in	210 / 8.4"	230 / 9.1"	230 / 9.1"	270 / 10.8"
Width	В	mm/in	247 / 9.9"	300 / 12.0"	322 / 12.9"	375 / 15.0"
Height	H2	mm/in	310 / 12.4"	310 / 12.4"	340 / 13.6"	420 / 16.8"
Cylinder volume		L/in³	0,3 / 18.31"	0,5 / 30.51"	0,73 / 44.55"	1,27 / 77.5
Weight		kg/lbs	29 / 63.8	48 / 105.6	60 / 132	92 / 202.4
Order number			11 610 106-G	11 615 106-G	11 620 106-G	11 630 106-G

^{*}load on top plate

Jack Series JH-G plus

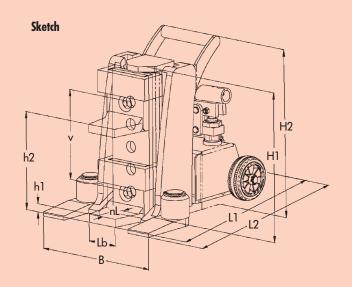
Load capacity up to 10 metric tons





JH 10 G plus ku

Inspection accordingly technical regulation BGV D8 (German) and ANSI/ASME (USA)





JH 10 G plus combined with trollies from our Series K

Туре	Sketch		JH 6 G plus	JH 10 G plus	JH10 G plus ku
Full load capacity*		kg/lbs	6000/13200	10 000 / 22 000	10 000 / 22 000
Stroke		mm/in	140/5.5"	150/5.9"	108/4.3"
Minimum lift toe height	h1	mm/in	12/0.5"	15/0.6"	15/0.6"
Maximum lift toe height	h2	mm/in	157/6.2"	180/7.1"	138/5.4"
Lift toe adjustment	٧	mm/in	6 x 29 / 1.1"	5 x 41 / 1.6"	4 x 41 / 1.6"
Top plate height	H1	mm/in	245/9.6"	275 / 10.8"	235/9.3"
Toe width front	Lb	mm/in	50/2.0"	60/2,4"	60/2,4"
Toe depth	nL	mm/in	50/2.0"	55 / 2.2"	55/2.2"
Length feet in front	L2	mm/in	326 / 12.8"	346 / 13.6"	346 / 13.6"
Length feet on side	L1	mm/in	311 / 12.2"	330/13"	330/13"
Width	В	mm/in	233/9.2"	247 / 9.7"	247 / 9.7"
Height	H2	mm/in	280/11"	310 / 12.2"	235/9.3"
Cylinder volume		L/in³	0,18/11.5"	0,3/19.6"	0,21 / 12.82"
Weight		kg/lbs	23 / 50.7	29/63.9	26/57.3
Order number			01 060 102-G	01 100 102-G	01 100 103-G ku

^{*}load on top plate

Jack Series JH-G plus

Load capacity up to 20 metric tons





Inspection accordingly technical regulation BGV D8 (German) and ANSI/ASME (USA)



Advantages in detail

CE

- Reduced friction through slide shoes that are mobile in their seats. Under application a larger contact surface guarantees better force distribution. The resulting advantages are less friction, more power and reduced wear of the lifting track than with conventional jacks (see picture 1).
- Reduced maintenance costs through easy to change slide shoes and exchangeable pump unit.
- Extremely lightweight with high performance through the use of high-quality material and innovative design changes.
- Continual adjustment to the load through swivelling safety toe. Secure stableness in every situation even in lifted position (see picture 2).
- JH 15 / JH 20 G plus serial outfitted with fast stroke. Also available with spring return.

Туре	Sketch		JH 15 G plus	JH 20 G plus
Full load capacity*		kg/lbs	15 000 / 33 000	20 000 / 44 000
Stroke		mm/in	175/6.9"	190/7.5"
Minimum lift toe height	h1	mm/in	20/0.8"	20/0.8"
Maximum lift toe height	h2	mm/in	205/8.1"	225/8.9"
Lift toe adjustment	٧	mm/in	5 x 46 / 1.8"	5 x 51 / 2"
Top plate height	H1	mm/in	310 / 12.2"	340 / 13.4"
Toe width front	Lb	mm/in	70/2.8"	80/3.1"
Toe depth	nL	mm/in	66/2.6"	66/2.6"
Length feet in front	L2	mm/in	415 / 16.3"	425 / 16.7"
Length feet on side	L1	mm/in	401 / 15.8"	405 / 15.9"
Width	В	mm/in	300 / 11.8"	322 / 12.7"
Height	H2	mm/in	310/12.2"	340 / 13.4"
Cylinder volume		L/in³	0,5 / 30.2"	0,73 / 44.6"
Weight		kg/lbs	48 / 105.8	60 / 132.3
Order number			01 150 102-G	01 200 102-G

^{*}load on top plate

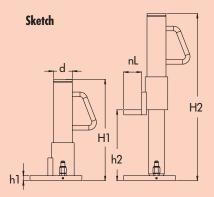
Hydraulic jacks – JHS

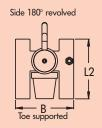


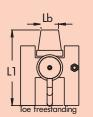




Inspection accordingly technical regulation BGV D8 (German) and ANSI/ASME (USA)







Please refer to page 12 for hand pumps, to page 13 for hydraulic hoses, for electrical pumps to page 11

Advantages in detail

CE

- 180° revolving slide for use with or without lifting feet.
- High capacity at low weight.
- Separated pump unit, flexible use even in confined spaces, also in horizontal position.

Hydraulic jacks with pump and hoses in one set

Set type	JSET 5/2	JSET 10/2
Jack	1 x JHS 5	2 x JHS 5
Hose	1 x JS 2	2 x JS 2
Pump	JP 26	JP 26
Order number	20 405 200-S	20 410 200-S
Set type	JSET 10/3	JSET 20/3
Jack	1 x JHS 10	2 x JHS 10
Hose	1 x JS 3	2 x JS 3
Pump	JP 26	JP 26
Order number	20 410 301-S	20 420 301-S

Single hydraulic jacks JHS

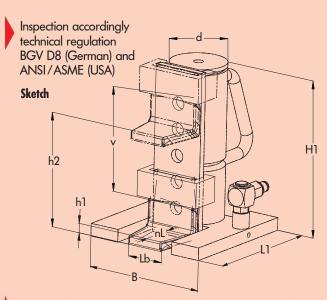
Туре	Sketch		JHS 5*	JHS 10*
Full load capacity		kg/lbs	5000/11000	10 000 / 22 000
Minimum lift toe height	h1	mm/in	15/0.5"	20/0.8"
Maximum lift toe hight	h 2	mm/in	240/9.5"	240 / 9.5"
Top plate height	H1	mm/in	350/13.8"	370 / 14.6"
Maximum top plate height	H2	mm/in	590/23.2"	610/24"
Toe width front	Lb	mm/in	45/1.8"	60/2.4"
Useable toe depth	nL	mm/in	40/1.6"	55/2.2"
Diameter top plate	d	mm/in	60/2.4"	80/3.1"
Length toe supported	L2	mm/in	170 / 6.7"	205 / 8.1"
Length toe exposed	LI	mm/in	220 / 8.7"	260 / 10.2"
Width	В	mm/in	145/5.7"	200 / 7.9"
Cylinder volumen		L/in³	0,3/18.3"	0,47 / 28.67"
Weight		kg/lbs	10/22	19/42
Order number			01 020 050-0	01 020 101-0

^{*}load on top plate

Hydraulic jacks - JHS

Load capacity up to 20 metric tons





Please refer to page 12 for hand pumps, to page 13 for hydraulic hoses, for electrical pumps to page 11

Advantages in detail

CE

- 180° revolving slide for use with or without lifting feet.
- High capacity at low weight.
- Separated pump unit, flexible use even in confined spaces, also in horizontal position.
- Swivelling lifting toe assures optimal adjustment to the load, along with safe and stable support even in raised position (see picture 2 page 7).
- Rotation angle closure makes possible a more flexible work.

Hydraulic jacks with pump and hoses in one set

Set type	JSET 10/3 ku	JSET 20/3 ku
Jack	1x JHS 10 ku	2x JHS 10 ku
Hose	1 x JS 3	2x JS3
Pump	JP 26	JP 26
Order number	20 410 305-S	20 420 305-S

Single hydraulic jacks JHS

Туре	Sketch		JHS 10 ku*
Full load capacity*		kg/lbs	10 000 / 22 000
Minimum lift toe height	h1	mm/in	20/0.8"
Maximum lift toe hight	h 2	mm/in	288 / 11.3"
Lift toe adjustment	٧	mm/in	5 x 41 / 1.6"
Top plate height	H1	mm/in	265/10.4"
Maximum top plate height	H2	mm/in	373/14.7"
Toe width front	Lb	mm/in	60/2.4"
Useable toe depth	nL	mm/in	55/2.2"
Diameter top plate	d	mm/in	95/3.7"
Length toe supported	L2	mm/in	205/8.1"
Length toe exposed	LI	mm/in	260 / 10.2"
Width	В	mm/in	200/7.9"
Cylinder volumen		L/in³	0,21 / 12.82"
Weight		kg/lbs	19/42
Order number			01 020 105-0

^{*}load on top plate

Jack Series JH-P

Load capacity up to 50 metric tons







JSET 13/2 JSET 30/2

JSET 50/3

Please refer to page 12 for hand pumps, to page 13 for hydraulic hoses, for electrical pumps to page 11

Set type	JSET 13/2	JSET 30/2	JSET 50/3
Jack	1 x JH 13 P	1 x JH 30 P	1 x JH 50 P
Hose	1 x JS 2	2 x JS 2	2 x JS 3
Pump	1 x JP 26	1 x JPE 30 NVR	1 x JPE 55 NVR
Push back / transport	-	1 x JRS 1	1 x JRS 1
Order number	20 413 200-P	20 430 200-P	20 450 300-P

Advantages in detail

((

- High capacity at low weight.
- Swivelling feet for perfect positioning.
- Even balancing of load and ideal weight distribution through integrated twin cylinder system.
- Convenient push back / transport cart will transport and retract jack effortlessly JRS 1 (included in JSET 30/50).
- Lock the feet for perfect positioning (Primus 30 and Primus 50)
- Flexible and safe operation by separate lift and pump unit.
- Complete sets available. Unpack and start work immediately.



Push back / transport cart standing

Push back / transport cart transporting



JRS 1

01 001 030-T



Туре	Sketch		JH 13 P**	JH 30 P**	JH 50 P**
Full load capacity*		kg/lbs	13 000 / 28 000	30 000 / 66 000	50 000 / 110 000
Stroke		mm/in	160/6.2"	200/7.8"	250/9.8"
Minimum lift height (deep toe)	h 1	mm/in	18/0.7"	25 / 1.0"	35/1.4"
Minimum lift height (high toe)	h2	mm/in	135/5.3"	185/7.3"	275 / 10.8"
Top plate height	H1	mm/in	303 / 11.9"	455 / 17.8"	542/21.2"
Maximum top plate height	H2	mm/in	463 / 18.2"	655/25.8"	792/31.6"
Toe width front	Lb	mm/in	60/2.4"	105/4.1"	100/3.9"
Useable toe depth	nL	mm/in	50/2.0"	70/2.8"	85/3.3"
Length toe supported	L2	mm/in	170/6.7"	255/10.0"	350 / 13.8"
Width	В	mm/in	210/8.3"	305 / 11.9"	380 / 14.9"
Cylinder volume		L/ in³	0,4/24.41"	1,13/68.96"	2,51 / 153.29"
Weight		kg/lbs	15/33	51/112.4	105/231.5
Order number			01 020 130-P	01 020 300-P	01 020 500-Р

^{*}On top plate **Eur. patent-no. 1325882

Electrical hydraulic pumps JPA and JPE

Powerful and quick



JPE 30 NVR



JPE 30/4 NVR



JPE 55 NVR



Electric pump JPE 30-NVR with 2 jacks in operation

See pages 4-10 for suitable jacks

Advantages in detail



- Quick connectors with drip free rapid closure valves.
- One oil circuit capable of supplying two hydraulic jacks.
- Easy handling.
- Maximum safety during operation through cable remote control
- Sturdy two stage electric pumps available in different versions.
- Easily controllable: JPE 30-NVR now with precision lowering regulator.
- Includes transport cart for easy and safe transport.

Recommendation: When lifting one side of a load with 2 jacks use external manual pump type JP16/26 (see page 9), electrical pump type JPE 30 NVR or battery pump JPA 5.

JPE 30 NVR

Standard version

Equipped with 2 hydraulic connection nipples, 1 manometer, precision lowering control.

JPE 30/4 NVR

Extended version

Equipped with connection block JNB 2-E, with lowering speed control valve and 4 x JNB 1-E. Other versions available on request.

JPE 55 NVR

Standard version

Equipped with 2 hydraulic connection nipples, 1 manometer, precision lowering control and 1 extra hydraulic connection for push back transport cart.

Electrical pumps without hoses

Туре		JPE 30 NVR	JPE 30/4 NVR	JPE 55 NVR
Oil volume	L	7.6 / 4.8	7.6 / 4.8	9.5 / 8.4
Working pressure	bar	520	520	520
Connections	pcs	2	4	2
Flow rate high pressure	h/min	3.9 -7 bar	3.9 -7 bar	7.1 - 50 bar
Flow rate high pressure	h/min	0.33 - 520 bar	0.33 - 520 bar	0.95 - 520 bar
Motor facts		230 V, 50 Hz	230 V, 50 Hz	230 V, 50 Hz
Dimensions LxWxH	mm/in	530 x300 x 560 / 20.8 x 11.8x 22"	530 x300 x 610 / 20.8 x 11.8 x 23.8"	530 x300 x 560 / 20.8 x 11.8x 22"
Length of hoses	mm/in	variable	variable	variable
Weight with oil and cart	kg/lbs	40 / 88	450 / 99	40 / 88
Usable jacks		any hydraulic jacks	any hydraulic jacks	any hydraulic jacks
Order number		03 300 200-EU	03 300 004-EU	03 550 200-Е



Hand pumps JP and air hydraulic pump JPL

Light and powerful



Arbour-mounted pressure gauge available on page 13

Recommended for use with two hydraulic jacks



Application with "Primus" and JP 26.

Hydraulic hand pumps without hoses

Туре		JP 26
Oil volume complete / usable	L	2.1 / 2.0
Working pressure	bar / psi	520 / 7540 psi
Flow rate per stroke	L	0,0132 (0-14 bar) / 0,0023 (14-520 bar)
Connections	pcs	2
Dimensions LxWxH	mm / in	770 x 170** x 169 / 30.3 x 6.7 x 6.7"
Length of hoses	mm / in	variable*
Weight with oil an cart	kg / lbs	13.0 / 28.6
Order number		02 260 000-P

^{*}available up to 15 000 mm ***Wide foot plate

Advantages in detail

- Sturdy construction, yet lightweight and easy to handle.
- Pressure limiting valve provides safety against overloading.
- Optimally compatible with our hydraulic jacks.
- Pumps are equipped with integrated quick-lift for faster working.
- JPL 15 with adjustable working pressure.

Uses and applications for hand pumps / air hydraulic pumps

Jacks	JP 26	JPL 15
JH 5 G plus	2x	2x
JH 10 G plus / JH 10 G plus ku	2x	2x
JH 15 G plus	2x	2x
JH 20 G plus	2x	2x
JH 30 G plus Ex	lx	lx
JHS 5	2x	2x
JHS 10	2x	lx
JHS 10 ku	2x	2x
JH 13 P	2x	2x
JH 30 P	-	lx
JH 50 P	-	-

Air hydraulic pumps

Туре		JPL 15
Oil volume	L	1,5 / 1,5
Working pressure	bar	0-700
Flow rate without load	L/min	1,07
Flow rate with load	L/min	0,18
Air connection	bar	7-14
Dimensions LxWxH	mm/in	380 x 136 x 185 / 15 x 5.4 x 7.3"
Connections	pcs.	2
Weight with oil	kg/lbs	8,2 / 18.1
Order number		02 150 000-PL

Accessories

For jacks



01 Pressure gauge



02 Handle JH 10 G plus ku



03
Arbor-mounted pressure gauge



04
Hollow piston with spring return

01 Pressure Gauge

for pumps on page 12

Туре	Gauge
Ø	63 mm /2.5" in
Order number	94 040 024-E

02 Handle for JH 10 G plus ku

for screw attachment. For jack on page 6

Туре	JH 10 G plus ku	
H x W x L mm / in	110 x 125 x 55 / 4.3 x 4.9 x 2.2"	
Order number	91 106 260-B	

03 Arbor-mounted pressure gauge

for jacks on page 6-7


Туре	Gauge
Ø	63 mm /2.5" in
Order number	94 001 024-B

04 Assembly of hollow piston with spring return

Re-fitting of hydraulic jacks type JH 15 /20 G plus and JH 15/20 G plus EX-version is possible

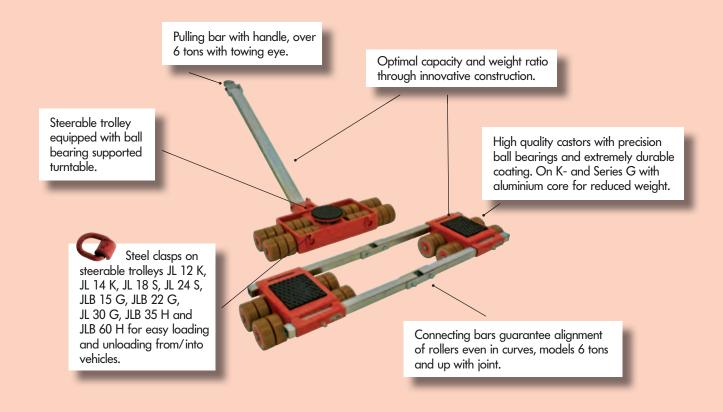
Туре	JH 15 G plus	JH 20 G plus
Order number	91 156 454-B	91 206 454-B

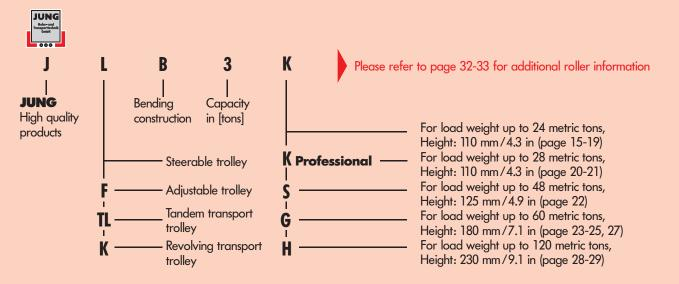
Hydraulic hoses for our hydraulic and electrical hydraulic pumps



Hose type		JS 2	JS 3	JS 4	JS 6	JS 15
Drip free couplings	no.	2	2	2	2	2
Length	L=mm/in	2 000 / 78.7"	3 000 / 118.1"	4 000 / 157.5"	6 000 / 236.2"	variable*
Order number		15 200 002-0	15 300 002-0	15 400 002-0	15 600 002-0	1500-002**







Revolving Transport Trolley JKB

For loads up to 6 metric tons





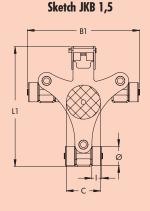


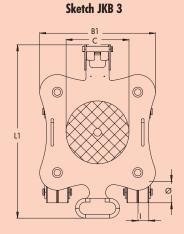


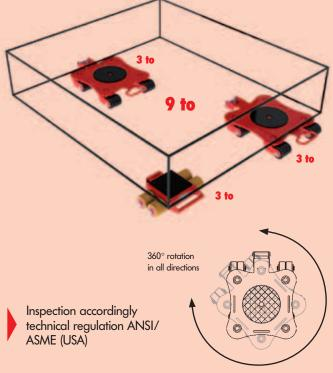




Please refer to page 32-33 for additional roller information







Load weight up to			1,5 metric to	3 metric to	3 metric to	6 metric to
Туре	Sketch		JKB 1,5 K	JKB 1,5 Set	JKB 3 K	JKB 3 Set
composed of			1 x JKB 1,5 K	2 x JKB 1,5 K	1 x JKB 3 K	2 x JKB 3 K
Load capacity		kg / lbs	1500/3300	3000/6600	3000/6600	6 000 / 13 200
Number of castors		pcs	6	2 x 6	8	2 x 8
Castor dimensions	ØxI	mm / in	85 x 43 / 3.4 x 1.7"	85 x 43 / 3.4 x 1.7"	85 x 43 / 3.3 x 1.7"	85 x 43 / 3.3 x 1.7"
Fitting height		mm / in	110 / 4.4"	110 / 4.4"	110 / 4.3"	110 / 4.3"
Supporting surface of turntable	ØC	mm / in	250 / 10"	250 / 10"	250 / 9.8"	250 / 9.8"
Cassette dimensions	L1xB1	mm / in	575 x 460 / 23 x 18.4"	575 x 460 / 23 x 18.4"	575 x 460 / 22.6 x 18.1"	575 x 460 / 22.6 x 18.1"
Weight JUWAmid		kg / lbs	20 / 4.4	40 / 88	30 / 66	60 / 132
Order-no. with JUWAmid			14 015 085-P	14 015 085-D	14 030 085-P	14 030 085-D

Revolving transport trolley JKB

For loads up to 12 metric tons



JKB 4



JKB 6

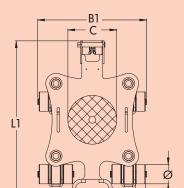




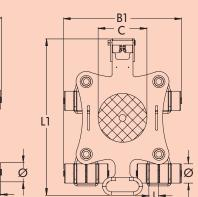
Please refer to page 32-33 for additional roller information



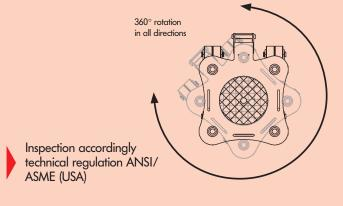
JKB in action



Sketch JKB 4



Sketch JKB 6



Load weight up to			4 metric to	8 metric to	6 metric to	12 metric to
Туре	Sketch		JKB 4 K	JKB 4 Set	JKB 6 K	JKB 6 Set
composed of			1 x JKB 4 K	2 x JKB 4 K	1 x JKB 6 K	2 x JKB 6 K
Load capacity		kg/lbs	4 000 /8 800	8 000 / 17 600	6000/13200	12 000 / 26 400
Number of castors		pcs	12	2 x 12	16	2 x 16
Castor dimensions	ØxI	mm/in	85 x 43 /3.3 x 1.7"			
Fitting height		mm/in	110 /4.3"	110 /4.3"	110 /4.3"	110 /4.3"
Supporting surface of turntable	ØC	mm/in	250 /9.8"	250 /9.8"	250 /9.8"	250 / 9.8"
Cassette dimensions	L1xB1	mm/in	690 x 475 /27.2 x 18.7"	690 x 475 /27.2 x 18.7"	690 x 525 /27.2 x 20.7"	690 x 525 /27.2 x 20.7"
Weight JUWAmid		kg/lbs	43 /95	86 / 189	44 /97	88 / 194
Order number with JUWAmid			14 041 085-P	14 041 085-D	14 061 085-P	14 061 085-D

Revolving transport trolley JKB

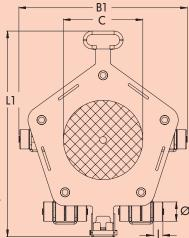
For loads up to 15 metric tons



JKB 7,5



Sketch JKB 7,5



Inspection accordingly technical regulation ANSI/ASME (USA)

Advantages in detail

- Optional connecting bars can be fixed without tools by clamping down on handle.
- High load capacity at low weight.
- Bearing supported swivelling rollers allow 360° maneuverability.
- Same height trolleys provide interchangeability. Mix and match revolving trolleys with Series K transport trolleys.
- All products in a set also available with accessories listed on page 31.
- Unrivalled: The double roller system reduces rolling and turning resistance to a minimum.
- Using the slits in the platform the trolleys JKB 3-7,5 can be affixed to the load with standard tiedown belts.
- In addition, all the trolleys are outfitted with a platform center hole to allow attachement to the load.
- For choosing the adequate revolving trolley we recommend a load of two-third of the maximum capacity. This will be the most advantageous compromise between load, ergonomic and handling of the equipment.
- Please see page 31 for compatible connecting bars and pulling handles

Load weight up to			7,5 metric to	15 metric to
Туре	Sketch		JKB 7,5 K	JKB 7,5 Set
composed of			1 x JKB 7,5 K	2 x JKB 7,5 K
Load capacity		kg / lbs	7 500 / 16 500	15 000 / 3 3000
Number of Castors		pcs	20	2 x 20
Castor dimensions	Øxl	mm / in	85 x 43 / 3.3 x 1.7"	85 x 43 / 3.3 x 1.7"
Fitting height		mm / in	110 / 4.3"	110 / 4.3"
Supporting Surface of turnable	ØC	mm / in	250 / 9.8"	250 / 9.8"
Cassette dimensions	L1 x B1	mm / in	910 x 660 / 35.8 x 26.0"	910 x 660 / 35.8 x 26.0"
Weight with JUWAmid		kg / lbs	63,5 / 140	127 / 280
Order number with JUWAmid			14 075 085-P	14 075 085-D

Transport trolleys Series K

For loads up to 24 metric tons





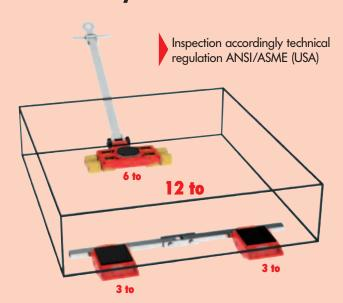
Available with: JUWAthan® plus coated aluminium castor for any floors Order no. 95 050 057-V Available with: JUWAmid coated aluminium castor for dean floors Order no. 95 050 057-V Order no. 95 050 043-S

Please refer to page 32-33 for additional roller information



Castors with ball bearings guarantee easy movement

Example for load distribution on 12 tons trolley combination:

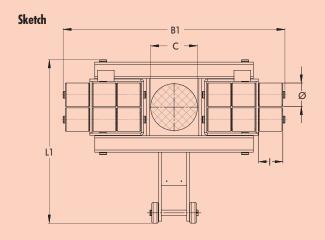


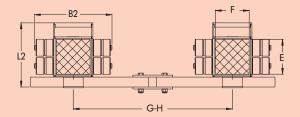
Load weight up to			6 met	tric tons	12 me	etric tons
Туре	Sketch		JLB 3 K	JFB 3 K	JLB 6 K	JFB 6 K
Load capacity		kg/lbs	3000/6600	3000/6600	6000 / 13200	6000 / 13200
Number of castors		pcs	4	4	8	8
Castors dimensions	ØxI	mm/in	85 x 85 / 3.3 x 3.3"	85 x 85 / 3.3 x 3.3"	85 x 85 / 3.3 x 3.3"	85 x 85 / 3.3 x 3.3"
Fitting height		mm/in	110 / 4.3"	110 / 4.3"	110 / 4.3"	110 / 4.3"
Supporting surface per cassette	ExF	mm/in		120 x 80 / 4.7 x 3.1"		175 x 170 / 6.9 x 6.7"
Cassette dimensions	L2xB2	mm/in		190 x 125 / 7.5 x 4.9"		325 x 200 / 12.8 x 7.9"
Connecting rod with joint	Length	mm/in		1 000**/ 39.4"		1 230 / 48.4"
Cassettes adjustable from - to	G-H	mm/in		125 - 880 / 4.9 - 34.6"		400 - 1 030 / 15.7 - 40.6"
Supporting surface of turnable	ØC	mm/in	150 / 5.9"		150 / 5.9"	
Dimensions	L1xB1	mm/in	225 x 280 / 8.9 x 11"		445x590 / 17.5x23.2"	
Handlebar with pulling eye	Length	mm/in	990*/39"		1 120 / 44.1"	
Weight JUWAthan <i>plus</i>		kg/lbs	12 / 26	11 / 24	33 / 72	25 / 55
Order number with JUWAthan plus			07 031 085-V	08 031 085-V	07 061 085-V	08 061 085-V

^{*}JLB 3 K steering bar without pulling eye — **JFB 3 K without joint

Transport trolleys Series K







Advantages in detail

- Galvanized axles and safety clip rings for improved protection against corrosion.
- Outfitted with highest quality rollers as standard.
- Reduced weight through advanced construction of load cassettes
- All transport trolleys are ready for use: The steerable transport trolley is fitted with a ball bearing supported turntable and a handlebar (as shown in picture). The adjustable-width transport trolley consists of two transport units and connecting rod.
- The Series K handle bars are now also available with a removable handle. (See on page 31).



Inspection accordingly technical regulation ANSI/ASME (USA)

Load weight up to			18 me	tric tons	24 met	ric tons
Туре	Sketch		JL 9 K	JFB 9 K	JL 12 K	JFB 12 K
Load capacity		kg/lbs	9000 / 19800	9000 / 19800	12 000 / 26 400	12 000 / 26 400
Number of castors		pcs	12	12	16	16
Castors dimensions	ØxI	mm/in	85 x 85 / 3.3 x 3.3"	85 x 85 / 3.3 x 3.3"	85 x 85 / 3.3 x 3.3"	85 x 85 / 3.3 x 3.3"
Fitting height		mm/in	110 / 4.3"	110 / 4.3"	110 / 4.3"	110 / 4.3"
Supporting surface per cassette	ExF	mm/in		175 x 170 / 6.9 x 6.7		175 x 170 / 6.9 x 6.7
Cassette dimensions	L2xB2	mm/in		325 x 390 / 12.8 x 15.4		325 x 390 / 12.8 x 15.4
Connecting rod with joint	Length	mm/in		1 230 / 48.4"		1 230 / 48.4"
Cassettes adjustable from - to	G-H	mm/in		400 - 1 030 / 15.7- 40.6"		400 - 1 030 / 15.7-40.6"
Supporting surface of turnable	ØC	mm/in	170 / 6.7"		170 / 6.7"	
Dimensions	L1xB1	mm/in	580 x 820 / 22.8 x 32.3"		580 x 1000 / 22.8 x 39,3"	
Handlebar with pulling eye	Length	mm/in	1 120 / 44.1"		1 120 / 44.1"	
Weight JUWAthan <i>plus</i>		kg/lbs	54 / 119	32 / 70	64 / 141	35 / 77
Order number with JUWAthan <i>plus</i>			07 090 085-V	08 091 085-V	07 120 085-V	08 121 085-V

Transport trolleys Series K professional



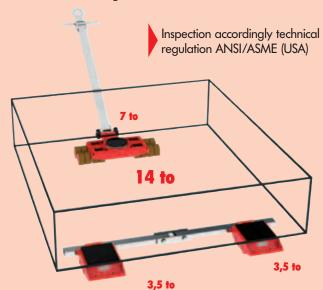




Available with: Professional castor JUWAthan®plus coated aluminium castor for any floors Order number 95 050 089-D

Please refer to page 32-33 for additional roller information.

Example for load distribution on 14 tons trolley combination:





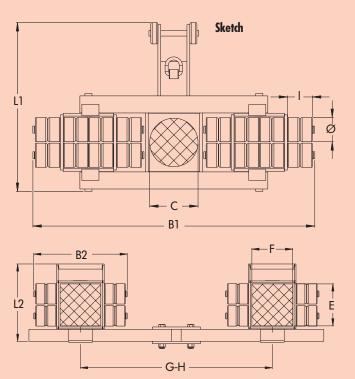
Castors with ball bearings guarantee easy motion

Load weight up to			14 me	etric tons	20 metric tons		
Туре	Sketch		JLB 7 K	JFB 7 K	JL 10 K	JFB 10 K	
Load capacity		kg/lbs	7 000 / 15 400	7000 / 15 400	10 000 / 22 000	10 000 / 22 000	
Number of castors		pcs	8	8	12	12	
Castors dimensions	ØxI	mm/in	85 x 85 / 3.3 x 3.3"	85 x 85 / 3.3 x 3.3"	85 x 85 / 3.3 x 3.3"	85 x 85 / 3.3 x 3.3"	
Fitting height		mm/in	110 / 4.3"	110 / 4.3"	110 / 4.3"	110 / 4.3"	
Supporting surface per cassette	ExF	mm/in		175 x 170 / 6.9 x 6.7"		175 x 170 / 6.9 x 6.7	
Cassette dimensions	L2xB2	mm/in		325 x 200 / 12.8 x 7.9"		325 x 390 / 12.8 x 15.4	
Connecting rod with joint	Length	mm/in		1 230 / 48.4"		1 230 / 48.4"	
Cassettes adjustable from - to	G-H	mm/in		400 - 1 030 / 15.7-40.6"		400 - 1 030 / 15.7- 40.6"	
Supporting surface of turnable	ØC	mm/in	150 / 5.9"		170 / 6.7"		
Dimensions	L1xB1	mm/in	445x590 / 17.5x23.2"		580 x 820 / 22.8 x 32.3"		
Handlebar with pulling eye	Length	mm/in	1 120 / 44.1"		1 120 / 44.1"		
Weight professional		kg/lbs	36 / 79	27 / 59	56 / 123	35 / 77	
Order-no. with professional			07 07 1 085-D	08 071 085-D	07 100 085-D	08 101 085-D	



Transport trolleys Series K professional

For load weights up to 28 metric tons



Advantages in detail

- Galvanized axles and safety clip rings for improved protection against corrosion.
- The double roller design results in dramatically easier steering due to reduced friction forces in curves. The much lower friction resistance also causes the rollers on the rear axis to follow in a truer course.
- Higher capacity at same dimension as Series K trolleys.
- All transport trolleys are ready for use: Steerable transport trolley includes ball bearing supported turntable and a handlebar, the adjustable-width transport trolley consists of two load cassettes and connecting rod.
- The Series K handle bars are now also available with a removable handle. (See on page 31).

Removable handle






Inspection accordingly technical regulation ANSI/ASME (USA)

Load weight up to 28 metric tons

Туре	Sketch		JL 14 K	JFB 14 K
Load capacity		kg/lbs	14000/30800	14 000 / 30 800
Number of castors		pcs	16	16
Castor dimensions	ØxI	mm/in	85 x 85 / 3.3 x 3.3"	85 x 85 / 3.3 x 3.3"
Fitting height		mm/in	110 / 4.3"	110 / 4.3"
Supporting surface per cassette	ExF	mm/in		175 x 170 / 6.9 x 6.7
Cassette dimensions	L2xB2	mm/in		325 x 390 / 12.8 x 15.4
Connecting rod with joint	Length	mm/in		1 230 / 48.4"
Cassettes adjustable from - to	G-H	mm/in		400 - 1 030 / 15.7-40.6"
Suporting surface of turntable	ØC	mm/in	170 / 6.7"	
Dimensions	L1xB1	mm/in	580 x 100 / 22.8 x 39,3"	
Handlebar with pulling eye	Length	mm/in	1120 / 44.1"	
Weight professional		kg/lbs	68 / 150	39/86
Order-no. with professional			07 140 085-D	08 141 085-D

Transport trolleys Series S

For load weights up to 48 metric tons



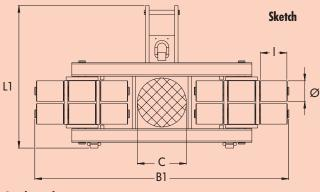


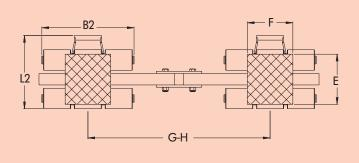




Advantages in detail

- Pivoting roller cassettes within the frame assure even pressure distribution across all rollers and across the floor. No need for complex and expensive hydraulic compensation system.
- Low height at only 125 mm/4.9" with high capacity.
- Please refer to page 32-33 for additional roller information





Load weight up to 36 metric				ric tons	48 me	tric tons
Туре	Sketch		JL 18 S	JF 18 S	JL 24 S	JFB 24 S
Load capacity		kg/lbs	18 000 / 39 600	18 000 / 39 600	24 000 / 52 800	24 000 / 52 800
Number of castors		pcs	12	12	16	16
Castor dimensions	Øxl	mm/in	90 x 120 / 3.5 x 4.7"	90 x 120 / 3.5 x 4.7"	90 x 120 / 3.5 x 4.7"	90 x 120 / 3.5 x 4.7"
Fitting height		mm/in	125 / 4.9"	125 A.9"	125 / 4.9"	125 / 4.9"
Supporting surface per cassette	ExF	mm/in		220 x 200 / 8.6 x 7.8"		200 x 220 / 7.9 x 8.7"
Cassette dimensions	L2xB2	mm/in		260 x 410 / 10.2 x 16.1"		370 x 565 / 14.6 x 22.2"
Connecting rod with joint	Length	mm/in		1 230 / 48.4"		2 x 1 540 / 60.6"
Cassettes adjustable from - to	G-H	mm/in		420 - 1100 / 16.5 - 43.3"		700 - 1300 / 27.6 - 51.2"
Supporting surface of turntable	ØC	mm/in	215 / 8.5"		215 / 8.5"	
Dimensions	L1xB1	mm/in	600 x 1 120 / 23.6 x 44.1"		610 x 1 500 / 24 x 59"	
Handlebar with pulling eye		mm/in	1 230 / 48.4"		1 590 / 62.6"	
Weight JUWAthan Steel		kg - Ibs	110 / 118 - 242 / 260	62 / 70 - 136 / 154	205 / 224 - 452 / 494	100 / 111 - 221 / 245
Order-no. with JUWAthan coated castors			05 180 090-V	06 180 090-V	05 240 090-V	06 241 090-V
Order-no. with steel castors			05 180 090-S	06 180 090-S	05 240 090-S	06 241 090-S

JIA 15/30 G

Self-powered trolley

Load capacity 15 metric tons, Pulling capacity 30 metric tons







JLA Set 3

JLA Set 1

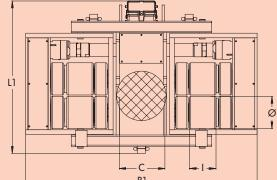
JLA Set 2

Advantages in detail

CE

- Easy set-up. Connect pneumatic hose and go.
- No need for separate pulling vehicle.
- Similar dimensions as dollies in the same series.
- Low maintenance.
- All hoses are detachable creating compact system for easy transport.
- Capable of turning 360°.
- No need for electric power cable.
- Standard pneumatic connection with 116 psi and a volume of air with 1500 I / min is required.
- Also usable in Ex-areas and in corrosive atmosphere.
- Continuously variable through regulation of working pressure.

Sketch JLA 15/30 G



JLA Sets


Туре	JLA Set 1	JLA Set 2	JLA Set 3
JLA incl. steering unit	1x	1 x	1 x
hose length/diameter	30 m / 8 mm	30 m / 19 mm	30 m / 19 mm
	1181" / 0,31"	1181"/ 0,75"	1181" / 0,75"
Cart + oil + chain spray	1x	lx	1 x
JFB 15 G	-	-	1 x
Order number	22 150 140-VP1	22 150 140-VP2	22 150 140-VP3

Hial	her l	oadina	capacities	on	request
I IIQI	101 1	oudii iq	Capacines	011	I COUCSI.

Туре	Sketch		JLA 15/30 G
Load capacity		kg/lbs	15.000/33.000
Pulling capactiy		kg/lbs	30.000/66.000
Number of castors		pcs	4 G / 8 G 1/2
Castor dimensions	ØxI	mm/in	140 x 120/5.5 x 4.7"/140 x 59/5.5 x 2.3"
Fitting height		mm/in	180 / 7.1"
Supporting surface of turntable	ØC	mm/in	215/8.5"
Dimensions	L1 x B1	mm/in	1070 x 700 / 42.1 x 27.5"
Weight		kg/lbs	175 / 385
Air consumption		L/sec.	25
Order-no. with JUWAthan plus			22 150 140-V

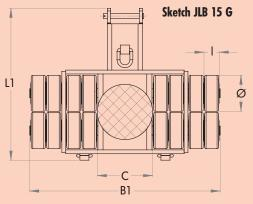
Transport trolleys Series G professional

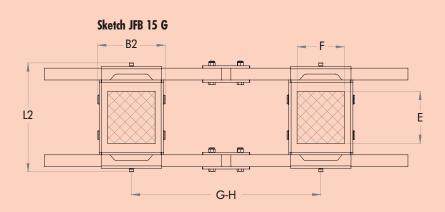






Please refer to page 32-33 for additional roller information.



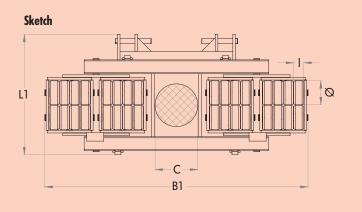


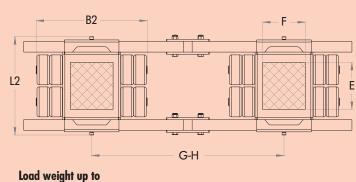
Load weight up to			30 met	ric tons	45 metric tons	
Туре	Sketch		JLB 15 G	JFB 15 G	JLB 22 G	JFB 22 G
Load capacity		kg/lbs	15 000 / 33 000	15000/33000	22 500 / 49 500	22 500 / 49 500
Number of castors		pcs	16	16	24	24
Castor dimensions	ØxI	mm/in	140 x 59 / 5.5 x 2.3"	140 x 59 / 5.5 x 2.3"	140 x 59 / 5.5 x 2.3"	140 x 59 / 5.5 x 2.3"
Fitting height		mm/in	180/7.1"	180/7.1"	180/7.1"	180 / 7.1"
Supporting surface per cassette	ExF	mm/in		220 x 200 / 8.6 x 7.8"		220 x 200 / 8.6 x 7.8"
Cassette dimensons	L2xB2	mm/in		460 x 285 / 18.0 x 11.1"		460 x 400 / 18.0 x 20.6"
Connecting rod with joint	Length	mm/in		2 x 1 540 / 60.6"		2 x 1 540 / 60.6"
Cassettes adjustable from - to	G-H	mm/in		475 - 1 300 / 18.7 - 54.3"		530 - 1 300 / 20.7 - 54.3"
Supporting surface of turnable	ØC	mm/in	215/8.5"		215/8.5"	
Dimensions	L1xB1	mm/in	565 x 741 / 22.2 x 29.1"		565 x 981 / 22.2 x 38.6"	
Handlebar with pulling eye	Length	mm/in	1 230 / 48.4"		1 450 / 57"	
Weight JUWAthan <i>plus</i>		kg/lbs	96 / 212	88/194	129/284	113/249
Order-no. with JUWAthan plus		•	09 151 140-V	10 151 140-V	09 221 140-V	10 221 140-V



Transport trolleys Series G professional

For load weights up to 60 metric tons





Sketch

Advantages in detail

- Pivoting roller cassettes within the frame assure even pressure distribution across all rollers and across the floor. No need for complex and expensive hydraulic compensation system.
- The double roller design results in dramatically easier steering due to reduced friction forces in curves. The much lower friction resistance also causes the rollers on the rear axis to follow in a truer course.
- All transport trolleys are ready for use: The steerable transport trolley is fitted with a ball bearing supported turntable and a handlebar (as shown in picture). The adjustable-width transport trolley consists of two transport units and connecting rod.

60 metric tons

JFB 30 G

126/278

10 302 140-V

JL 30 G

312/688

09301140-V

Load capacity		kg / lbs	30 000/66 100	30 000/66 100
Number of castors		pcs	32	32
Castor dimensions	Øxl	mm / in	140 x 59/5.5 x 2.3"	140 x 59 / 5.5 x 2.3"
Fitting height		mm /in	180/7.1"	180/7.1"
Supporting surface per cassette	ExF	mm / in		220 x 200 / 8.6 x 7.8"
Cassette dimensons	L2xB2	mm /in		460 x 528/18.0 x 20.6"
Connecting rod with joint	Length	mm / in		2 x 1 540/60.6"
Cassettes adjustable from - to	G-H	mm / in		530 - 1 300 / 20.7 - 54.3"
Supporting surface of turntable	ØC	mm /in	250/9.4"	
Dimensions	L1xB1	mm / in	750 x 1 550/29.5x61"	
Handlebar with pulling eye	Length	mm / in	1590/62.6"	

^{*}other lengths on request

Order-no. with JUWAthan plus

Weight JUWAthan plus

Type

Transport trolleys Series K professional

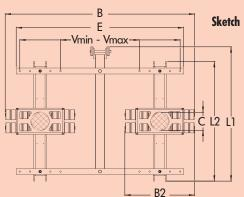
For load weights up to 12 metric tons







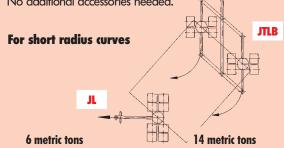
Please refer to page 32-33 for additional roller information



Load weight up to

Advantages in detail

- Galvanized axles and safety clip rings for improved protection against corrosion.
- The double roller design results in dramatically easier steering due to reduced friction forces in curves. The much lower friction resistance also causes the rollers on the rear axis to following in a truer course.
- Tandem transport trolley for loads with no leading or trailing edge centre support.
- Ready for use: 2 interconnected steerable trolleys with 2 handlebars and two tandem connecting rods.
- Multi-purpose use: Also useable as two single trolleys, each with half of the combined load capacity.
 No additional accessories needed.



roaa meidut ab to			o metric tons	→
Туре	Sketch		JTLB 6 K	JTLB 14 K
Load capacity		kg/lbs	6000 / 13200	14 000 / 30 800
Number of castors		pcs	8	16
Castor dimensions	ØxI	mm/in	85 x 85 / 3.3 x 3.3"	85 x 85 / 3.3 x 3.3"
Fitting height		mm/in	110 / 4.3"	110 / 4.3"
Cassette dimensions	L2xB2	mm/in	600 x 280 / 23.6 x 11"	1 000 x 590 / 39.4 x 23.2"
Supporting surface per cassette	ØC	mm/in	150 / 5.9"	150 / 5.9"
Connecting rod	E	mm/in	1 000 / 39.4"	1 400 / 55.1"
Adjustable from - to VminVmax.		mm/in	560 -960*/22 -37.3**	600 - 1 340* / 25.9 - 52.7**
Adjustable			5 x	5 x
Total length width	L1 x B1	mm/in	760 x 1 240 / 29.9 x 48.8"	1 070 x 1 580 / 42.1 x 62.1"
Handlebar with pulling eye	Length	mm/in	990**/39"**	1 120 / 44.1"
Weight professional		kg/lbs	37/82	104/229
Order-no. with professional			12 061 085-D	12 121 085-D

^{*}other lenghts on request **without pulling eye



Transport trolleys Series G professional

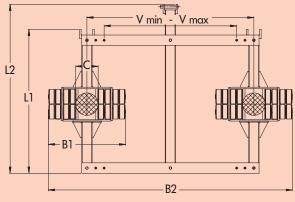
For load weights up to 30 metric tons





Please refer to page 32-33 for additional roller information


Sketch



Advantages in detail

- Large rollers warrant optimal rolling characteristics on uneven surfaces and rough pavements.
- Safely overcomes small ledges, cracks in the concrete and countersunk rail tracks.
- Multi-purpose use: Also useable as two single trolleys, each with half of the combined load capacity. No additional accessories needed.
- Custom solutions available: Ask for individual design with specific measurements and adjustable connections.

Available with twistlock via special order.




Load weight up to			15 metric tons	30 metric tons
Туре	Sketch		JTL 15 G	JTLB 30 G
Load capacity		kg/lbs	15 000 / 33 000	30 000 / 66 100
Number of castors		pcs	16	16
Castor dimensions	ØxI	mm/in	140 x 59 / 5.5 x 2.3"	140 x 59 / 5.5 x 2.3"
Fitting height		mm/in	180 / 7.1"	180 / 7.1"
Supporting surface of turntable	ØC	mm/in	170 / 6.7"	215 / 8.5"
Dimensions	L1xB1	mm/in	1 020x 440 / 40.2 x 17.3"	1 328 x 740 / 54.3 x 29.1"
Width of track an connection rod	E	mm/in	1 330 / 52.4"	1700 / 66.9"
Adjustable from-to VminVmax.		mm/in	900 - 1 230*/35.4-48.4"	1 270 - 1 600 / 50 x 63"
Adjustable			3 x	3 x
Dimensions	L2xB2	mm/in	1 260 x 1670 / 49.5 x 65.6"	1 620 x 2 340 / 63.8 x 92.1"
Handlebar with pulling eye	Length	mm/in	1 230 / 48.4"	1 230 / 48.4"
Weight JUWAthan plus		kg	168 / 370	291 / 642
Order-no. with JUWAthan plus			12 150 140-V	12 302 140-V

Trolleys Series H

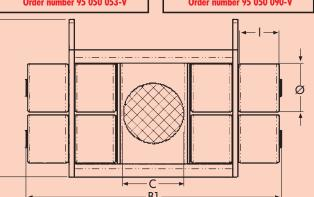
Load capacity up to 120 metric tons














Please refer to page 32-33 for additional roller information

B2

B2

G-H

Load weight up to			80 me	tric tons	120 metric tons	
Туре	Sketch		JLB 40 H	JFB 40 H	JLB 60 H	JFB 60 H
Load capacity		kg/lbs	40 000 / 88 000	40 000 / 88 000	60 000 / 132 000	60 000 / 132 000
Number of castors		pcs	8	8	8/8	8/8
Castors dimensions	ØxI	mm/in	200 x 170 / 7.9 x 6.7"	200 x 170 / 7.9 x 6.7"	200 x 170 /85 /79 x 67 /33"	200 x 170/85/79 x 67/33"
Fitting height		mm/in	230 / 9.1"	230 / 9.1"	230 / 9.1"	230 / 9.1"
Supporting surface per cassette	ExF	mm/in		395 x 260 / 15.6 x 10.2"		395 x 260 / 15.6 x 10.2
Cassette dimensions	L2xB2	mm/in		740 x 395 / 29.1 x 15.6"		740 x 580 / 29.1 x 22.8"
Connecting rod with joint	Length	mm/in		2x 1 540 / 60.6		2x 1 540 / 60.6"
Cassettes adjustable from - to	G-H	mm/in		585 -1 155 / 23 - 45.5"		700 -2 800 / 27.6 -110.2"
Supporting surface of turnable	ØC	mm/in	250 / 9.8"		250 / 9.8"	
Dimensions	L1xB1	mm/in	650 x 1 060 / 25.6 x 41.7"		650 x 1 400 / 25.6 x 55.1"	
Handlebar with pulling eye	Length	mm/in	1 590 / 62.6"		1 590 / 62.6"	
Weight JUWAthan <i>plus</i>		kg/lbs	320 / 705	289 / 637	450 / 992	410 / 904
Order-no. with JUWAthan			09 400 200-Н	10 400 200-Н	09 600 200-Н	10 600 200-H
Order-no. with JUWAthan Professional			09 400 205-Н	10 400 205-H	09 600 205-Н	10 600 205-H

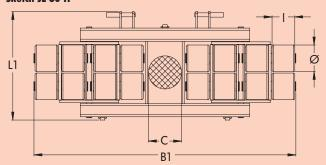


Trolleys Series H

Load capacity up to 160 metric tons



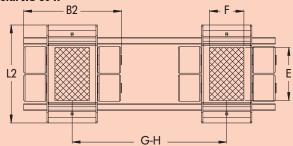
Sketch JL 80 H



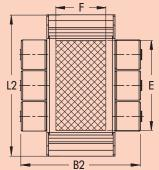
Advantages in detail

- Outfitted with highest quality rollers as standard.
- Unrivalled: Small and lightweight trolleys at super high capacity.
- Reduced weight through advanced construction of frames.
- All transport trolleys are ready for use: The steerable transport trolley is fitted with a ball bearing supported turntable and a handlebar (as shown in picture). The adjustable-width transport trolley consists of two transport units and connecting rods.

Sketch JFB 80 H







Load weight up to			160 met	tric tons	120 metric tons
Туре	Sketch		JL 80 H	JFB 80 H	JFB 120 H
Load capacity		kg/lbs	80 000 / 176 000	80 000 / 176 000	120 000 / 265 000
Number of castors		pcs	16	16	24
Castors dimensions	ØxI	mm/in	200 x 170 / 7.9 x 6.7"	200 x 170/7.9 x 6.7"	200 x 170/7.9 x 6.7"
Fitting height		mm/in	240 / 9.4"	240 / 9.4"	240 / 9.4"
Supporting surface per cassette	ExF	mm/in		400 x 260 / 15.7 x 10.2"	440 x 300 / 17.3 x 11.8"
Cassette dimensions	L2xB2	mm/in		750 x 820/29.5 x 32.2"	960 x 830/37.7 x 32.6"
Connecting rod with joint	Length	mm/in		2 x 3 000 / 118"	2 x 3 000 / 118"
Cassettes adjustable from - to	G-H	mm/in		1 630 - 3 380 / 64.1-132.9"	1630 - 3380 / 64.1-132.9"
Supporting surface of turnable	ØC	mm/in	250 / 9.8"		
Dimensions	L1xB1	mm/in	820 x 1 900 / 32.2 x 74.7"		
Handlebar with pulling eye	Length	mm/in	1 590 / 62.6"		
Weight JUWAthan <i>plus</i>		kg/lbs	723 / 1 594	565 / 1 246	815 / 1797
Order-no. with JUWAthan			09 800 200-Н	10 800 200-H	10 912 200-H
Order-no. with JUWAthan Professional			09 800 205-H	10 800 205-H	10 912 205-H

Twistlock/"Weld-on Cone"

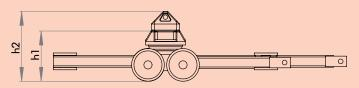
safety transport of container











Advantages in detail

- Container can be transported on a low installation level.
- "Twist lock "or "Weld-on Cone" systems easy to refit also for transport trolleys Series K.
- Suitable for all ISO-container.
- Safer transport of containers
- Containers can be moved with a low fitting height.
- Interlocking fit and force fit between the trolley and the containers (Twistlock) or just interlocking fit (Weld-on Cone System).
- Weld-on Cone easy to upgrade for the Series K and Series K Professional trollies. Compatible for all ISO-Containers.
- Weld-on Cone version includes 2 modified turntables or cassettes with container adapters, non-lockable, and extended track rods (2.26 m) for ISO containers instead of the standard ones. The tandem trollies include two steering rods with eyes.
- Lockable Twistlock version includes 2 modified turntables or cassettes with Twistlock-system and extended connecting bars (ISO length: 2.26 m; not adjustable) instead of the standard ones. The tandem trollies include 2 steering rods with eyes. For longer track rods and connecting rods please refer to accessories on page 31.

"Weld-on Cone" system

Please refer to page 18-21, 26 for technical details

Туре	JTLB 14 K	JFB 6 K	JFB 7 K	JFB 12 K	JFB 14 K	JFB 9 K	JFB 10 K
Fitting height h1	110	110	110	110	110	110	110
Fitting height h2	180	180	180	180	180	180	180
Order number	12 121 085-W	08 061 085-W	08 071 085-W	08 121 085-W	08 141 085-W	08 091 085-W	08 101 085-W

Twistlock system

Please refer to page 18-21, 26 for technical details

Туре	JTL 15	JTL 30 G	JFB 15	JFB 22	JFB 30
Fitting height h1	215	215	215	215	215
Fitting height h2	330	330	330	330	330
Order number	12 260 140-T	12 302 140-T	10 151 140-T	10 221 140-T	10 302 140-T



01. Pulling handle extension

clamps onto the standard pulling handle. For trolleys on page 18-21 and 22.

Туре	Series K	Series K	JL 18 S
Length	500 mm/19.7" in	1 000 mm /39.4"in	1 000 mm/39.4"in
Order number	92 010 060-B	92 010 061-B	92 010 062-B

02. Connecting bar extension set

for insertion between the standard connecting bars. For trolleys on page 18-21.

Туре	Series K	
Length	635 mm /25" in	
Order number	92 010 157-B	

03. Extended connecting bar

for trolleys JFB 6 K up to JFB 14 K.

Туре	Series K	
Length	per customer request	
Order number	92 010 063-B	

04. Pulling handle with towing eye

for steerable trolleys JLB 3 K on page 19 and JTLB 6 on page 26.

Туре	JLB 3 K
Length	1 120 mm /44.1" in
Order number	92 010 148-B

05. Extension tandem bar

for trolleys JTLB 6 K / JTLB 14 K on page 26.

Туре	JTLB 6 K	JTLB 14 K
Length	per customer request	per customer request
Order number	92 010 160-B	92 010 161-B

06. Pulling handle without towing eye

for revolving trolley **JKB** on page 15-17.

Туре	JKB 1	JKB 1,5 - JKB 7,5
Length	1 000 mm / 39.4" in	1 120 mm / 44.1" in
Order number	92 060 082-L	92 030 085-L

07. Connecting bar

for revolving trolley **JKB** on page 15-17.

Туре	JKB 1	JKB 1,5/JKB 3	JKB 4/JKB 6/JKB 7,5
Length	1000 mm/39.4" in	1 200 mm /47.2" in	2400 mm/94.5" in
Order number	92 060 082-V	92 030 085-V	92 040 085-V

08. Pulling handle with a removable handle

for Series K trolleys on page 18-21. Available as complete pulling handle or as retrofit kit for existing pulling handles.

Туре	Series K	Series K
	pulling handle complete	handle + bolt
Order number	92 010 122-B	92 090 300-B

09. "Weld-on Cone" System

Consisting of two modified turntables and two cassette attachments for Series K trolleys.

Туре	JLB 3/6/7	JL 9/10/12/14	JFB 6-14
Order number	92 007 070-B	92 007 140-B	92 008 140-B

10. Steering traverse

For easy moving of heavy loads by hand pallet trucks or forklifts.

Туре	JLT 3	JLT 15
Load capacity	3 to	15 to
Order number	13 203 000-V	13 215 000-V

Sturdy castors for any application

High quality coatings







Series G







Series K

Series K Professional

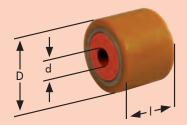
— JUWAthan® plus —

Series S

JUWAthan®

Series H

Sketch



Recommended use

	Castor type and coat			
Recommended use for	JUWAthan [®] JUWAthan [®] plus JUWAthan [®] Professional	Steel		
Plain and clean floors	✓	1		
For any floors, swarf resistant	√			
Bad floors with roughness			√	

Details

- JUWAthan[®] castor design: The coating is molded around a steel core. Two precision ball bearings are pressed into the steel core.
- JUWAthan [®] plus castor design: Based on the JUWAthan roller, the new JUWAthan-plus castor has a new and improved coating material and a more advanced construction. **NEW:** An aluminum core replaces the steel core for easier handling at the same strength. A polyurethane based lining material is bonded around the aluminum core. This construction reduces the rolling resistance and weight by nearly 30 percent.
- JUWAthan [®] Professional: The professional series roller was developed based on the JUWAthan plus roller. The side-by-side double roller system provides higher load capacity (2x2 ball bearings) and offers greatly reduced rolling resistance. Turning of the steerable trolley requires less force because the rollers can turn against one another resulting in extremely reduced friction between surface and roller. The much lower friction resistance also causes the rollers on the rear axis to follow in a truer course.

JUWAthan® plus	Sketch		Series K*	Series K Professional*	Series G*
Load capacity		kg/lbs	750 / 1650	875 / 1 925	1000/2200
Outside diameter	D	mm/in	85 / 3.3"	85 / 3.3"	140 / 5.5"
Inside diameter	d	mm/in	25 / 1"	25 / 1"	35 / 1.4"
Fitting length	I I	mm/in	85 / 3.3"	85 / 3.3"	59 / 2.3"
Weight		kg/lbs	0,85 / 1.9	0,95 / 2.1	1,50 / 3.3
Order-no.			95 050 057-V	95 050 089-D	95 050 047-V

JUWAthan ®	Sketch		Series S*	Series H*	Series H*
Load capacity		kg/lbs	1500/3300	2 100 / 4 620	5000 / 11 000
Outside diameter	D	mm/in	90 / 3.5"	200 / 7.9"	200 / 7.9"
Inside diameter	d	mm/in	35 / 1.4"	70 / 2.8"	70 / 2.8"
Fitting length	I	mm/in	120 / 4.7"	85 / 3.3"	170 / 6.7"
Weight		kg/lbs	1,75 / 3.9	8,5 / 18.7	18 / 39.7
Order-no.			95 050 025-V	95 050 090-V	95 050 053-V

^{*}We grant 5 years of warranty on operablity of our wheels except improper use or normal abrasion.

Our products are also available in galvanized steel











Series K JKB R

JUWAmid

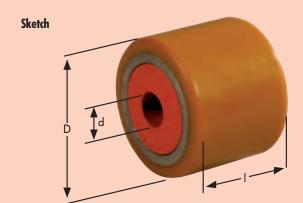
Series K

Series S

Stee

Details

- JUWAmid castor design: The coating is molded around a steel core. Two precision ball bearings are pressed into the steel core
- Steel castor design: The steel body is made of a seamless steel tube. Two ball bearings are pressed into the body.



Steel	Sketch		Series K	Series S
Load capacity		kg/lbs	750 / 1 650	1500 / 3300
Outside diameter	D	mm/in	85 / 3.3"	90 / 3.5"
Inside diameter	d	mm/in	25 / 1"	35 / 1.4"
Fitting length	1	mm/in	85 / 3.3"	120 / 4.7"
Weight		kg/lbs	2,40 / 5.3	2,85 / 6.3
Order-no.			95 050 043-S	95 050 026-S

JUWAmid	Sketch		JKB	JKB R	Series K
Load capacity		kg/lbs	375 / 825	375 / 825	750 / 1650
Outside diameter	D	mm/in	85 / 3.3"	85 / 3.3"	85 / 3.3"
Inside diameter	d	mm/in	25 / 1"	25 / 1"	25 / 1"
Fitting length	1	mm/in	43 / 1.7"	43 / 1.7"	85 / 3.3"
Weight		kg/lbs	0,3 / 0.7	0,3 / 0.7	1/2
Order-no.	'		95 050 088-P	95 050 091-P	95 050 023-P

Galvanized steel equipment and custom designs

Based on standard product line

Advantages in detail

- Capable for employment in sensitive environments having to conform to standards such as clean rooms.
- Provides collision protection against chipping and peeling of finish.
- Improved defense against corrosion.
- Prevents damage from paint dissolving chemicals like turpentine.





Examples for custom designs - jacks











Custom designs

Based on standard product line

Examples for custom designs - trolleys





Special steering rod

Revolving trolley with integrated stroke





Trolley with stroke

Tandem transport trolley 80 to





Special trolley/ towing device

Steering traverse





Special tandem trolley

There is nothing better than a satisfied customer...



Consulting, sales and service:



Made in Germany 04.12 · Printed in Germany We reserve the right to make technical modifications which serve to improve function and quality.